

2018 FIFA WORLD CUP RUSSIA™



FIFA WORLD CUP RUSSIA 2018

12



2 2018 FIFA World Cup Russia™



TABLE OF CONTENTS

Part 1: Foreword	3
Part 2: Technical Study Group	5
Part 3: Tournament observation	6
Part 4: Team profiles	15
Part 5: Performance insights	80
Part 6: FIFA awards	103
Part 7: Match information	106
Part 8: Technical Study Group support	140





Please note that to view any associated video in this report, you will be taken to FIFA's official YouTube page and internet access will therefore be required.

FOREWORD



Before getting into the details of the extraordinary work performed by the FIFA Technical Study Group, which you will have the pleasure of discovering in this revamped report, we need to thank all those who contributed to making the 2018 FIFA World Cup Russia™ "the best FIFA World Cup to date". That was the FIFA President's stated aim and there has been widespread recognition that it was achieved, even by those who once doubted that Russia might be the right place to stage the most important sporting event in the world.

Our thanks go to the Russian authorities, who did an incredible job in providing magnificent, ultramodern facilities and a safe, hospitable environment that fostered a wonderful month-long celebration of football. We are also grateful to the tens of thousands of locals who welcomed us with genuine grace and warmth, and obviously to all those who were involved in the running of the tournament, from the Local Organising Committee (LOC) to the amazing volunteers and the FIFA administration.

Finally, although it goes without saying, we owe the biggest debt of all to those who played an active part in this tournament becoming such a beacon of hope and beauty. Therefore, a massive thank you to the players, coaches and officials, to the fans from all over the world and to all those behind the scenes, all of whom conducted themselves in an exemplary manner. Even with flawless organisation and stadiums, a spectacle of such grandeur simply would not have been possible without these people. It is undoubtedly thanks to them that we enjoyed every single moment and that this fantastic World Cup will live for so long in the memory. In Russia, they made us fall in love with our game all over again - a game with unique and unrivalled appeal, which belongs to everybody and is for everybody, now and forever.

From a tactical perspective, the brand of football was very measured, but this did not have a negative impact. Indeed, the level was evenly balanced and almost every encounter was impassioned, enthralling and eagerly contested right down to the very last minute. It is clear that the great tacticians are always searching for ways to further control matches and minimise risk, but what was even more evident is that even the best-laid plans can suddenly mean nothing when the ball spins in an unexpected direction amid the unpredictability of our beautiful game. However well prepared you are, matches can take an unforeseen turn at any given moment as a result of goals and other key incidents, whether these come about due to a mistake or a stroke of genius.

We also saw that the pressing game was far less prevalent than previously, in what is a highly understandable development. At a tournament of the magnitude of the World Cup, energy levels and mental sharpness need to be conserved as far as possible and teams must focus on being consistent and having the ability to read matches better than the opposition.

We witnessed several traditional powerhouses surprisingly struggle. Germany and Spain did not appear to be fresh, Argentina were lacking a clear style of play and Brazil were unbalanced, and they all ended up paying the price despite their reputations. At the same time, we also saw a number of so-called "small" teams – the likes of Japan, Senegal and Korea Republic, to name but a few – closing the gap tactically but then falling just short of really going to the next level. Uruguay, Sweden and Mexico, three other historic names, produced some good performances but did not manage to cause a shock in the knockout stage. Then there were hosts Russia, whose fairy-tale turnaround in form had a whole nation dreaming of glory.

France were worthy winners. Under the steady stewardship of Didier Deschamps, who had a clear and precise vision of how to make the most of the players at his disposal and go all the way, they were the most settled and assured performers overall.

The biggest surprise package were Croatia, who gave millions around the world hope that one of the "small" teams could actually win the World Cup. Driven on by an exceptional Luka Modrić, the Croatian side never lost their composure or focus, demonstrating remarkable maturity, character and spirit. Meanwhile, Belgium were great entertainers and England finally began to deliver on their potential.

The World Cup served up many other enjoyable and unique stories, but this report focuses on the numbers and the in-depth analysis of the FIFA Technical Study Group. It is an outstanding testimony to everything that took place on and off the pitch during Russia 2018, an unforgettable World Cup that will also go down as a milestone for refereeing. The revolution that is the VAR system fills us with pride and over time we will see even more clearly how beneficial it is for the entire world of football. Just as importantly, this progress has been achieved without affecting the game, because the essence and traditions of football must always be preserved in all their glory.

Yours in football,

Zvonimir Boban

TECHNICAL STUDY GROUP

The FIFA Coaching & Player Development Department was responsible for the activities of the Technical Study Group, which comprised the following members:

Marco van Basten (FIFA Chief Technical Development Officer), Carlos Alberto Parreira (Brazil) – Head of the TSG, Emmanuel Amunike (Nigeria), Bora Milutinović (Serbia), Andy Roxburgh (Scotland), Branimir Ujević (FIFA TSG Project Leader) and Pascal Zuberbühler (FIFA Goalkeeping Specialist).



From left to right: Branimir Ujević, Carlos Alberto Parreira, Emmanuel Amunike, Marco van Basten, Andy Roxburgh, Bora Milutinović, Pascal Zuberbühler

TOURNAMENT OBSERVATION



GOAL ANALYSIS

"The attackers looked very sharp: they created good opportunities and took them! The midfielders got forward in support and chipped in with goals. There was an attacking mentality"

CARLOS ALBERTO PARREIRA

There were some interesting stats in Russia and some new trends, too. This was a tournament of goals: we saw 169 goals, only two fewer than the record for a 32-team World Cup, which was set at France 1998 and equalled at Brazil 2014. Only one match out of 64 ended goalless (Denmark v. France), compared to five in Brazil and seven at South Africa 2010. We also saw more goals scored in the knockout stage than at the previous World Cup, up from 35 to 47.

"In the knockout phase, the matches were more open"

MARCO VAN BASTEN

" A lack of pressure on the man with the ball is the main factor that results in shots on goal. That is the number-one reason for goals being conceded in football and it won't change any time soon"



This indicates that teams played with a lot of attacking firepower and were very good at taking their chances. The finishing was more clinical at Russia 2018, with teams averaging a goal from every 9.8 shots, three fewer than at South Africa 2010. Breaking this down further, shooting efficiency from outside the penalty area improved dramatically: the average strike rate was a goal per 29 long-range attempts, compared to one in 42 at Brazil 2014.

There were several strong counter-attacking sides at this World Cup and coaches were clearly wary of the threat of being caught on the break. One out of every two goals at Russia 2018 came from either set pieces or counter-attacks.

CARLOS ALBERTO PARREIRA



"In the past, only some teams used counter-attacks to great effect, but most sides are capable of doing so today"

EMMANUEL AMUNEKE

SET PLAYS

"As they say, 'delivery is everything"

CARLOS ALBERTO PARREIRA

Apart from penalties, the biggest change at this year's tournament in terms of set plays concerned corners. At the 2018 World Cup, one in every 29 corners led to a goal, whereas the figure was 61 at South Africa 2010 and 36 at Brazil 2014. This trend of superior effectiveness continued through the knockout stage in Russia, where teams scored from one in every 31 corners compared to every 41 in Brazil.

There were some good dead-ball specialists at the World Cup in Russia and some good headers of the ball too. When you reach a stage when there's not much difference between teams and defences are very well organised, then set plays become a vital weapon.

A lot of the matches at this World Cup came down to dead-ball situations. Eventual champions France offered a prime example of the importance of set plays at this tournament, notably in the semi-final against Belgium and then again in the title decider. Indeed, their first two goals in the final came from set pieces: a free kick and a penalty. When a match is tight, set plays can make all the difference and win trophies.

"It's a special situation because you can push as many players as you want into the box and practise routines beforehand"

CARLOS ALBERTO PARREIRA

Moreover, the number of penalties awarded in the group stage significantly increased from previous editions, partly due to the presence of VAR.

"If I think back to my playing days, we didn't spend a lot of time working on set pieces in training – maybe five or ten minutes. Today, more attention is being paid to these things"

MARCO VAN BASTEN





COMPACT DEFENDING



"Teams hardly had a chance to shoot from outside the box"

MARCO VAN BASTEN

Teams at this World Cup were more compact in defence, with a tournament average of 26m between a side's deepest defender and highest attacker out of possession. The amount of space available has been dramatically reduced, making it challenging to find openings.

"Space between the lines was practically non-existent at this World Cup"

CARLOS ALBERTO PARREIRA



"Players have to be very clever and technically skilful to create chances"

"It is not possible to defend in this manner without good communication"

EMMANUEL AMUNEKE

A result of tight, compact defending is a decrease in the number of shots from outside the penalty area. This figure has dropped by a remarkable 32% since South Africa 2010. Defending in this style requires efficient organisation, good teamwork, awareness and leadership, especially from the central defenders.

From an attacking perspective, the role of the traditional number 9 has become more challenging due to the limited space. Quick ball circulation can help to create space and overcome compact units.

BORA MILUTINOVIĆ

ROLE OF THE FULL BACKS

"I still subscribe to the idea that full-backs are first and foremost defenders"

CARLOS ALBERTO PARREIRA



Their first thought should always be to defend. They must be defensively solid in 1v1 situations, strong in the tackle and effective at closing down opposition attackers to deny them space. Full-backs perform a balancing act for the team.

However, they can be very useful in attack at the right moments. Previously, the left- and right-sided midfielders almost exclusively occupied the wide areas, operating as wingers, but the game has evolved and this is no longer the case. We typically only used to see one full-back joining in with attacks, whereas now both full-backs look to exploit the space down the flanks.

Playing with a back three or five affects the defensive and attacking responsibilities and impact of the wide players. Nevertheless, regardless of whether they are lining up in a 3-5-2 or a 5-3-2, they operate as wing-backs. In general, fewer traditional overlaps are occurring due to teams' dynamic interchanging of positions.

"Holding midfielders have such an important role as they give the team balance, allowing you to release both full-backs at the same time"

CARLOS ALBERTO PARREIRA

IMPORTANCE OF THE PLAYMAKER

"You cannot manufacture a maestro"

ANDY ROXBURGH



We saw less of the so-called playmakers at this World Cup, perhaps as a result of the way teams played. However, there were still some outstanding individuals in this area. Paul Pogba of France excelled, but Luka Modrić stole the show.

"I love watching Modrić pull the strings in games; he's a class act"

BORA MILUTINOVIĆ

With his amazing technique and tactical awareness, Modrić dictated the pace of games, defended, attacked and even scored goals. He was so important for Croatia and you cannot imagine them without him in midfield. His contribution was crucial in taking the team all the way to the final.

The previous three World Cup-winning teams all had prominent playmakers. Andrea Pirlo was instrumental for Italy in 2006, we saw Andrés Iniesta and Xavi controlling the tempo of the game for Spain in 2010 and Bastian Schweinsteiger successfully played a similar role for Germany four years ago in Brazil. We are eager to see who the next great playmakers to emerge will be and how they will stamp their mark on their teams.



"Playmakers can impose themselves on games, speed up or slow down the tempo, switch play, create and make things happen"

CARLOS ALBERTO PARREIRA

GOALKEEPING ANALYSIS

"The goalkeepers at this World Cup were really versatile"

PASCAL ZUBERBÜHLER (FIFA Goalkeeping Specialist)

On countless occasions, goalkeepers came out on top of one-on-one situations inside the penalty box through good positioning, timing and use of the "X-block" technique.

It was obvious that certain teams had a clear plan to quickly transition when their goalkeeper had the ball, with their outfield players providing various options. The goalkeeper nevertheless had a key role, having to display quick thinking and decisionmaking when playing the ball out.

"Defending with so many bodies and so close to goal has its advantages and disadvantages. For goalkeepers, it can be so crowded that they cannot see the ball"

MARCO VAN BASTEN

There was a higher number of penalties at this World Cup compared to previous editions and we saw some fantastic, game-changing saves, with 25% of spot kicks in the group stage either saved or missed. We also witnessed some decisive goalkeeping performances in the penalty shoot-outs in the subsequent knockout rounds.



The previous section, on defending, noted how compactly and deeply teams defended at this World Cup. As a result, goalkeepers' vision will have been reduced and they will have had less time to react. Deep defensive units also increase the risk of wicked deflections and a number of goals were conceded in this manner.



"Goalkeepers often used quick, short throws or passes to launch attacks"

PASCAL ZUBERBÜHLER

THE FOUR SEMI-FINALISTS

"The successful teams had a distinct way of playing based on their players and coaching philosophy. They had a game plan and believed in it"

CARLOS ALBERTO PARREIRA

England:

The only team at the World Cup whose full 23-man squad was based domestically, England had a very clear style of play and used a five-man midfield throughout the tournament. They were very solid in defence and had two players who linked up well up front, where adidas Golden Boot winner Harry Kane showed his prowess at dead-ball situations. They surpassed expectations and almost made it to the final.

"They took initiative, playing out from the back" MARCO VAN BASTEN

D RD RAY RD



Belgium:

Belgium were probably the most free-flowing team at the World Cup and were very technically gifted and incredibly versatile. They looked to attack as a team and played very entertaining football, winning six of their seven matches. Moreover, they did not concede too many goals in spite of their attacking approach, helped in no small part by having adidas Golden Glove winner Thibaut Courtois between the sticks. The conclusion we can draw is that if you want to go far in a tournament, you need strength at both ends of the pitch.

"They had a variety of attacking options"

ANDY ROXBURGH

Croatia:

Croatia had an incredible World Cup and came through three matches that went to extra time, with the leadership of adidas Golden Ball winner Luka Modrić proving instrumental. The team showed mental toughness and their highly experienced players from top-level clubs were key to bouncing back when they were a goal down, which they did no fewer than three times, showcasing impressive maturity and a powerful will to win along the way.

"The midfielders had a strong mentality and the individual quality to dictate play"

EMMANUEL AMUNIKE

France:

France did not win the trophy on the back of one performance: they won it over seven matches. They turned up with a very clear philosophy, were well prepared and built on the experience of the EURO two years ago. France played in a very balanced, compact manner and had an excellent side, with Paul Pogba and Antoine Griezmann launching attacks with real purpose and FIFA Young Player Award winner Kylian Mbappé wreaking havoc with his speed. France did not rely on ball possession, but rather focused on getting into the opposition's half as fast as they could. And they had the players to do just that.



"They didn't come to impress, they came to win" CARLOS ALBERTO PARREIRA



TEAM PROFILES





	NUM	NAME	CLUB (COUNTRY)	MINS	G	Α	CAPS
PERS	1	GUZMAN Nahuel	Tigres UANL (MEX)	0	0	0	6
GOALKEEPERS	12	ARMANI Franco	CA River Plate (ARG)	180	0	0	2
GOA	23	CABALLERO Wilfredo	Chelsea FC (ENG)	180	0	0	5
	2	MERCADO Gabriel	Sevilla FC (ESP)	270	1	1	23
	3	TAGLIAFICO Nicolas	AFC Ajax (NED)	350	0	0	8
	4	ANSALDI Cristian	Torino FC (ITA)	0	0	0	5
ERS	6	FAZIO Federico	AS Roma (ITA)	45	0	0	10
DEFENDERS	8	ACUNA Marcos	Sporting CP (POR)	90	0	0	11
B	14	MASCHERANO Javier	Hebei China Fortune FC (CHN)	360	0	0	147
	16	ROJO Marcos	Manchester United FC (ENG)	225	1	1	59
	17	OTAMENDI Nicolas	Manchester City FC (ENG)	360	0	0	58
	18	SALVIO Eduardo	SL Benfica (POR)	146	0	0	11
	5	BIGLIA Lucas	AC Milan (ITA)	54	0	0	58
	5 7	BIGLIA Lucas BANEGA Ever	AC Milan (ITA) Sevilla FC (ESP)	54 216	0 0	0 2	58 65
ERS							
HELDERS	7	BANEGA Ever	Sevilla FC (ESP)	216	0	2	65
MIDFIELDERS	7 11	BANEGA Ever DI MARIA Angel	Sevilla FC (ESP) Paris Saint-Germain FC (FRA)	216 237	0	2 0	65 97
MIDFIELDERS	7 11 13	BANEGA Ever DI MARIA Angel MEZA Maximiliano	Sevilla FC (ESP) Paris Saint-Germain FC (FRA) CA Independiente (ARG)	216 237 207	0 1 0	2 0 0	65 97 6
MIDFIELDERS	7 11 13 15	BANEGA Ever DI MARIA Angel MEZA Maximiliano PEREZ Enzo	Sevilla FC (ESP) Paris Saint-Germain FC (FRA) CA Independiente (ARG) CA River Plate (ARG)	216 237 207 195	0 1 0 0	2 0 0	65 97 6 26
	7 11 13 15 20	BANEGA Ever DI MARIA Angel MEZA Maximiliano PEREZ Enzo LO CELSO Giovani	Sevilla FC (ESP) Paris Saint-Germain FC (FRA) CA Independiente (ARG) CA River Plate (ARG) Paris Saint-Germain FC (FRA)	216 237 207 195 0	0 1 0 0	2 0 0 0 0	65 97 6 26 5
	7 11 13 15 20 22	BANEGA Ever DI MARIA Angel MEZA Maximiliano PEREZ Enzo LO CELSO Giovani PAVON Cristian	Sevilla FC (ESP) Paris Saint-Germain FC (FRA) CA Independiente (ARG) CA River Plate (ARG) Paris Saint-Germain FC (FRA) CA Boca Juniors (ARG)	216 237 207 195 0 153	0 1 0 0 0 0	2 0 0 0 0 0	65 97 6 26 5 9
	7 11 13 15 20 22 9	BANEGA Ever DI MARIA Angel MEZA Maximiliano PEREZ Enzo LO CELSO Giovani PAVON Cristian HIGUAIN Gonzalo	Sevilla FC (ESP) Paris Saint-Germain FC (FRA) CA Independiente (ARG) CA River Plate (ARG) Paris Saint-Germain FC (FRA) CA Boca Juniors (ARG) Juventus FC (ITA)	216 237 207 195 0 153 132	0 1 0 0 0 0	2 0 0 0 0 0 0	65 97 6 26 5 9 75
FORWARDS	7 11 13 15 20 22 9 10	BANEGA Ever DI MARIA Angel MEZA Maximiliano PEREZ Enzo LO CELSO Giovani PAVON Cristian HIGUAIN Gonzalo MESSI Lionel (C)	Sevilla FC (ESP) Paris Saint-Germain FC (FRA) CA Independiente (ARG) CA River Plate (ARG) Paris Saint-Germain FC (FRA) CA Boca Juniors (ARG) Juventus FC (ITA) FC Barcelona (ESP)	216 237 207 195 0 153 132 360	0 1 0 0 0 0 0 0 1	2 0 0 0 0 0 0 0 0 0 2	65 97 6 26 5 9 75 128





Shots

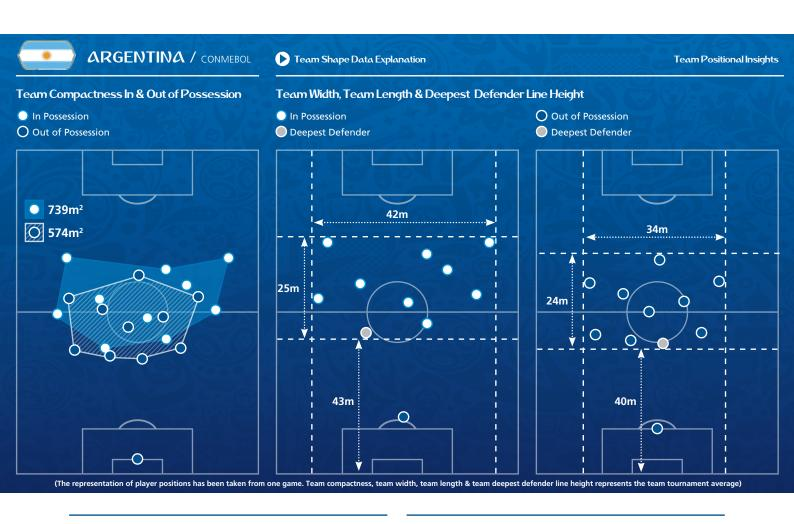


Goals Scored (Including Own Goals)



NUM = Squad Number; 🕸 = Clean Sheet(s); MINS = Minute(s) Played; G = Goal(s); A = Assist(s); CAPS = Appearance as of 16th July 2018.

Average Possession

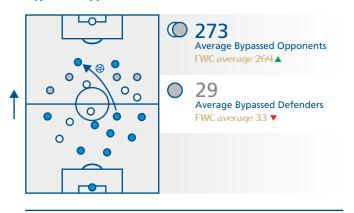


86% /

Pass Accuracy FWC average 82%



Bypassed Opponents and Defenders



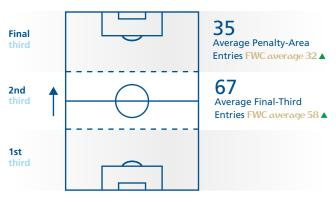
Goalkeeper Passes and Accuracy

*,*Ø 75% Pass Accuracy

27 Number of Passes FWC average 28 **v**

FWC average 68%

Final-Third and Penalty-Area Entries



Number of Zone 5 (>25km/h) Activities

13	FWC average 330 ▼

Distance Covered Above 25km/h

91,968 m

31

FWC average 2.026 m







Distance Covered Above 20km/h

97,230 m

FWC average 7.554m

FWC average

104,662 m **v**



NUM	NAME	CLUB (COUNTRY)	MINS	G	Α	CAPS
1	RYAN Mathew	Brighton & Hove Albion FC (ENG)	270	0	0	47
12	JONES Brad	Feyenoord Rotterdam (NED)	0	0	0	6
18	VUKOVIC Danny	KRC Genk (BEL)	0	0	0	1
2	DEGENEK Milos	Yokohama F-Marinos (JPN)	0	0	0	18
3	MEREDITH James	Millwall FC (ENG)	0	0	0	2
5	MILLIGAN Mark	Al Ahli SC (KSA)	270	0	0	71
6	JURMAN Matthew	Suwon Samsung Bluewings FC (KOR)	0	0	0	4
16	BEHICH Aziz	Bursaspor (TUR)	270	0	0	26
19	RISDON Joshua	WS Wanderers FC (AUS)	270	0	0	11
20	SAINSBURY Trent	Grasshopper Club (SUI)	270	0	0	38
8	LUONGO Massimo	Queens Park Rangers FC (ENG)	0	0	0	36
13	MOOY Aaron	Huddersfield Town FC (ENG)	270	0	0	37
15	JEDINAK Mile (C)	Aston Villa FC (ENG)	270	2	0	79
22	IRVINE Jackson	Hull City FC (ENG)	44	0	0	22
23	ROGIC Tom	Celtic FC (SCO)	226	0	0	40
4	CAHILL Tim	Millwall FC (ENG)	37	0	0	107
7	LECKIE Mathew	Hertha BSC (GER)	270	0	0	56
9	JURIC Tomi	FC Luzern (SUI)	94	0	0	38
10	KRUSE Robbie	VfL Bochum (GER)	210	0	0	67
11	NABBOUT Andrew	Urawa Reds (JPN)	139	0	0	6
14	MACLAREN Jamie	Hibernian FC (SCO)	0	0	0	6
17	ARZANI Daniel	Melbourne City FC (AUS)	60	0	0	5
21	PETRATOS Dimitrios	Newcastle United Jets FC (AUS)	0	0	0	2
	12 18 2 3 5 6 16 19 20 20 8 8 13 15 22 23 23 4 7 7 9 10 11 11 14 17	12JONES Brad12JONES Brad18VUKOVIC Danny2DEGENEK Milos3MEREDITH James5MILLIGAN Mark6JURMAN Matthew16BEHICH Aziz19RISDON Joshua20SAINSBURY Trent21SAINSBURY Trent22IRVINGO Massimo13MOOY Aaron15JEDINAK Mile (C)22IRVINE Jackson23ROGIC Tom24CAHILL Tim7LECKIE Mathew9JURIC Tomi10KRUSE Robbie11NABBOUT Andrew14MACLAREN Jamie17ARZANI Daniel	12JONES BradFeyenoord Rotterdam (NED)12JONES BradFeyenoord Rotterdam (NED)18VUKOVIC DannyKRC Genk (BEL)2DEGENEK MilosYokohama F-Marinos (JPN)3MEREDITH JamesMillwall FC (ENG)5MILLIGAN MarkAl Ahli SC (KSA)6JURMAN MatthewSuwon Samsung Bluewings FC (KOR)16BEHICH AzizBursaspor (TUR)19RISDON JoshuaWS Wanderers FC (AUS)20SAINSBURY TrentGrasshopper Club (SUI)8LUONGO MassimoQueens Park Rangers FC (ENG)13MOOY AaronHuddersfield Town FC (ENG)15JEDINAK Mile (C)Aston Villa FC (ENG)22IRVINE JacksonHull City FC (ENG)23ROGIC TomCeltic FC (SCO)4CAHILL TimMillwall FC (ENG)10KRUSE RobbieVfL Bochum (GER)11NABBOUT AndrewUrawa Reds (JPN)14MACLAREN JamieHibernian FC (SCO)17ARZANI DanielMelbourne City FC (AUS)	12JONES BradFeyenoord Rotterdam (NED)012JONES BradFeyenoord Rotterdam (NED)018VUKOVIC DannyKRC Genk (BEL)02DEGENEK MilosYokohama F-Marinos (JPN)03MEREDITH JamesMillwall FC (ENG)05MILLIGAN MarkAI Ahli SC (KSA)2706JURMAN MatthewSuwon Samsung Bluewings FC (KOR)016BEHICH AzizBursaspor (TUR)27020SAINSBURY TrentGrasshopper Club (SUI)2708LUONGO MassimoQueens Park Rangers FC (ENG)013MOOY AaronHuldersfield Town FC (ENG)27015JEDINAK Mile (C)Aston Villa FC (ENG)27022IRVINE JacksonHull City FC (ENG)4423ROGIC TomCeltic FC (SCO)2709JURIC TomiFC Luzern (SUI)9410KRUSE RobbieVfL Bochum (GER)21011NABBOUT AndrewUrawa Reds (JPN)13914MACLAREN JamieHibernian FC (SCO)017ARZANI DanielMelbourne City FC (AUS)60	12JONES BradFeyenoord Rotterdam (NED)0012JONES BradFeyenoord Rotterdam (NED)0018VUKOVIC DannyKRC Genk (BEL)002DEGENEK MilosYokohama F-Marinos (JPN)003MEREDITH JamesMillwall FC (ENG)005MILLIGAN MarkAI Ahli SC (KSA)27006JURMAN MatthewSuwon Samsung Bluewings FC (KOR)0016BEHICH AzizBursaspor (TUR)270019RISDON JoshuaWS Wanderers FC (AUS)270020SAINSBURY TrentGrasshopper Club (SUI)270013MOOY AaronHuddersfield Town FC (ENG)0015JEDINAK Mile (C)Aston Villa FC (ENG)270222IRVINE JacksonHull City FC (ENG)24023ROGIC TormCeltic FC (SCO)22604CAHILL TimMillwall FC (ENG)3707LECKIE MathewHertha BSC (GER)210010KRUSE RobbieVfL Bochum (GER)210011NABBOUT AndrewUrawa Reds (JPN)139012ARZANI DanielMelbourne City FC (AUS)600	12JONES BradFeyenoord Rotterdam (NED)00018VUKOVIC DannyKRC Genk (BEL)0002DEGENEK MilosYokohama F-Marinos (JPN)0003MEREDITH JamesMillwall FC (ENG)0005MILLIGAN MarkAI Ahli SC (KSA)270006JURMAN MatthewSuwon Samsung Bluewings FC (KOR)00016BEHICH AzizBursaspor (TUR)2700019RISDON JoshuaWS Wanderers FC (AUS)2700020SAINSBURY TrentGrasshopper Club (SUI)2700013MOOY AaronHuddersfield Town FC (ENG)2700015JEDINAK Mile (C)Aston Villa FC (ENG)2702021IRVINE JacksonHull City FC (ENG)2702023ROGIC TomCeltic FC (SCO)2700024CAHILL TimMillwall FC (ENG)370025JURIC TomiFC Luzern (SUI)940026JURIC TomiFC Luzern (SUI)240027LECKIE MathewUrawa Reds (JPN)1390020KRUSE RobbieVfL Bochum (GER)1390021MACLAREN JamieHibernian FC (SCO)00021ARZANI DanielMelbourne City FC (AUS)6000





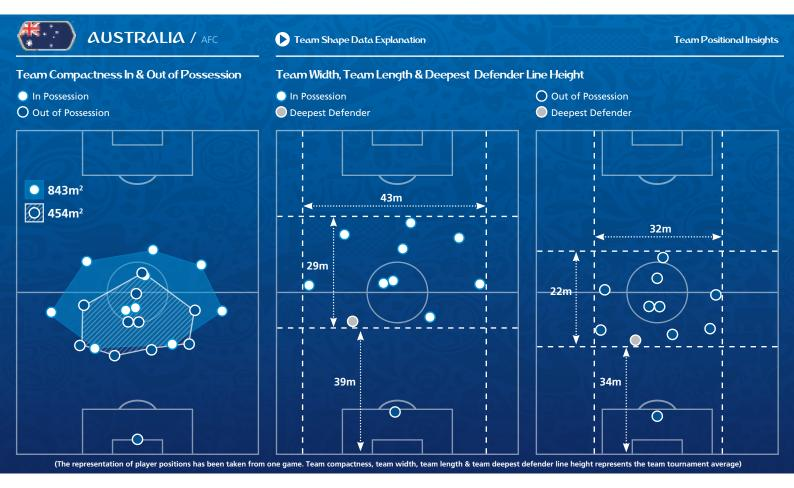
Shots



Goals Scored (Including Own Goals)

Total Goals 0 Open-Play Goals	9	Corners	0
2	~	Free Kicks	0
	<i>~,</i> ®)	Penalties	2
2 Set-Play Goals	<u></u>	Throw-Ins	0

Average Possession



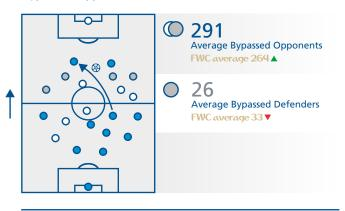
 ⊗ 85%

 Pass Accuracy

 FWC average 82% ▲

500 Total Average Number of Passes FWC average 465 ▲

Bypassed Opponents and Defenders



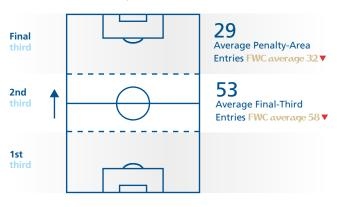
Goalkeeper Passes and Accuracy

Bass Accuracy

40 Total Average Number of Passes FWC average 28 ▲

FWC average 68% 🔺

Final-Third and Penalty-Area Entries



Number of Zone 5 (>25km/h) Activities


# 368		FWC average 330 ▲

Distance Covered Above 25km/h

92,377 m

FWC average 2,026 m ▲





Distance Covered Above 20km/h



Total Distance Covered



FWC average

104,662 m 🔺



			1.1					
	NUM	NAME		CLUB (COUNTRY)	MINS	G	Α	CAPS
GOALKEEPERS	1	COURTOIS Thibaut (C)	<i>\$\$\$</i>	Chelsea FC (ENG)	630	0	0	65
LKEE	12	MIGNOLET Simon		Liverpool FC (ENG)	0	0	0	21
GOA	13	CASTEELS Koen		VfL Wolfsburg (GER)	0	0	0	0
	2	ALDERWEIRELD Toby		Tottenham Hotspur FC (ENG)	540	0	1	83
	3	VERMAELEN Thomas		FC Barcelona (ESP)	132	0	0	69
ERS	4	KOMPANY Vincent		Manchester City FC (ENG)	376	0	0	82
DEFENDERS	5	VERTONGHEN Jan		Tottenham Hotspur FC (ENG)	540	1	0	108
DEF	15	MEUNIER Thomas		Paris Saint-Germain FC (FRA)	450	1	2	30
	20	BOYATA Dedryck		Celtic FC (SCO)	270	0	0	10
	23	DENDONCKER Leander		RSC Anderlecht (BEL)	90	0	0	6
	6	WITSEL Axel		Tianjin Quanjian FC (CHN)	539	0	0	96
	7	DE BRUYNE Kevin		Manchester City FC (ENG)	540	1	2	68
S	8	FELLAINI Marouane		Manchester United FC (ENG)	316	1	0	87
MIDFIELDERS	11	CARRASCO Yannick		Dalian Yifang FC (CHN)	239	0	0	30
DFIE	16	HAZARD Thorgan		VfL Borussia Mönchengladbach (GER)	97	0	0	13
Σ	17	TIELEMANS Youri		AS Monaco (FRA)	175	0	2	13
	19	DEMBELE Moussa		Tottenham Hotspur FC (ENG)	178	0	0	80
	22	CHADLI Nacer		West Bromwich Albion FC (ENG)	327	1	1	51
	9	LUKAKU Romelu		Manchester United FC (ENG)	476	4	1	75
SDS	10	HAZARD Eden (C)		Chelsea FC (ENG)	518	3	2	92
FORWARDS	14	MERTENS Dries		SSC Napoli (ITA)	298	1	1	75
Ğ	18	JANUZAJ Adnan		Real Sociedad (ESP)	86	1	0	9
	21	BATSHUAYI Michy		Borussia Dortmund (GER)	113	1	0	19





Shots

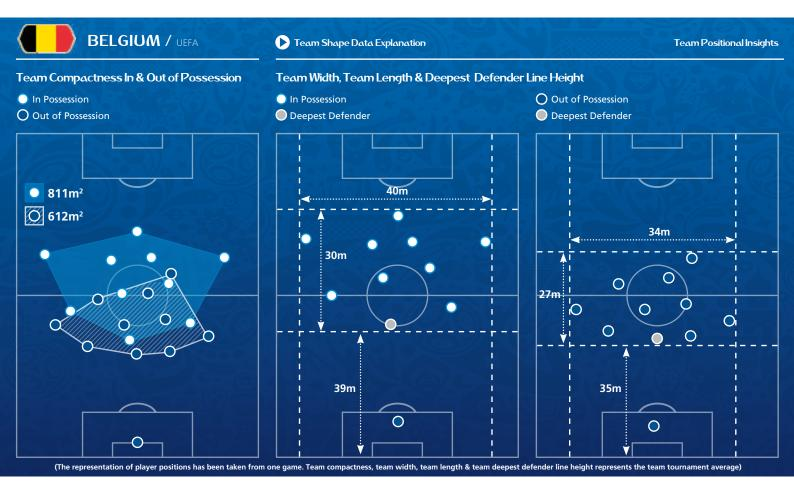


Goals Scored (Including Own Goals)

Total Goals 15 Open-Play Goals	Ø	Corners	0
16	\$ <u>}</u> 8	Free Kicks	0
	~ <u>@</u>)	Penalties	1
1 Set-Play Goals	<u></u>	Throw-Ins	0

NUM = Squad Number; 🕸 = Clean Sheet(s); MINS = Minute(s) Played; G = Goal(s); A = Assist(s); CAPS = Appearance as of 16th July 2018.

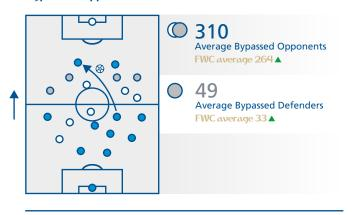
Average Possession





537 Total Average Number of Passes FWC average 465 ▲

Bypassed Opponents and Defenders

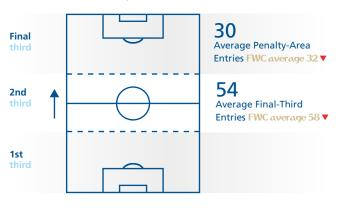


Goalkeeper Passes and Accuracy

Pass Accuracy

FWC average 68%

Final-Third and Penalty-Area Entries



Number of Zone 5 (>25km/h) Activities

# 324	FWC average 330 ▼

Distance Covered Above 25km/h

92,144 m

FWC average 2,026 m ▲

33

FWC average 28



Total Distance Covered

9105,014 m

FWC average 7,554 m ▲

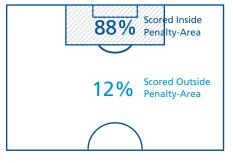
FWC average

104,662 m 🔺



		•	· · · ·					
	NUM	NAME		CLUB (COUNTRY)	MINS	G	Α	CAPS
PERS	1	ALISSON	QQQ	AS Roma (ITA)	450	0	0	31
GOALKEEPERS	16	CASSIO		SC Corinthians (BRA)	0	0	0	1
GOA	23	EDERSON		Manchester City FC (ENG)	0	0	0	1
	2	THIAGO SILVA (C)		Paris Saint-Germain FC (FRA)	450	1	0	76
	3	MIRANDA (C)		FC Internazionale (ITA)	450	0	0	52
	4	PEDRO GEROMEL		Grêmio FBPA (BRA)	0	0	0	2
DEFENDERS	6	FILIPE LUIS		Atletico Madrid (ESP)	170	0	0	35
EFEN	12	MARCELO (C)		Real Madrid CF (ESP)	280	0	0	59
	13	MARQUINHOS		Paris Saint-Germain FC (FRA)	1	0	0	27
	14	DANILO		Manchester City FC (ENG)	90	0	0	19
	22	FAGNER		SC Corinthians (BRA)	360	0	0	8
	5	CASEMIRO		Real Madrid CF (ESP)	330	0	0	28
	8	RENATO AUGUSTO		Beijing Guoan (CHN)	50	1	0	31
DERS	11	PHILIPPE COUTINHO		FC Barcelona (ESP)	436	2	2	41
MIDFIELDERS	15	PAULINHO		FC Barcelona (ESP)	354	1	0	55
ШM	17	FERNANDINHO		Manchester City FC (ENG)	155	0	0	49
	18	FRED		FC Shakhtar Donetsk (UKR)	0	0	0	8
	19	WILLIAN		Chelsea FC (ENG)	359	0	1	62
	7	DOUGLAS COSTA		Juventus FC (ITA)	77	0	1	27
S	9	GABRIEL JESUS		Manchester City FC (ENG)	406	0	1	22
FORWARDS	10	NEYMAR		Paris Saint-Germain FC (FRA)	450	2	1	90
ЮЧ	20	ROBERTO FIRMINO		Liverpool FC (ENG)	82	1	0	25
	21	TAISON		FC Shakhtar Donetsk (UKR)	0	0	0	8
		A 22						





Shots

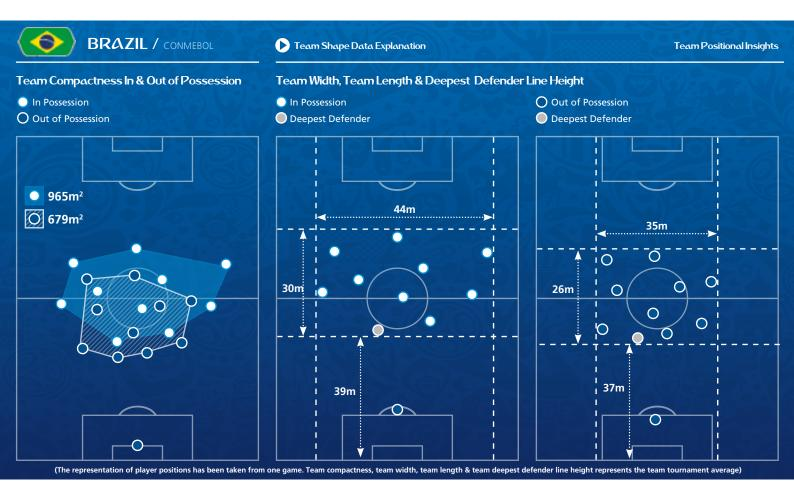


Goals Scored (Including Own Goals)

Total Goals 7 Open-Play Goals	9	Corners	1
8	\$J&	Free Kicks	0
	~ <u>@</u>	Penalties	0
1 Set-Play Goals	<u></u>	Throw-Ins	0

NUM = Squad Number; 🕸 = Clean Sheet(s); MINS = Minute(s) Played; G = Goal(s); A = Assist(s); CAPS = Appearance as of 16th July 2018.

Average Possession



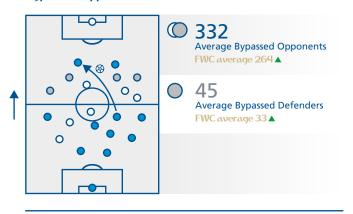
 B9%

 Pass Accuracy

 FWC average 82%▲



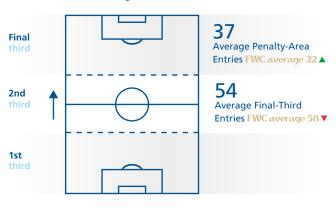
Bypassed Opponents and Defenders



Goalkeeper Passes and Accuracy

<i>«</i> 89%	18 Total Average Number of Passes
Pass Accuracy	FWC average
FWC average 68% 🔺	28 🔻

Final-Third and Penalty-Area Entries



Number of Zone 5 (>25km/h) Activities

ŧ 347	FWC average 330 ▲

Distance Covered Above 25km/h

92,176 m

FWC average 2,026 m ▲



9 103,1<u>38 m</u>



Distance Covered Above 20km/h

98,108 m

FWC average 7,554 m ▲

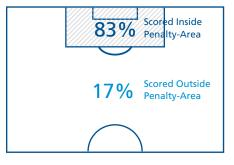
FWC average

#



			1 A A					
_	NUM	NAME		CLUB (COUNTRY)	MINS	G	Α	CAPS
PERS	1	OSPINA David	ØØ	Arsenal FC (ENG)	390	0	0	87
GOALKEEPERS	12	VARGAS Camilo		AC Deportivo Cali (COL)	0	0	0	5
GOA	22	CUADRADO Jose		CD Once Caldas (COL)	0	0	0	1
	2	ZAPATA Cristian		AC Milan (ITA)	4	0	0	53
	3	MURILLO Oscar		CF Pachuca (MEX)	90	0	0	14
ERS	4	ARIAS Santiago		PSV Eindhoven (NED)	386	0	0	45
DEFENDERS	13	MINA Yerry		FC Barcelona (ESP)	300	3	0	15
DEF	17	MOJICA Johan		Girona FC (ESP)	390	0	0	8
	18	DIAZ Farid		Club Olimpia (PAR)	0	0	0	13
	23	SANCHEZ Davinson		Tottenham Hotspur FC (ENG)	390	0	0	13
	5	BARRIOS Wilmar		CA Boca Juniors (ARG)	269	0	0	13
	6	SANCHEZ Carlos		RCD Espanyol (ESP)	172	0	2	83
DERS	8	AGUILAR Abel		AC Deportivo Cali (COL)	32	0	0	70
MIDFIELDERS	10	RODRIGUEZ James		FC Bayern München (GER)	152	0	2	66
ШM	11	CUADRADO Juan		Juventus FC (ITA)	331	1	1	73
	15	URIBE Mateus		Club América (MEX)	182	0	0	11
	16	LERMA Jefferson		Levante UD (ESP)	175	0	0	9
	20	QUINTERO Juan		CA River Plate (ARG)	310	1	2	19
	7	BACCA Carlos		Villarreal CF (ESP)	91	0	0	48
6	9	FALCAO Radamel (C)		AS Monaco (FRA)	377	1	0	69
-ORWARDS	14	MURIEL Luis		Sevilla FC (ESP)	91	0	0	20
ORW	19	BORJA Miguel		SE Palmeiras (BRA)	1	0	0	8
	21	IZQUIERDO Jose		Brighton & Hove Albion FC (ENG)	70	0	0	6





Shots

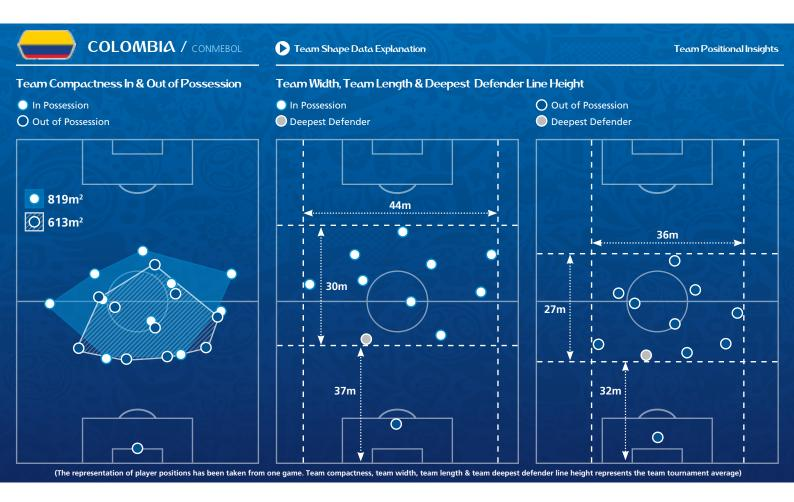


Goals Scored (Including Own Goals)

Total Goals 2 Open-Play Goals	Corners 3
6	See Free Kicks 1
	Penalties 0
4 Set-Play Goals	Throw-Ins 0

NUM = Squad Number; 🕸 = Clean Sheet(s); MINS = Minute(s) Played; G = Goal(s); A = Assist(s); CAPS = Appearance as of 16th July 2018.

Average Possession



Bypassed Opponents and Defenders

0

0

0

 \bigcirc

 \bigcirc

270

33

Average Bypassed Opponents

Average Bypassed Defenders

FWC average 264

FWC average 33-

81% / Pass Accuracy FWC average 82% **v**

0

C

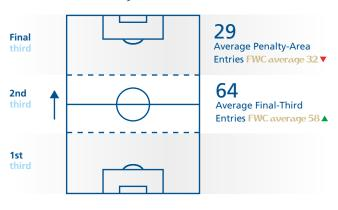
453 Total Average Number of Passes FWC average **465**

Goalkeeper Passes and Accuracy

1.8 65%

Pass Accuracy FWC average 68% **v**

Final-Third and Penalty-Area Entries



Number of Zone 5 (>25km/h) Activities

331	FWC average 330 ▲

Distance Covered Above 25km/h

♀2,210 m

27

FWC average 28 **v**

Distance Covered Above 20km/h

Total Distance Covered

9101,090 m

97,585 m

FWC average 7,554 m 🔺

FWC average

104,662 m **V**

#

FWC average 2,026 m 🔺



	NUM	NAME	CLUB (COUNTRY)	MINS	G	Α	CAPS
GOALKEEPERS	1	NAVAS Keylor	Real Madrid CF (ESP)	270	0	0	84
LKEE	18	PEMBERTON Patrick	LD Alajuelense (CRC)	0	0	0	39
GOA	23	MOREIRA Leonel	CS Herediano (CRC)	0	0	0	9
	2	ACOSTA Johnny	Rionegro Águilas (COL)	270	0	0	69
	3	GONZALEZ Giancarlo	Bologna FC (ITA)	270	0	0	71
	4	SMITH lan	IFK Norrkoping FK (SWE)	1	0	0	5
ERS	6	DUARTE Oscar	RCD Espanyol (ESP)	180	0	0	38
DEFENDERS	8	OVIEDO Bryan	Sunderland AFC (ENG)	180	0	0	44
DEF	15	CALVO Francisco	Minnesota United FC (USA)	105	0	0	38
	16	GAMBOA Cristian	Celtic FC (SCO)	254	0	0	71
	19	WASTON Kendall	Vancouver Whitecaps FC (CAN)	90	1	0	26
	22	GUTIERREZ Kenner	LD Alajuelense (CRC)	0	0	0	9
	5	BORGES Celso	Deportivo La Coruña (ESP)	270	0	0	114
	7	BOLANOS Christian	Deportivo Saprissa (CRC)	66	0	0	84
S	9	COLINDRES Daniel	Deportivo Saprissa (CRC)	98	0	0	13
MIDFIELDERS	10	RUIZ Bryan (C)	Sporting CP (POR)	270	0	0	112
IDFIE	13	WALLACE Rodney	New York City FC (USA)	9	0	0	29
Σ	14	AZOFEIFA Randall	CS Herediano (CRC)	1	0	0	60
	17	TEJEDA Yeltsin	FC Lausanne-Sport (SUI)	7	0	0	50
	20	GUZMAN David	Portland Timbers (USA)	245	0	0	48
SDS	11	VENEGAS Johan	Deportivo Saprissa (CRC)	150	0	0	49
FORWARDS	12	CAMPBELL Joel	Real Betis (ESP)	114	0	1	79
FOR	21	URENA Marcos	Los Angeles FC (USA)	120	0	0	64





Shots

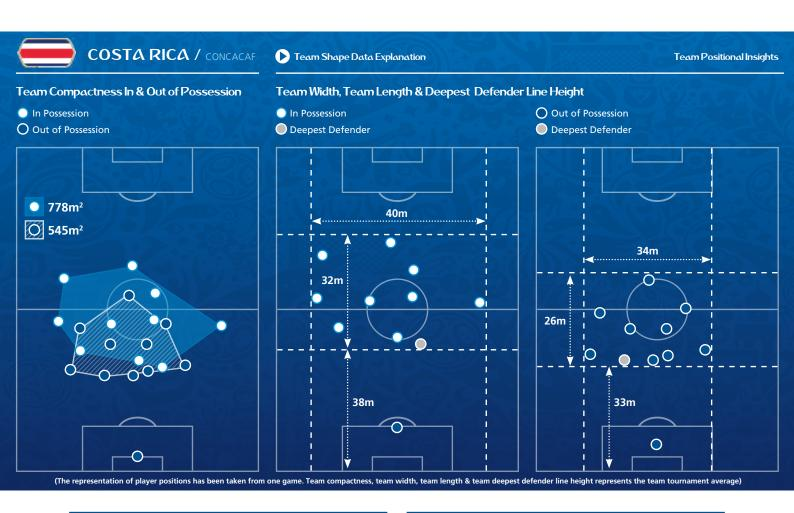


Goals Scored (Including Own Goals)

Total Goals 1 Open-Play Goals	9	Corners	1
2	\$ <u></u> 8	Free Kicks	0
	~ <u>@</u>	Penalties	0
	<u></u>	Throw-Ins	0

NUM = Squad Number; 🕸 = Clean Sheet(s); MINS = Minute(s) Played; G = Goal(s); A = Assist(s); CAPS = Appearance as of 16th July 2018.

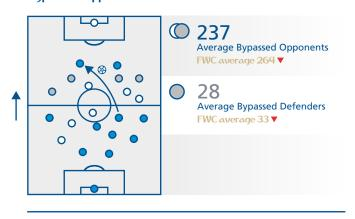
Average Possession



79%
Pass Accuracy
FWC average 82% ▼

380 Total Average Number of Passes FWC average 465 ▼

Bypassed Opponents and Defenders

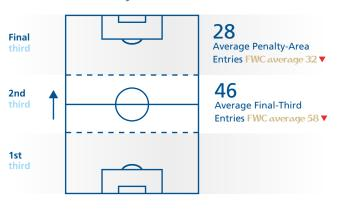


Goalkeeper Passes and Accuracy

∞ 60%

Pass Accuracy FWC average 68%▼

Final-Third and Penalty-Area Entries



Number of Zone 5 (>25km/h) Activities

# 307	FWC average 330 ▼

Distance Covered Above 25km/h

1,853 m

FWC average 2,026 m▼

34

FWC average 28



9 106,667 m



Distance Covered Above 20km/h

97,203 m

FWC average 7,554 m▼

FWC average

104,662 m 🔺



	NUM	NAME		CLUB (COUNTRY)	MINS	G	Α	CAPS
GOALKEEPERS	1	LIVAKOVIC Dominik		GNK Dinamo Zagreb (CRO)	0	0	0	1
IKE	12	KALINIC Lovre		KAA Gent (BEL)	90	0	0	12
GOA	23	SUBASIC Danijel	22	AS Monaco (FRA)	630	0	0	44
	2	VRSALJKO Sime		Atletico Madrid (ESP)	607	0	1	41
	3	STRINIC Ivan		UC Sampdoria (ITA)	511	0	0	49
s	5	CORLUKA Vedran		FC Lokomotiv Moscow (RUS)	119	0	0	103
DEFENDERS	6	LOVREN Dejan		Liverpool FC (ENG)	650	0	0	46
EFEN	13	JEDVAJ Tin		Bayer 04 Leverkusen (GER)	90	0	0	13
	15	CALETA-CAR Duje		FC Red Bull Salzburg (AUT)	90	0	0	2
	21	VIDA Domagoj		Besiktas JK (TUR)	630	1	1	65
	22	PIVARIC Josip		FC Dynamo Kyiv (UKR)	200	0	1	23
	7	RAKITIC Ivan		FC Barcelona (ESP)	639	1	0	99
ŝ	8	KOVACIC Mateo		Real Madrid CF (ESP)	182	0	1	46
MIDFIELDERS	10	MODRIC Luka (C)		Real Madrid CF (ESP)	694	2	1	113
IDFIE	11	BROZOVIC Marcelo		FC Internazionale (ITA)	458	0	1	41
Σ	14	BRADARIC Filip		HNK Rijeka (CRO)	25	0	0	5
	19	BADELJ Milan		ACF Fiorentina (ITA)	103	1	1	41
	4	PERISIC Ivan		FC Internazionale (ITA)	632	3	1	73
s	9	KRAMARIC Andrej		TSG 1899 Hoffenheim (GER)	332	1	0	38
-ORWARDS	16	KALINIC Nikola		AC Milan (ITA)	0	0	0	42
ORM	17	MANDZUKIC Mario		Juventus FC (ITA)	608	3	1	89
ш.	18	REBIC Ante		Eintracht Frankfurt (GER)	547	1	0	22
	20	PJACA Marko		FC Schalke 04 (GER)	83	0	0	19





Shots

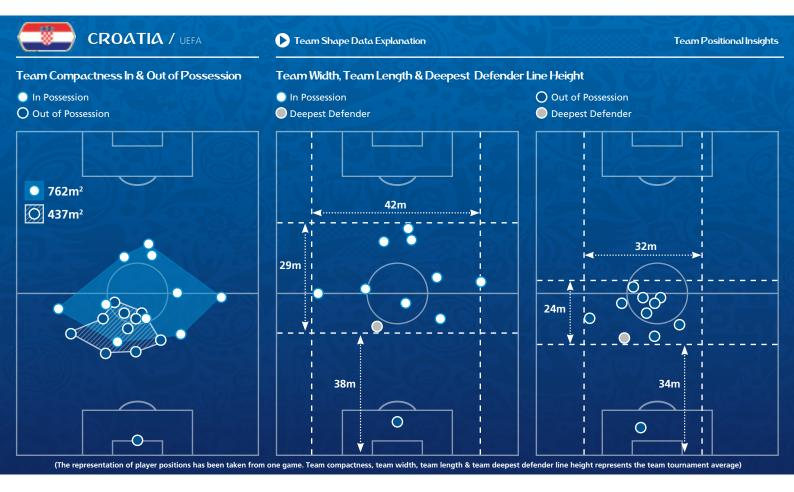


Goals Scored (Including Own Goals)

Total Goals 12 Open-Play Goals	I	Corners	0
14	\$	Free Kicks	1
	~®	Penalties	1
2 Set-Play Goals	Ø	Throw-Ins	0

NUM = Squad Number; 🕸 = Clean Sheet(s); MINS = Minute(s) Played; G = Goal(s); A = Assist(s); CAPS = Appearance as of 16th July 2018.

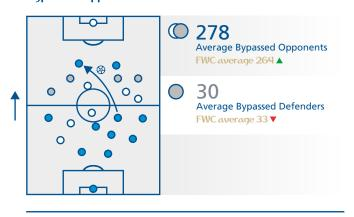
Average Possession



/ 83% Pass Accuracy FWC average 82% 🔺

511 FWC average 465 🔺

Bypassed Opponents and Defenders



Goalkeeper Passes and Accuracy

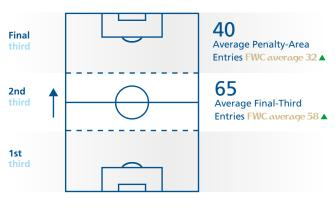
1, 73% Pass Accuracy

FWC average 28

32

FWC average 68%

Final-Third and Penalty-Area Entries



Number of Zone 5 (>25km/h) Activities

# 350	FWC average 330 ▲

Distance Covered Above 25km/h

92,236 m



Distance Covered Above 20km/h

Total Distance Covered

9102,747 m

FWC average 7,554 m 🔺

FWC average

104,662 m **V**

FWC average 2,026 m 🔺



			- C.					
	NUM	NAME		CLUB (COUNTRY)	MINS	G	Α	CAPS
PERS	1	SCHMEICHEL Kasper	\$\$	Leicester City FC (ENG)	390	0	0	39
GOALKEEPERS	16	LOSSL Jonas		Huddersfield Town FC (ENG)	0	0	0	1
GOA	22	RONNOW Frederik		Brondby IF (DEN)	0	0	0	6
	3	VESTERGAARD Jannik		VfL Borussia Mönchengladbach (GER)	0	0	0	16
	4	KJAER Simon (C)		Sevilla FC (ESP)	390	0	0	79
ß	5	KNUDSEN Jonas		Ipswich Town FC (ENG)	120	0	0	4
DEFENDERS	6	CHRISTENSEN Andreas		Chelsea FC (ENG)	306	0	0	20
DEF	13	JORGENSEN Mathias		Huddersfield Town FC (ENG)	219	1	0	15
	14	DALSGAARD Henrik		Brentford FC (ENG)	390	0	0	15
	17	LARSEN Jens Stryger		Udinese Calcio (ITA)	270	0	0	16
	2	KROHN-DEHLI Michael		Deportivo La Coruña (ESP)	22	0	0	59
\$2	7	KVIST William		FC Kobenhavn (DEN)	35	0	0	81
MIDFIELDERS	8	DELANEY Thomas		SV Werder Bremen (GER)	367	0	1	31
IDFIE	10	ERIKSEN Christian		Tottenham Hotspur FC (ENG)	390	1	1	82
Σ	18	LERAGER Lukas		FC Girondins Bordeaux (FRA)	1	0	0	5
	19	SCHONE Lasse		AFC Ajax (NED)	220	0	0	39
	9	JORGENSEN Nicolai		Feyenoord Rotterdam (NED)	212	0	1	34
	11	BRAITHWAITE Martin		FC Girondins Bordeaux (FRA)	250	0	0	24
SDS	12	DOLBERG Kasper		AFC Ajax (NED)	15	0	0	7
-ORWARDS	15	FISCHER Viktor		FC Kobenhavn (DEN)	30	0	0	20
P.	20	POULSEN Yussuf Yurary		RB Leipzig (GER)	269	1	0	31
	21	CORNELIUS Andreas		Atalanta Bergamo (ITA)	163	0	0	21
	23	SISTO Pione		Celta Vigo (ESP)	231	0	0	18
I	NUM = Squad Number; 🎕 = Clean Sheet(s); MINS = Minute(s) Played; G = Goal(s); A = Assist(s); CAPS = Appearance as of 16 th July 2018.							





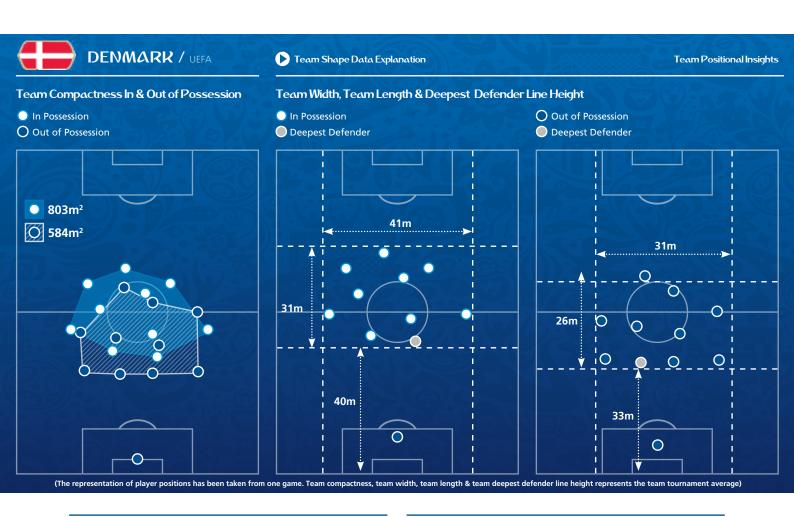
Shots



Goals Scored (Including Own Goals)



Average Possession

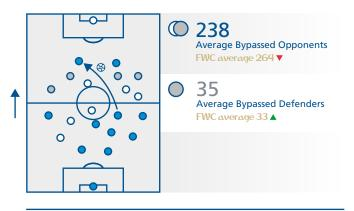


∕≫ 80%

Pass Accuracy FWC average 82% ▼



Bypassed Opponents and Defenders



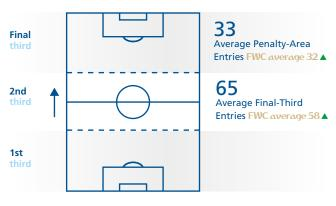
Goalkeeper Passes and Accuracy



36 Total Average Number of Passes FWC average 28 ▲

FWC average 68%▼

Final-Third and Penalty-Area Entries



Number of Zone 5 (>25km/h) Activities

FWC average
330 🔻

Distance Covered Above 25km/h

320

91,965 m

FWC average 2,026 m ▼

Total Distance Covered



Distance Covered Above 20km/h

97,373 m

FWC average 7,554 m ▼



_	NUM	NAME	CLUB (COUNTRY)	MINS	G	Α	CAPS
GOALKEEPERS	1	ESSAM ELHADARY (C)	Al Taawoun FC (KSA)	90	0	0	159
	16	SHERIF EKRAMY	AI Ahly SC (EGY)	0	0	0	23
GOA	23	MOHAMED ELSHENAWY	Al Ahly SC (EGY)	180	0	0	5
	2	ALI GABR	West Bromwich Albion FC (ENG)	270	0	0	25
	3	AHMED ELMOHAMADY	Aston Villa FC (ENG)	0	0	0	84
	6	AHMED HEGAZY	West Bromwich Albion FC (ENG)	270	0	0	48
DERS	7	AHMED FATHI (C)	Al Ahly SC (EGY)	270	0	0	131
DEFENDERS	12	AYMAN ASHRAF	AI Ahly SC (EGY)	0	0	0	3
ä	13	MOHAMED ABDELSHAFY	Al Fateh FC (KSA)	270	0	0	55
	15	MAHMOUD HAMDY	Zamalek (EGY)	0	0	0	1
	20	SAMIR SAAD	Al Ahly SC (EGY)	0	0	0	11
	4	OMAR GABER	Los Angeles FC (USA)	0	0	0	24
ŝ	5	SAM MORSY	Wigan Athletic FC (ENG)	40	0	0	6
MIDFIELDERS	8	TAREK HAMED	Zamalek (EGY)	230	0	0	26
IDFIE	17	MOHAMED ELNENY	Arsenal FC (ENG)	244	0	0	64
Σ	19	ABDALLA SAID	Kuopion PS (FIN)	225	0	1	41
	21	TREZIGUET	Kasimpasa SK (TUR)	239	0	0	29
	9	MARWAN MOHSEN	Al Ahly SC (EGY)	209	0	0	25
5	10	MOHAMED SALAH	Liverpool FC (ENG)	180	2	0	58
FORWARDS	11	KAHRABA	Al Ittihad FC (KSA)	44	0	0	25
ORW	14	RAMADAN SOBHY	Stoke City FC (ENG)	56	0	0	28
ű.	18	SHIKABALA	AI Raed SC (KSA)	0	0	0	32
	22	AMR WARDA	Atromitos FC (GRE)	153	0	0	20





Shots

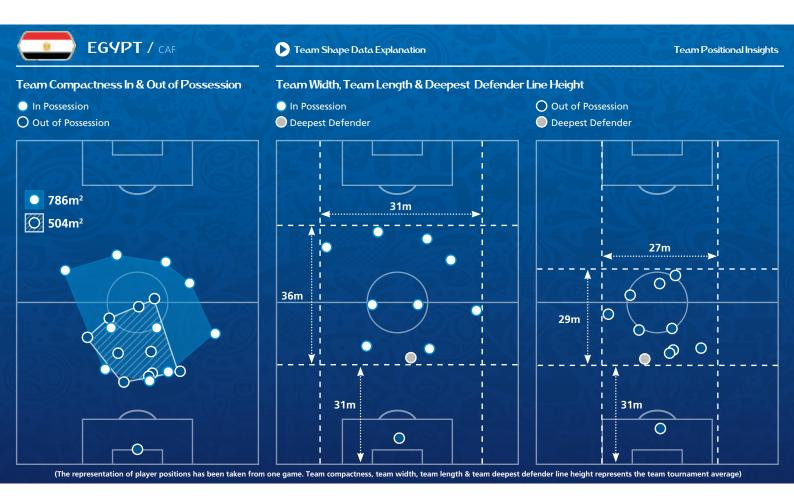


Goals Scored (Including Own Goals)

Total Goals 1 Open-Play Goals	® ⁄	Corners	0
2	\$ <u></u> 8	Free Kicks	0
	~ <u>@</u>	Penalties	1
	(O)	Throw-Ins	0

NUM = Squad Number; 🥸 = Clean Sheet(s); MINS = Minute(s) Played; G = Goal(s); A = Assist(s); CAPS = Appearance as of 16th July 2018.

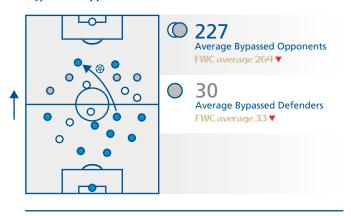
Average Possession



78%
Pass Accuracy
FWC average 82% ▼

448 Total Average Number of Passes FWC average 465 ▼

Bypassed Opponents and Defenders

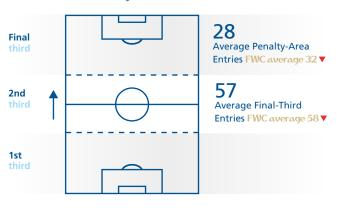


Goalkeeper Passes and Accuracy

∕≫ 52%

Pass Accuracy FWC average 68%▼

Final-Third and Penalty-Area Entries



Number of Zone 5 (>25km/h) Activities

ŧ 337	FWC average 330 ▲

Distance Covered Above 25km/h

9 1,940 m

FWC average 2,026 m ▼

26

FWC average 28 **v**



Distance Covered Above 20km/h



Total Distance Covered



FWC average

104,662 m 🔺

#



	NUM	NAME		CLUB (COUNTRY)	MINS	G	Α	CAPS
PERS	1	PICKFORD Jordan		Everton FC (ENG)	690	0	0	10
GOALKEEPERS	13	BUTLAND Jack		Stoke City FC (ENG)	0	0	0	8
GOAI	23	POPE Nick		Burnley FC (ENG)	0	0	0	1
	2	WALKER Kyle		Manchester City FC (ENG)	495	0	0	40
	3	ROSE Danny		Tottenham Hotspur FC (ENG)	203	0	0	23
	5	STONES John		Manchester City FC (ENG)	645	2	0	33
ERS	6	MAGUIRE Harry		Leicester City FC (ENG)	645	1	1	12
DEFENDERS	12	TRIPPIER Kieran		Tottenham Hotspur FC (ENG)	580	1	1	13
B	15	CAHILL Gary		Chelsea FC (ENG)	90	0	0	61
	16	JONES Phil		Manchester United FC (ENG)	180	0	0	27
	17	DELPH Fabian		Manchester City FC (ENG)	220	0	0	15
	18	YOUNG Ashley		Manchester United FC (ENG)	462	0	1	39
	22	ALEXANDER-ARNOLD Trent		Liverpool FC (ENG)	79	0	0	2
	4	DIER Eric (C)		Tottenham Hotspur FC (ENG)	248	0	0	32
ERS	7	LINGARD Jesse		Manchester United FC (ENG)	527	1	1	18
MIDFIELDERS	8	HENDERSON Jordan		Liverpool FC (ENG)	482	0	0	44
M	20	ALLI Dele		Tottenham Hotspur FC (ENG)	364	1	0	30
	21	LOFTUS-CHEEK Ruben		Chelsea FC (ENG)	274	0	0	8
	9	KANE Harry (C)		Tottenham Hotspur FC (ENG)	573	6	0	30
õ	10	STERLING Raheem		Manchester City FC (ENG)	454	0	1	44
FORWARDS	11	VARDY Jamie		Leicester City FC (ENG)	157	0	0	26
Ğ	14	WELBECK Danny		Arsenal FC (ENG)	11	0	0	40
	19	RASHFORD Marcus		Manchester United FC (ENG)	211	0	0	25
NUM = Squad Number; 🕸 = Clean Sheet(s); MINS = Minute(s) Played; G = Goal(s); A = Assist(s); CAPS = Appearance as of 16 th July 20								July 2018.





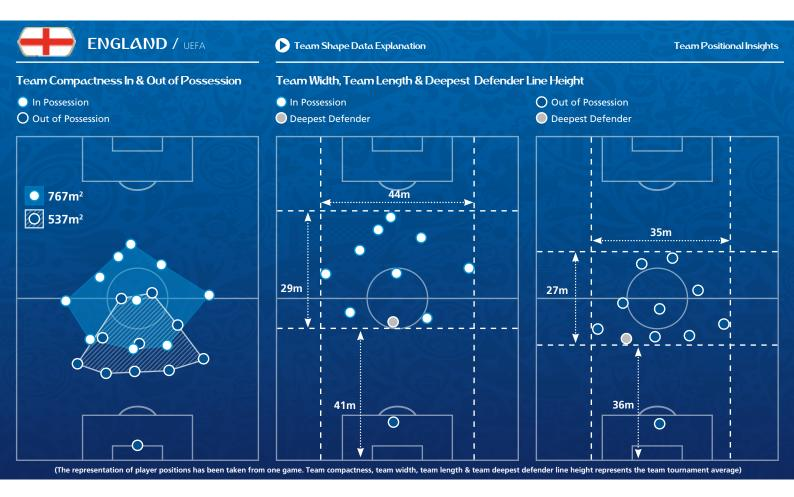
Shots



Goals Scored (Including Own Goals)

Total Goals 3 Open-Play Goals	Ø	Corners	4
12	\$ <u>\$</u> 8	Free Kicks	2
	~®	Penalties	3
	Ø	Throw-Ins	0

Average Possession



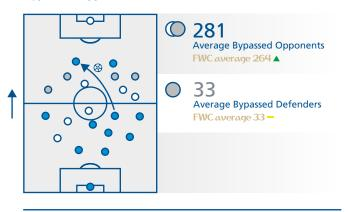
 ⊗
 86%

 Pass Accuracy

 FWC average 82% ▲

519 Total Average Number of Passes FWC average 465 ▲

Bypassed Opponents and Defenders

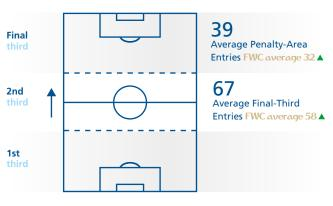


Goalkeeper Passes and Accuracy

Pass Accuracy

FWC average 68%

Final-Third and Penalty-Area Entries



Number of Zone 5 (>25km/h) Activities

FWC average
330▲

Distance Covered Above 25km/h

92,229 m

335

FWC average 2,026 m ▲

34

FWC average 28

Total Distance Covered

Distance Covered Above 20km/h

9 106,986 m





97,801 m

FWC average 7,554 m ▲

FWC average

104,662 m 🔺



	NUM	NAME		CLUB (COUNTRY)	MINS	G	Α	CAPS
PERS	1	LLORIS Hugo (C)	222	Tottenham Hotspur FC (ENG)	540	0	0	104
GOALKEEPERS	16	MANDANDA Steve	۵,	Olympique Marseille (FRA)	90	0	0	28
GOA	23	AREOLA Alphonse		Paris Saint-Germain FC (FRA)	0	0	0	0
	2	PAVARD Benjamin		VfB Stuttgart (GER)	540	1	0	12
	3	KIMPEMBE Presnel		Paris Saint-Germain FC (FRA)	90	0	0	3
s	4	VARANE Raphael (C)		Real Madrid CF (ESP)	630	1	0	49
DEFENDERS	5	UMTITI Samuel		FC Barcelona (ESP)	540	1	0	25
DEFEN	17	RAMI Adil		Olympique Marseille (FRA)	0	0	0	35
-	19	SIDIBE Djibril		AS Monaco (FRA)	90	0	0	18
	21	HERNANDEZ Lucas		Atletico Madrid (ESP)	590	0	2	12
	22	MENDY Benjamin		Manchester City FC (ENG)	40	0	0	8
-	6	POGBA Paul		Manchester United FC (ENG)	539	1	0	60
DERS	12	TOLISSO Corentin		FC Bayern München (GER)	194	0	1	14
MIDFIELDERS	13	KANTE Ngolo		Chelsea FC (ENG)	595	0	0	31
ШШ	14	MATUIDI Blaise		Juventus FC (ITA)	336	0	0	72
	15	NZONZI Steven		Sevilla FC (ESP)	141	0	0	9
	7	GRIEZMANN Antoine		Atletico Madrid (ESP)	570	4	2	61
s	8	LEMAR Thomas		AS Monaco (FRA)	90	0	0	13
ARD	9	GIROUD Olivier		Chelsea FC (ENG)	546	0	1	81
FORWARDS	10	MBAPPE Kylian		Paris Saint-Germain FC (FRA)	534	4	0	22
-	11	DEMBELE Ousmane		FC Barcelona (ESP)	165	0	0	16
	18	FEKIR Nabil		Olympique Lyon (FRA)	69	0	0	18
	20	THAUVIN Florian		Olympique Marseille (FRA)	1	0	0	5
I	NUM = Squad Number, 📚 = Clean Sheet(s); MINS = Minute(s) Played; G = Goal(s); A = Assist(s); CAPS = Appearance as of 16 th July 2018.							





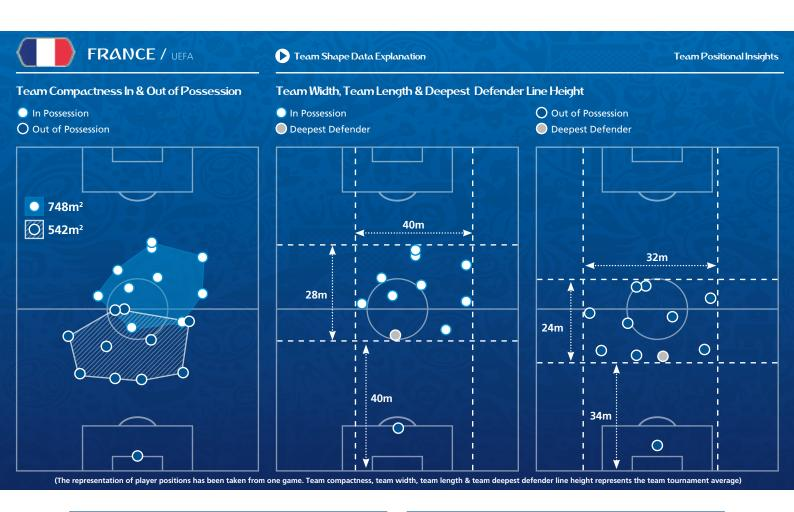
Shots



Goals Scored (Including Own Goals)

® ⁄	Corners	1
4J&	Free Kicks	1
~®	Penalties	3
Ø	Throw-Ins	0
	8 8 8 8 8 8 8 8 8 9 8 9 8 9 8 9 8 9 8 9	 Free Kicks Penalties

Average Possession

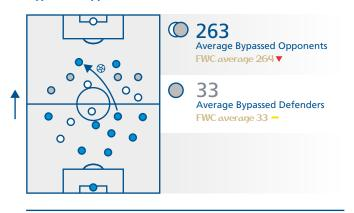


1 83%

Pass Accuracy FWC average 82%



Bypassed Opponents and Defenders



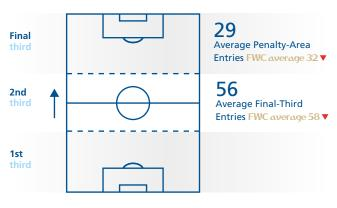
Goalkeeper Passes and Accuracy

∕⊗ 68% Pass Accuracy

26 Number of Passes FWC average 28 **v**

FWC average 68% -

Final-Third and Penalty-Area Entries



Number of Zone 5 (>25km/h) Activities

	FWC average
	330 🔻

Distance Covered Above 25km/h

92,007 m

316

FWC average 2.026 m







Distance Covered Above 20km/h

97,096 m

FWC average 7.554m

FWC average

104,662 m **v**



	NUM	NAME	CLUB (COUNTRY)	MINS	G	Α	CAPS
GOALKEEPERS	1	NEUER Manuel (C)	FC Bayern München (GER)	270	0	0	79
LKEE	12	TRAPP Kevin	Paris Saint-Germain FC (FRA)	0	0	0	3
GOA	22	TER STEGEN Marc-Andre	FC Barcelona (ESP)	0	0	0	20
	2	PLATTENHARDT Marvin	Hertha BSC (GER)	79	0	0	7
	3	HECTOR Jonas	1. FC Köln (GER)	165	0	0	40
s	4	GINTER Matthias	VfL Borussia Mönchengladbach (GER)	0	0	0	18
DER	5	HUMMELS Mats	FC Bayern München (GER)	180	0	0	66
DEFENDERS	15	SUELE Niklas	FC Bayern München (GER)	90	0	0	12
	16	RUEDIGER Antonio	Chelsea FC (ENG)	90	0	0	25
	17	BOATENG Jerome	FC Bayern München (GER)	172	0	0	73
	18	KIMMICH Joshua	FC Bayern München (GER)	270	0	0	32
	6	KHEDIRA Sami	Juventus FC (ITA)	118	0	0	77
	7	DRAXLER Julian	Paris Saint-Germain FC (FRA)	135	0	0	46
S	8	KROOS Toni	Real Madrid CF (ESP)	270	1	0	86
MIDFIELDERS	10	OEZIL Mesut	Arsenal FC (ENG)	180	0	0	92
IDFIE	13	MUELLER Thomas	FC Bayern München (GER)	207	0	0	94
Σ	14	GORETZKA Leon	FC Schalke 04 (GER)	63	0	0	16
	19	RUDY Sebastian	FC Bayern München (GER)	31	0	0	26
	20	BRANDT Julian	Bayer 04 Leverkusen (GER)	19	0	0	19
	21	GUENDOGAN Ilkay	Manchester City FC (ENG)	59	0	0	27
SDS	9	WERNER Timo	RB Leipzig (GER)	266	0	0	17
FORWARDS	11	REUS Marco	Borussia Dortmund (GER)	210	1	1	34
FOR	23	GOMEZ Mario	VfB Stuttgart (GER)	88	0	1	78

NUM = Squad Number; 🥸 = Clean Sheet(s); MINS = Minute(s) Played; G = Goal(s); A = Assist(s); CAPS = Appearance as of 16th July 2018.





Shots



Goals Scored (Including Own Goals)

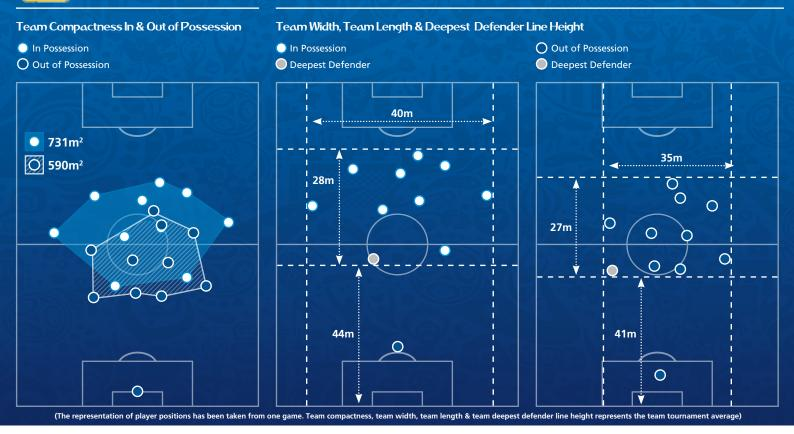
Total Goals 1 Open-Play Goals	9	Corners	0
2	N	Free Kicks	1
	<i>~,</i> ®)	Penalties	0
	<u></u>	Throw-Ins	0

Average Possession

GERMANY / UEFA

D Team Shape Data Explanation

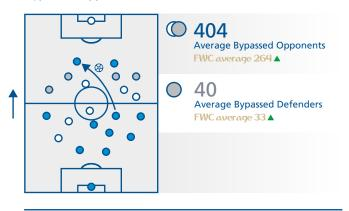




Team Passes and Accuracy



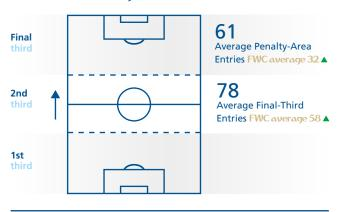
Bypassed Opponents and Defenders



Goalkeeper Passes and Accuracy



Final-Third and Penalty-Area Entries



Number of Zone 5 (>25km/h) Activities

[‡] 341	FWC average 330 ▲

Distance Covered Above 25km/h

1,887 m

FWC average 2,026 m▼





Distance Covered Above 20km/h





FWC average

104,662 m 🔺

#



		1					
	NUM	NAME	CLUB (COUNTRY)	MINS	G	Α	CAPS
GOALKEEPERS	1	HALLDORSSON Hannes	Randers FC (DEN)	270	0	0	52
LKEE	12	SCHRAM Frederik	Roskilde BK (DEN)	0	0	0	4
GOAI	13	RUNARSSON Runar	FC Nordsjaelland (DEN)	0	0	0	3
	2	SAEVARSSON Birkir	Valur Reykjavik (ISL)	270	0	0	82
	5	INGASON Sverrir	FC Rostov (RUS)	115	0	0	22
ERS	6	SIGURDSSON Ragnar	FC Rostov (RUS)	225	0	0	80
DEFENDERS	14	ARNASON Kari	Aberdeen FC (SCO)	180	0	0	69
DEF	15	EYJOLFSSON Holmar	Levski Sofia (BUL)	0	0	0	10
	18	MAGNUSSON Hordur	Bristol City FC (ENG)	270	0	0	19
	23	SKULASON Ari	KSC Lokeren (BEL)	17	0	0	58
	3	FRIDJONSSON Samuel	Valerenga IF (NOR)	0	0	0	4
	4	GUDMUNDSSON Albert	PSV Eindhoven (NED)	5	0	0	6
ERS	7	GUDMUNDSSON Johann	Burnley FC (ENG)	153	0	0	69
MIDFIELDERS	8	BJARNASON Birkir	Aston Villa FC (ENG)	269	0	0	70
ШD	10	SIGURDSSON Gylfi	Everton FC (ENG)	270	1	0	60
	16	SKULASON Olafur	Karabukspor (TUR)	0	0	0	36
	17	GUNNARSSON Aron (C)	Cardiff City FC (WAL)	253	0	0	80
	19	GISLASON Rurik	SV Sandhausen (GER)	117	0	0	49
	20	HALLFREDSSON Emil	Udinese Calcio (ITA)	180	0	0	66
	21	TRAUSTASON Arnor	Malmö FF (SWE)	1	0	0	20
SÖ	9	SIGURDARSON Bjorn	FC Rostov (RUS)	40	0	0	16
FORWARDS	11	FINNBOGASON Alfred	FC Augsburg (GER)	264	1	0	50
PO-	22	BODVARSSON Jon	Reading FC (ENG)	71	0	0	39

Goal Location



Shots

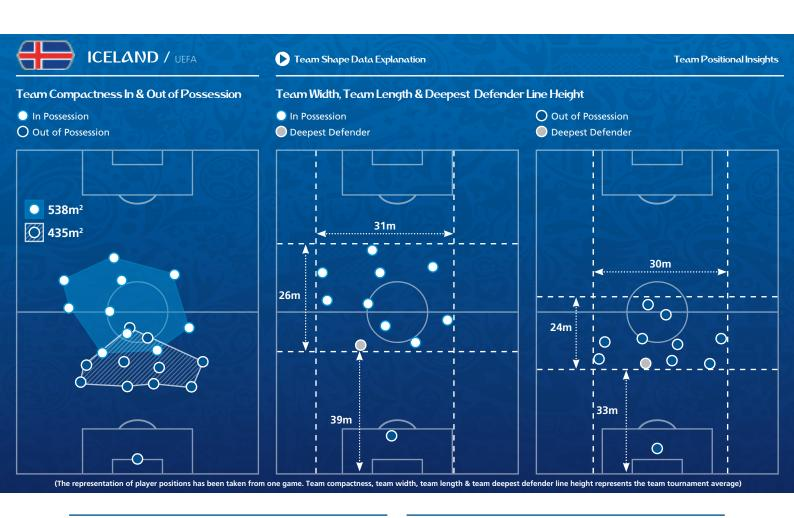


Goals Scored (Including Own Goals)

Total Goals 1 Open-Play Goals	9	Corners	0
2	\$ <u></u> 8	Free Kicks	0
	~ <u>@</u>	Penalties	1
1 Set-Play Goals	COS)	Throw-Ins	0

NUM = Squad Number; 📚 = Clean Sheet(s); MINS = Minute(s) Played; G = Goal(s); A = Assist(s); CAPS = Appearance as of 16th July 2018.

Average Possession

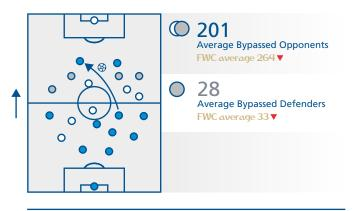


//[®] 70%

Pass Accuracy FWC average 82% ▼



Bypassed Opponents and Defenders



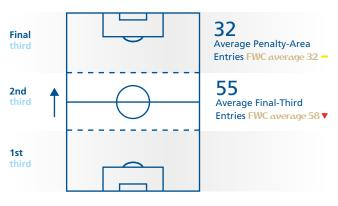
Goalkeeper Passes and Accuracy



29 Total Average Number of Passes FWC average 28

FWC average 68%▼

Final-Third and Penalty-Area Entries



Number of Zone 5 (>25km/h) Activities

	FWC average
	330▼

Distance Covered Above 25km/h

91,837 m

304

FWC average 2,026 m ▼



9 104,790 m



Distance Covered Above 20km/h

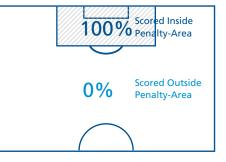
97,170 m

FWC average 7,554 m ▼



	NUM	NAME		CLUB (COUNTRY)	MINS	G	Α	CAPS
PERS	1	BEIRANVAND Ali	٩	Persepolis FC (IRN)	270	0	0	25
GOALKEEPERS	12	MAZAHERI Rashid		Zob Ahan Isfahan FC (IRN)	0	0	0	3
GOA	22	ABEDZADEH Amir		CS Maritimo (POR)	0	0	0	1
	3	HAJI SAFI Ehsan (C)		Olympiacos Piraeus FC (GRE)	215	0	0	97
	4	CHESHMI Roozbeh		Esteghlal Tehran FC (IRN)	90	0	0	10
s	5	MOHAMMADI Milad		FC Akhmat Grozny (RUS)	55	0	0	21
DEFENDERS	8	POURALIGANJI Morteza		AI Sadd SC (QAT)	270	0	0	30
EFEN	13	KHANZADEH Mohammad Reza		Padideh FC (IRN)	0	0	0	8
	15	MONTAZERI Pejman		Esteghlal Tehran FC (IRN)	0	0	0	46
	19	HOSSEINI Majid		Esteghlal Tehran FC (IRN)	189	0	0	4
	23	REZAEIAN Ramin		KV Oostende (BEL)	270	0	0	29
	2	TORABI Mahdi		Saipa Alborz FC (IRN)	0	0	0	16
ERS	6	EZATOLAHI Saeid		FK Amkar Perm (RUS)	166	0	0	27
MIDFIELDERS	7	SHOJAEI Masoud (C)		AEK Athens (GRE)	68	0	0	75
MID	9	EBRAHIMI Omid		Esteghlal Tehran FC (IRN)	261	0	0	32
	11	AMIRI Vahid		Persepolis FC (IRN)	266	0	0	39
	10	ANSARIFARD Karim		Olympiacos Piraeus FC (GRE)	178	1	0	67
s	14	GHODDOS Saman		IFK Östersund FK (SWE)	29	0	0	11
ARD	16	GHOOCHANNEJHAD Reza		SC Heerenveen (NED)	0	0	0	43
FORWARDS	17	TAREMI Mehdi		Al Gharafa SC (QAT)	202	0	0	29
ŭ.	18	JAHANBAKHSH Alireza		AZ Alkmaar (NED)	171	0	0	41
	20	AZMOUN Sardar		FC Rubin Kazan (RUS)	270	0	0	35
	21	DEJAGAH Ashkan		Nottingham Forest FC (ENG)	0	0	0	46
	NUM = So	quad Number; 🥸 = Clean Sheet(s); MINS = N	linute	e(s) Played; G = Goal(s); A = Assist(s); CA	NPS = Appe	arancea	as of 16 th	July 2018.

Goal Location



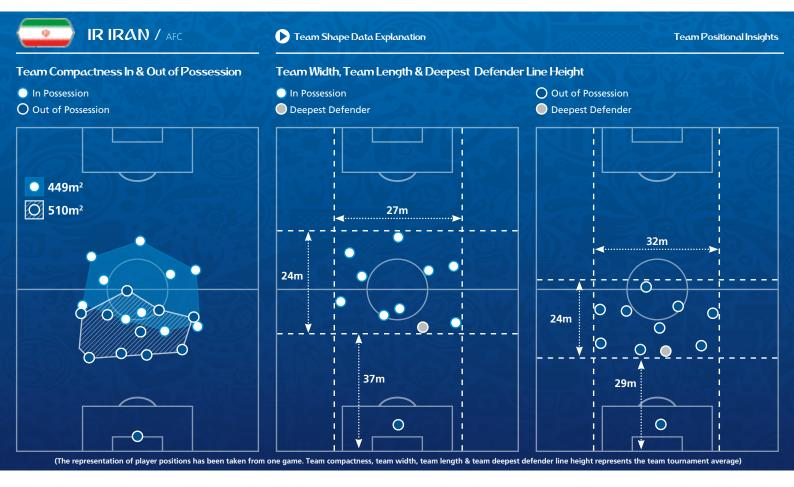
Shots



Goals Scored (Including Own Goals)

Total Goals	9	Corners	0
2	\$ <u>_</u> 8	Free Kicks	0
	<i>~</i> ,®)	Penalties	1
1 Set-Play Goals	ß	Throw-Ins	0

Average Possession



Bypassed Opponents and Defenders

64% *, B* Pass Accuracy FWC average 82% **v**

244 Total Average Number of Passes FWC average **465**

Goalkeeper Passes and Accuracy

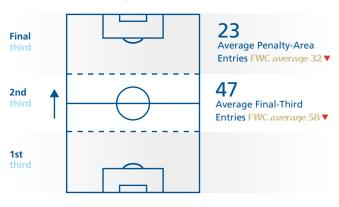


Pass Accuracy

FWC average 28 **v**

FWC average 68% **v**

Final-Third and Penalty-Area Entries



Number of Zone 5 (>25km/h) Activities

# 365	FWC average 330 🔺

Distance Covered Above 25km/h

2,250 m

FWC average 2,026 m 🔺



Total Distance Covered



Distance Covered Above 20km/h

9 8,200 m





	NUM	NAME	CLUB (COUNTRY)	MINS	G	Α	CAPS
PERS	1	KAWASHIMA Eiji (C)	FC Metz (FRA)	360	0	0	88
GOALKEEPERS	12	HIGASHIGUCHI Masaaki	Gamba Osaka (JPN)	0	0	0	5
GOAI	23	NAKAMURA Kosuke	Kashiwa Reysol (JPN)	0	0	0	4
	2	UEDA Naomichi	Kashima Antlers (JPN)	0	0	0	4
	3	SHOJI Gen	Kashima Antlers (JPN)	270	0	0	15
s	5	NAGATOMO Yuto	Galatasaray SK (TUR)	360	0	1	109
DEFENDERS	6	ENDO Wataru	Urawa Reds (JPN)	0	0	0	12
DEFEN	19	SAKAI Hiroki	Olympique Marseille (FRA)	360	0	0	47
	20	MAKINO Tomoaki	Urawa Reds (JPN)	90	0	0	33
	21	SAKAI Gotoku	Hamburger SV (GER)	90	0	0	42
	22	YOSHIDA Maya	Southampton FC (ENG)	360	0	0	86
	4	HONDA Keisuke	CF Pachuca (MEX)	47	1	1	98
S	7	SHIBASAKI Gaku	Getafe CF (ESP)	341	0	1	22
MIDFIELDERS	8	HARAGUCHI Genki	Fortuna Düsseldorf (GER)	246	1	0	36
IDFIE	10	KAGAWA Shinji	Borussia Dortmund (GER)	232	1	1	95
Σ	11	USAMI Takashi	Fortuna Düsseldorf (GER)	68	0	0	26
	14	INUI Takashi	SD Eibar (ESP)	292	2	1	31
	16	YAMAGUCHI Hotaru	Cerezo Osaka (JPN)	109	0	0	45
	17	HASEBE Makoto (C)	Eintracht Frankfurt (GER)	278	0	0	114
	18	OHSHIMA Ryota	Kawasaki Frontale (JPN)	0	0	0	5
SDS	9	OKAZAKI Shinji	Leicester City FC (ENG)	67	0	0	116
FORWARDS	13	MUTO Yoshinori	FSV Mainz 05 (GER)	82	0	0	24
Ğ	15	OSAKO Yuya	1. FC Köln (GER)	308	1	0	33
	NUM = So	quad Number; 🥸 = Clean Sheet(s); MINS =	Minute(s) Played; G = Goal(s); A = Assist(s);	CAPS = App	earance	as of 16 ^t	¹ July 2018





Shots

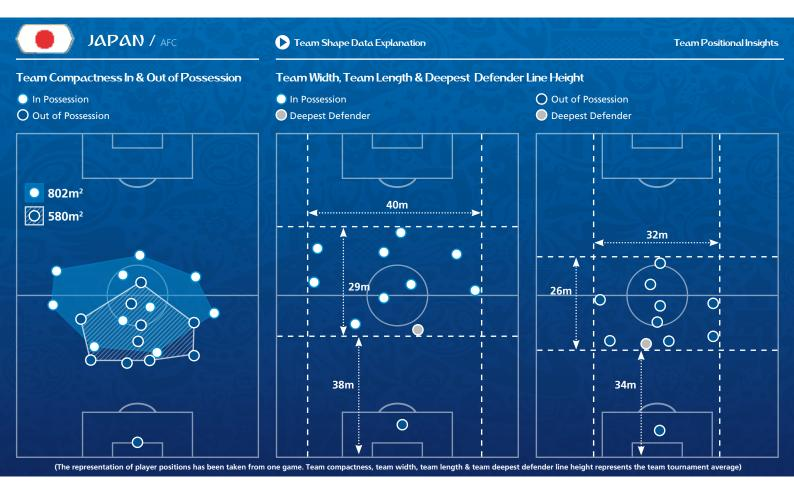


Goals Scored (Including Own Goals)

Total Goals	Corners	1
6	🖏 🛞 Free Kicks	0
	Penalties	1
2 Set-Play Goals	Throw-Ins	0

Average Possession

<u>52%</u>



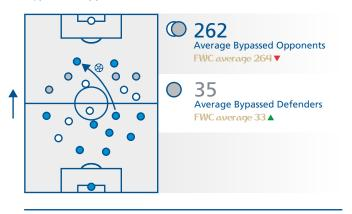
 №
 86%

 Pass Accuracy

 FWC average 82% ▲



Bypassed Opponents and Defenders

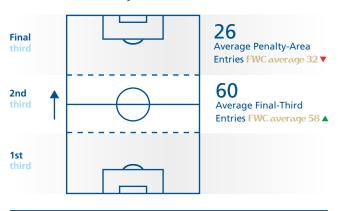


Goalkeeper Passes and Accuracy

⊪⊗ 69%

Pass Accuracy FWC average 68% ▲

Final-Third and Penalty-Area Entries



Number of Zone 5 (>25km/h) Activities

# 348	FWC average 330 ▲

Distance Covered Above 25km/h

92,293 m

FWC average 2,026 m ▲

26

FWC average 28 **v**

Total Distance Covered

9 104,425 m



Distance Covered Above 20km/h





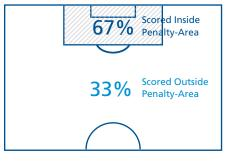
FWC average

104,662 m **V**



	NUM	NAME	CLUB (COUNTRY)	MINS	G	Α	CAPS
PERS	1	KIM Seunggyu	Vissel Kobe (JPN)	0	0	0	33
GOALKEEPERS	21	KIM Jinhyeon	Cerezo Osaka (JPN)	0	0	0	15
GOAI	23	JO Hyeonwoo 🔌	Daegu FC (KOR)	270	0	0	9
-	2	LEE Yong	Jeonbuk Hyundai (KOR)	270	0	0	31
	3	JUNG Seunghyun	Sagan Tosu FC (JPN)	0	0	0	6
	4	OH Bansuk	Jeju United (KOR)	0	0	0	2
ERS	5	YUN Youngsun	Seongnam FC (KOR)	90	0	0	7
DEFENDERS	6	PARK Jooho	Ulsan Hyundai FC (KOR)	28	0	0	37
B	12	KIM Minwoo	Sangju Sangmu FC (KOR)	146	0	0	22
	14	HONG Chul	Sangju Sangmu FC (KOR)	96	0	0	16
	19	KIM Younggwon	Guangzhou Evergrande FC (CHN)	270	1	0	56
	20	JANG Hyunsoo	FC Tokyo (JPN)	270	0	0	54
	22	GO Yohan	FC Seoul (KOR)	11	0	0	20
	8	JU Sejong	Asan Mugunghwa FC (KOR)	85	0	1	12
ŝ	10	LEE Seungwoo	Hellas Verona FC (ITA)	43	0	0	6
MIDFIELDERS	13	KOO Jacheol	FC Augsburg (GER)	129	0	0	70
DFIE	15	JUNG Wooyoung	Vissel Kobe (JPN)	127	0	0	32
Σ	16	KI Sungyueng (C)	Swansea City AFC (WAL)	180	0	0	104
	17	LEE Jaesung	Jeonbuk Hyundai (KOR)	270	0	1	38
	18	MOON Seonmin	Incheon United FC (KOR)	146	0	0	5
S	7	SON Heungmin (C)	Tottenham Hotspur FC (ENG)	270	2	0	70
FORWARDS	9	KIM Shinwook	Jeonbuk Hyundai (KOR)	66	0	0	51
ñ	11	HWANG Heechan	FC Red Bull Salzburg (AUT)	202	0	0	17

Goal Location



Shots

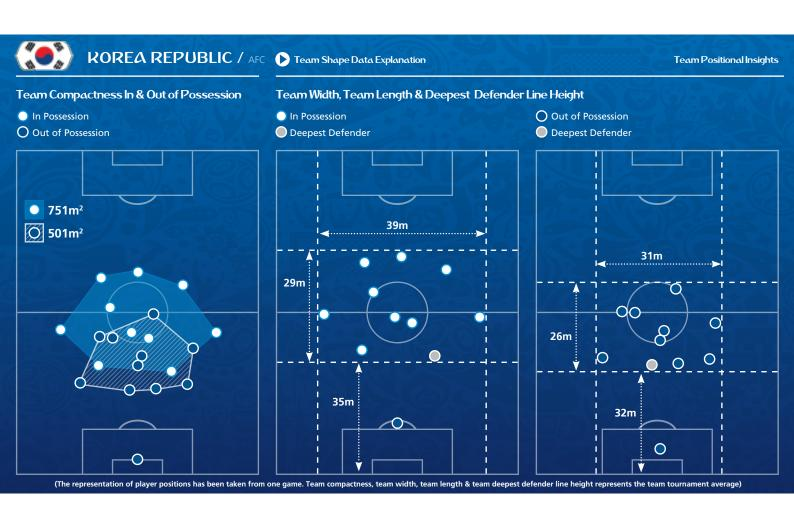


Goals Scored (Including Own Goals)

Total Goals 2 Open-Play Goals	Corners	1
3	Sree Kicks	0
	Penalties	0
1 Set-Play Goals	Throw-Ins	0

NUM = Squad Number; 🕸 = Clean Sheet(s); MINS = Minute(s) Played; G = Goal(s); A = Assist(s); CAPS = Appearance as of 16th July 2018.

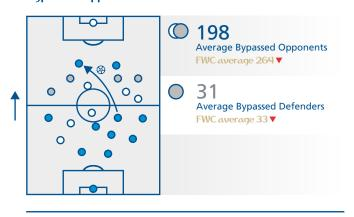
Average Possession



№ 79%
Pass Accuracy
FWC average 82% ▼

336 Total Average Number of Passes FWC average 465 ▼

Bypassed Opponents and Defenders

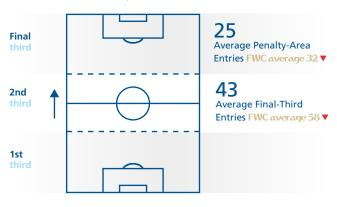


Goalkeeper Passes and Accuracy

⊮≫ 69%

Pass Accuracy FWC average 68%

Final-Third and Penalty-Area Entries



Number of Zone 5 (>25km/h) Activities

# 355	FWC average 330 ▲

Distance Covered Above 25km/h

92,167 m

FWC average 2,026 m ▲

27

FWC average 28 **v**

Total Distance Covered



Distance Covered Above 20km/h





FWC average

104,662 m 🔺



_	NUM	NAME	CLUB (COUNTRY)	MINS	G	Α	CAPS
GOALKEEPERS	1	CORONA Jose	Cruz Azul (MEX)	0	0	0	54
LKEE	12	TALAVERA Alfredo	Deportivo Toluca FC (MEX)	0	0	0	28
GOA	13	OCHOA Guillermo	Standard Liège (BEL)	360	0	0	98
	2	AYALA Hugo	Tigres UANL (MEX)	180	0	0	45
s	3	SALCEDO Carlos	Eintracht Frankfurt (GER)	360	0	0	25
DEFENDERS	4	MARQUEZ Rafael (C)	CF Atlas (MEX)	83	0	0	148
DEFEN	15	MORENO Hector	Real Sociedad (ESP)	270	0	0	95
-	16	HERRERA Hector	FC Porto (POR)	360	0	0	70
	21	ALVAREZ Edson	Club América (MEX)	267	0	0	17
	5	GUTIERREZ Erick	CF Pachuca (MEX)	0	0	0	8
	6	DOS SANTOS Jonathan	LA Galaxy (USA)	35	0	0	38
DERS	7	LAYUN Miguel	Sevilla FC (ESP)	314	0	0	68
MIDFIELDERS	10	DOS SANTOS Giovani	LA Galaxy (USA)	13	0	0	106
ШM	17	CORONA Jesus	FC Porto (POR)	34	0	0	38
	18	GUARDADO Andres (C)	Real Betis (ESP)	307	0	0	151
	20	AQUINO Javier	Tigres UANL (MEX)	0	0	0	53
	23	GALLARDO Jesus	Pumas UNAM (MEX)	335	0	0	27
SDS	8	FABIAN Marco	Eintracht Frankfurt (GER)	25	0	0	40
FORWARDS	9	JIMENEZ Raul	SL Benfica (POR)	54	0	0	65
5	11	VELA Carlos	Los Angeles FC (USA)	315	1	0	72
	14	HERNANDEZ Javier	West Ham United FC (ENG)	330	1	1	106
	19	PERALTA Oribe	Club América (MEX)	1	0	0	67
	22	LOZANO Hirving	PSV Eindhoven (NED)	317	1	1	32





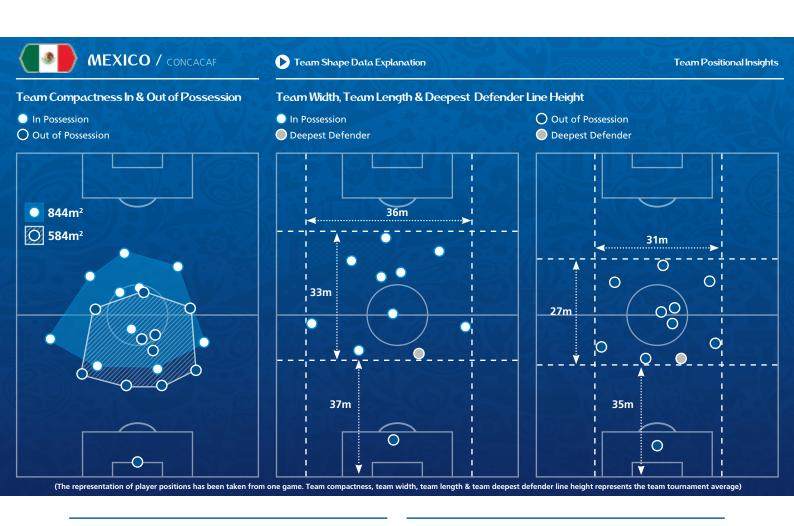
Shots 3.3 4.3 Average Shots on Target Number of per Goal Shots on 15.3 Target per Average Match Shots per Match 20.3 Shots per Goal

Goals Scored (Including Own Goals)

Total Goals 2 Open-Play Goals	Corners 0
3	See Kicks 0
	Penalties 1
1 Set-Play Goals	Throw-Ins 0

NUM = Squad Number; 💐 = Clean Sheet(s); MINS = Minute(s) Played; G = Goal(s); A = Assist(s); CAPS = Appearance as of 16th July 2018.

Average Possession

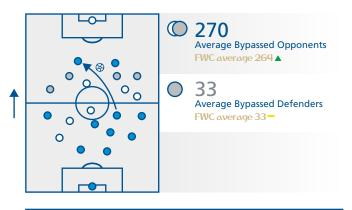


/ **85%**

Pass Accuracy FWC average 82% ▲



Bypassed Opponents and Defenders



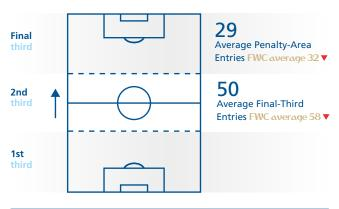
Goalkeeper Passes and Accuracy



29 Total Average Number of Passes FWC average 28

FWC average 68%

Final-Third and Penalty-Area Entries



Number of Zone 5 (>25km/h) Activities

# 306	FWC average 330 ▼

Distance Covered Above 25km/h

91,978 m

ŧ

FWC average 2,026 m▼

Total Distance Covered



FWC average 104,662 m ▼

Distance Covered Above 20km/h

96,970 m

FWC average 7,554 m▼



	NUM	NAME	CLUB (COUNTRY)	MINS	G	Α	CAPS
GOALKEEPERS	1	BOUNOU Yassine	Girona FC (ESP)	0	0	0	34
LKEE	12	EL KAJOUI Monir	CD Numancia (ESP)	270	0	0	36
GOA	22	TAGNAOUTI Ahmed	IRT Tanger (MAR)	0	0	0	5
	2	HAKIMI Achraf	Real Madrid CF (ESP)	270	0	0	15
s	3	MENDYL Hamza	Lille OSC (FRA)	0	0	0	16
DEFENDERS	4	DA COSTA Manuel	İstanbul Başakşehir FK (TUR)	188	0	0	30
DEFEN	5	BENATIA Mehdi (C)	Juventus FC (ITA)	180	0	0	62
-	6	SAISS Ghanem	Wolverhampton Wanderers FC (ENG)	180	0	0	28
	17	DIRAR Nabil	Fenerbahce SK (TUR)	180	0	0	40
	7	ZIYACH Hakim	AFC Ajax (NED)	265	0	0	21
S	8	EL AHMADI Karim	Feyenoord Rotterdam (NED)	266	0	0	55
MIDFIELDERS	10	BELHANDA Younes	Galatasaray SK (TUR)	228	0	0	53
IDFIE	11	FAJR Faycal	Getafe CF (ESP)	31	0	1	26
Σ	14	BOUSSOUFA Mbark (C)	Al Jazira (UAE)	270	0	0	64
	15	AIT BENNASSER Youssef	SM Caen (FRA)	0	0	0	14
	16	AMRABAT Noureddine	CD Leganés (ESP)	256	0	0	48
	18	HARIT Amine	FC Schalke 04 (GER)	82	0	0	8
	21	AMRABAT Sofyan	Feyenoord Rotterdam (NED)	14	0	0	7
	23	CARCELA Mehdi	Standard Liège (BEL)	15	0	0	22
s	9	EL KAABI Ayoub	RS Berkane (MAR)	97	0	0	5
FORWARDS	13	BOUTAIB Khalid	Yeni Malatyaspor (TUR)	142	1	0	22
ORW	19	EN NESYRI Youssef	Malaga CF (ESP)	18	1	0	17
<u>.</u>	20	BOUHADDOUZ Aziz	FC St. Pauli (GER)	18	0	0	17







Goals Scored (Including Own Goals)

Total Goals 1 Open-Play Goals	Corne	ers 1
2	🖏 🛞 Free I	Kicks 0
	🛞 Penal	ties 0
1 Set-Play Goals		v-Ins 0

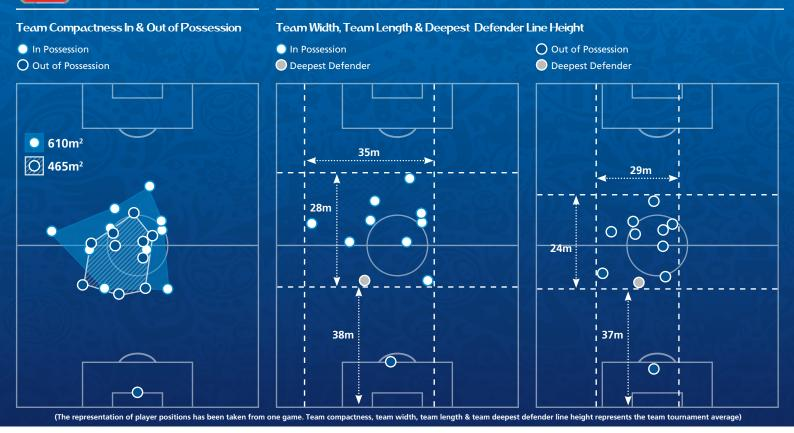
NUM = Squad Number; 🥸 = Clean Sheet(s); MINS = Minute(s) Played; G = Goal(s); A = Assist(s); CAPS = Appearance as of 16th July 2018.

Average Possession

MOROCCO / CAF

Team Shape Data Explanation





Team Passes and Accuracy

Bypassed Opponents and Defenders

0

0

0

()

 \bigcirc

230

24

Average Bypassed Opponents

Average Bypassed Defenders

FWC average 264 **v**

FWC average 33 V

/ 80% Pass Accuracy FWC average 82% **v**

0

C

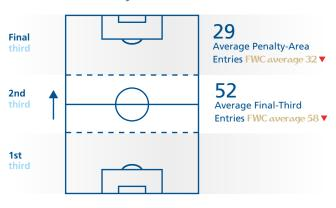
413 FWC average **465**

Goalkeeper Passes and Accuracy

∕,⊛ <mark>62%</mark>

Pass Accuracy FWC average 68% **v**

Final-Third and Penalty-Area Entries



24

FWC average 28 **v**

Number of Zone 5 (>25km/h) Activities

# 370	FWC average 330 ▲

Distance Covered Above 25km/h

92,407 m

FWC average 2,026 m 🔺

FWC average

104,662 m 🔺

Distance Covered Above 20km/h

98,700 m

Total Distance Covered

9106,483 m





	NUM	NAME	CLUB (COUNTRY)	MINS	G	Α	CAPS
GOALKEEPERS	1	EZENWA Ikechukwu	Enyimba FC (NGA)	0	0	0	24
LKEE	16	AKPEYI Daniel	Chippa United FC (RSA)	0	0	0	6
GOA	23	UZOHO Francis	Deportivo La Coruña (ESP)	270	0	0	9
	2	IDOWU Bryan	FK Amkar Perm (RUS)	225	0	0	8
	3	ECHIEJILE Elderson	Cercle Brugge (BEL)	0	0	0	59
s	5	EKONG William	Bursaspor (TUR)	270	0	0	24
DER	6	BALOGUN Leon	FSV Mainz 05 (GER)	270	0	0	22
DEFENDERS	12	SHEHU Abdullahi	Bursaspor (TUR)	90	0	0	16
	20	AWAZIEM Chidozie	FC Nantes (FRA)	0	0	0	3
	21	EBUEHI Tyronne	ADO Den Haag (NED)	45	0	0	8
	22	OMERUO Kenneth	Kasimpasa SK (TUR)	179	0	1	40
	4	NDIDI Wilfred	Leicester City FC (ENG)	270	0	0	20
ŝ	8	ETEBO Oghenekaro	UD Las Palmas (ESP)	269	0	0	15
MIDFIELDERS	10	MIKEL John Obi (C)	Tianjin Teda (CHN)	268	0	0	85
IDFI	15	OBI Joel	Torino FC (ITA)	0	0	0	17
2	17	ONAZI Ogenyi	Trabzonspor (TUR)	0	0	0	50
	19	OGU John	Hapoel Be'er Sheva FC (ISR)	0	0	0	19
5	7	MUSA Ahmed	CSKA Moscow (RUS)	207	2	0	73
ARD	9	IGHALO Odion	Changchun Yatai (CHN)	122	0	0	22
FORWARDS	11	MOSES Victor	Chelsea FC (ENG)	270	1	1	34
	13	NWANKWO Simeon	FC Crotone (ITA)	3	0	0	4
	14	IHEANACHO Kelechi	Leicester City FC (ENG)	148	0	0	20
	18	IWOBI Alex	Arsenal FC (ENG)	64	0	0	21

NUM = Squad Number; 🥸 = Clean Sheet(s); MINS = Minute(s) Played; G = Goal(s); A = Assist(s); CAPS = Appearance as of 16th July 2018.





Shots



Goals Scored (Including Own Goals)

Total Goals 2 Open-Play Goals	® ⁄	Corners	0
3	N	Free Kicks	0
	~ <u>@</u>	Penalties	1
1 Set-Play Goals	(O)	Throw-Ins	0

Average Possession

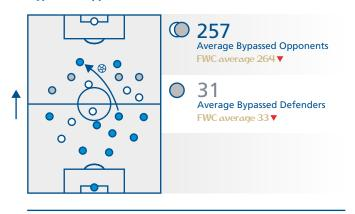


» 77%

Pass Accuracy FWC average 82% ▼



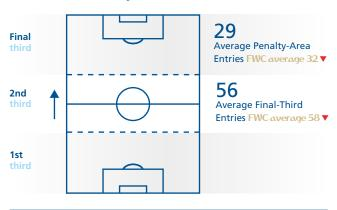
Bypassed Opponents and Defenders



Goalkeeper Passes and Accuracy



Final-Third and Penalty-Area Entries



Number of Zone 5 (>25km/h) Activities

3	FWC average 330 ▼

Distance Covered Above 20km/h



Total Distance Covered

99,343 m

FWC average 7,554 m▼

FWC average

104,662 m **v**

31

92,013 m

Distance Covered Above 25km/h

FWC average 2,026 m ▼

21

Number of Passes

FWC average 28 **v**



_	NUM	NAME	CLUB (COUNTRY)	MINS	G	Α	CAPS
PERS	1	PENEDO Jaime	Dinamo Bucharest (ROU)	270	0	0	134
GOALKEEPERS	12	CALDERON Jose	Chorrillo FC (PAN)	0	0	0	32
GOA	22	RODRIGUEZ Alex	San Francisco FC (PAN)	0	0	0	6
	2	MURILLO Michael	New York Red Bulls (USA)	180	0	0	24
	3	CUMMINGS Harold	San Jose Earthquakes (USA)	45	0	0	48
s	4	ESCOBAR Fidel	New York Red Bulls (USA)	270	0	0	26
DEFENDERS	5	TORRES Roman (C)	Seattle Sounders FC (USA)	236	0	0	111
EFEN	13	MACHADO Adolfo	Houston Dynamo (USA)	90	0	0	77
	15	DAVIS Eric	DAC Dunajska Streda (SVK)	180	0	0	40
	17	OVALLE Luis	CD Olimpia (HON)	90	0	0	26
	23	BALOY Felipe	CSD Municipal (GUA)	21	1	0	101
	6	GOMEZ Gabriel	Atlético Bucaramanga (COL)	249	0	0	145
ŝ	8	BARCENAS Edgar	Cafetaleros de Tapachula (MEX)	222	0	0	32
MIDFIELDERS	11	COOPER Armando	Club Universidad de Chile (CHI)	180	0	0	99
IDFIE	14	PIMENTEL Valentin	Plaza Amador (PAN)	0	0	0	23
Σ	19	AVILA Ricardo	KAA Gent (BEL)	109	0	1	7
	20	GODOY Anibal	San Jose Earthquakes (USA)	242	0	0	91
	21	RODRIGUEZ Jose Luis	KAA Gent (BEL)	243	0	0	5
SDS	7	PEREZ Blas	CSD Municipal (GUA)	163	0	0	119
FORWARDS	9	TORRES Gabriel	CD Huachipato (CHI)	72	0	0	74
Ğ	10	DIAZ Ismael	Deportivo La Coruña (ESP)	27	0	0	9
	16	ARROYO Abdiel	LD Alajuelense (CRC)	30	0	0	35
	18	TEJADA Luis	Sport Boys (PER)	51	0	0	106





Shots

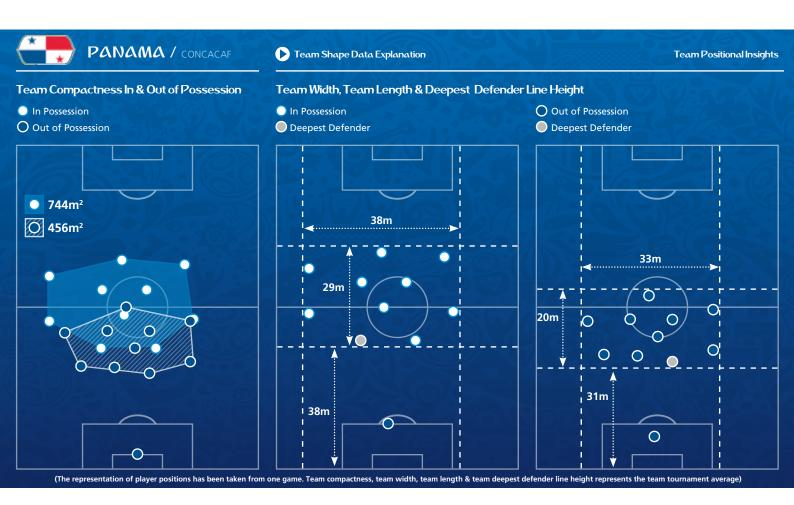


Goals Scored (Including Own Goals)

Total Goals 1 Open-Play Goals	9	Corners	0
2	\$ <u></u> 8	Free Kicks	1
	~®	Penalties	0
	Ø	Throw-Ins	0

NUM = Squad Number; 📚 = Clean Sheet(s); MINS = Minute(s) Played; G = Goal(s); A = Assist(s); CAPS = Appearance as of 16th July 2018.

Average Possession



Bypassed Opponents and Defenders

0

0

0

 \bigcirc

 \bigcirc

226

27

Average Bypassed Opponents

Average Bypassed Defenders

FWC average 264 **v**

FWC average 33▼

1.00 80%

Pass Accuracy FWC average 82%▼

0

0



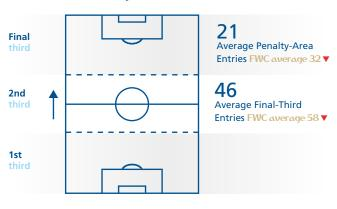
, Ø Pass Accuracy

FWC average 68%▼

42%

Final-Third and Penalty-Area Entries

Goalkeeper Passes and Accuracy



Number of Zone 5 (>25km/h) Activities

	FWC average
	330▼

Distance Covered Above 25km/h

303

91,897 m

FWC average

2.026 m

21

Number of Passes

FWC average 28 **v**

97,117 m

Total Distance Covered



Distance Covered Above 20km/h

96,953 m

FWC average 7.554m



	NUM	NAME	CLUB (COUNTRY)	MINS	G	Α	CAPS
PERS	1	GALLESE Pedro	CD Tiburones Rojos de Veracruz (MEX)	270	0	0	42
GOALKEEPERS	12	CACEDA Carlos	Deportivo Municipal (PER)	0	0	0	6
GOA	21	CARVALLO Jose	Universidad Técnica de Cajamarca (PER)	0	0	0	6
	2	RODRIGUEZ Alberto (C)	Atletico Junior (COL)	135	0	0	75
	3	CORZO Aldo	Universitario Lima (PER)	0	0	0	24
	4	SANTAMARIA Anderson	Puebla FC (MEX)	135	0	0	8
DEFENDERS	5	ARAUJO Miguel	Alianza Lima (PER)	0	0	0	8
EFEN	6	TRAUCO Miguel	CR Flamengo (BRA)	270	0	0	29
۵	15	RAMOS Christian	CD Tiburones Rojos de Veracruz (MEX)	270	0	0	73
	17	ADVINCULA Luis	Lobos BUAP (MEX)	270	0	0	68
	22	LOYOLA Nilson	FBC Melgar (PER)	0	0	0	3
	7	HURTADO Paolo	Vitoria Guimaraes (POR)	27	0	0	34
	8	CUEVA Christian	Sao Paulo FC (BRA)	262	0	0	48
	13	TAPIA Renato	Feyenoord Rotterdam (NED)	150	0	0	33
	14	POLO Andy	Portland Timbers (USA)	0	0	0	17
	16	CARTAGENA Wilder	CD Tiburones Rojos de Veracruz (MEX)	11	0	0	4
	19	YOTUN Yoshimar	Orlando City SC (USA)	180	0	0	76
	23	AQUINO Pedro	Lobos BUAP (MEX)	138	0	0	16
	9	GUERRERO Paolo (C)	CR Flamengo (BRA)	208	1	1	92
ßDS	10	FARFAN Jefferson	FC Lokomotiv Moscow (RUS)	130	0	0	86
FORWARDS	11	RUIDIAZ Raul	CA Monarcas Morelia (MEX)	13	0	0	32
Ğ	18	CARRILLO Andre	Watford FC (ENG)	259	1	0	49
	20	FLORES Edison	Aalborg BK (DEN)	242	0	0	32
	NUM = S	quad Number; 🕸 = Clean Sheet(s); MIN	S = Minute(s) Played; G = Goal(s); A = Assist(s); CAPS =	Appeara	nce as o	of 16 th J	uly 2018.





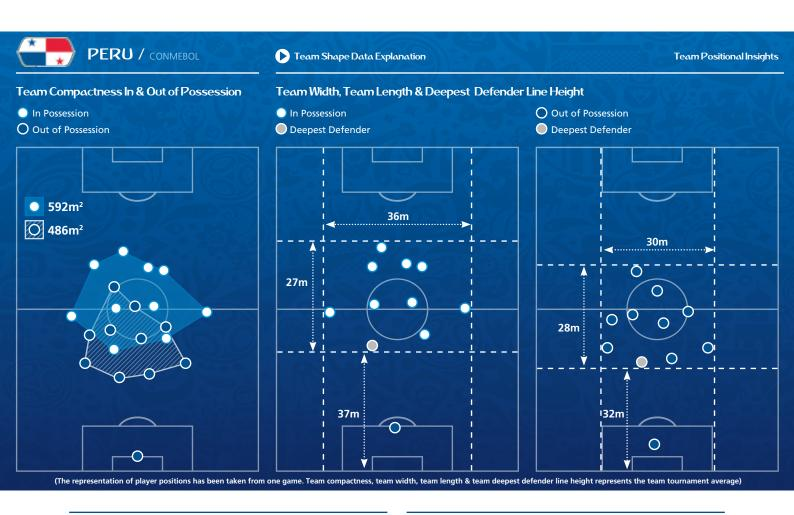
Shots



Goals Scored (Including Own Goals)

Total Goals 2 Open-Play Goals	Corners	0
2	🖏 🛞 Free Kicks	0
	Penalties	0
0 Set-Play Goals	Contract Throw-Ins	0

Average Possession



Pass Accuracy FWC average 82% – 473 Total Average Number of Passes FWC average 465 Goalkeeper Passes and Accuracy

Pass Accuracy

FWC average 68%▼

Final-Third and Penalty-Area Entries

Final third 27 Average Penalty-Area Entries FWC average 32 ▼ 2nd third ↑ 50 Average Final-Third Entries FWC average 58 ▼ 1st

27

Total Average Number of Passes

FWC average 28 **v**

Number of Zone 5 (>25km/h) Activities

# 327	FWC average
	330▼

Distance Covered Above 25km/h



C 284 Average Bypassed Opponents

Bypassed Opponents and Defenders

9 102,277 m

FWC average 104,662 m ▼

Distance Covered Above 20km/h



Total Distance Covered





	NUM	NAME		CLUB (COUNTRY)	MINS	G	Α	CAPS
PERS	1	SZCZESNY Wojciech		Juventus FC (ITA)	180	0	0	37
KE	12	BIALKOWSKI Bartosz		Ipswich Town FC (ENG)	0	0	0	1
GOALKEEPERS	22	FABIANSKI Lukasz	۵	Swansea City AFC (WAL)	90	0	0	46
-	2	PAZDAN Michal		Legia Warsaw (POL)	170	0	0	35
	3	JEDRZEJCZYK Artur		Legia Warsaw (POL)	90	0	0	37
ERS	4	CIONEK Thiago		SPAL Ferrara (ITA)	90	0	0	20
DEFENDERS	5	BEDNAREK Jan		Southampton FC (ENG)	225	1	0	6
ä	15	GLIK Kamil		AS Monaco (FRA)	100	0	0	60
	18	BERESZYNSKI Bartosz		UC Sampdoria (ITA)	169	0	0	11
_	20	PISZCZEK Lukasz		Borussia Dortmund (GER)	173	0	0	65
	6	GORALSKI Jacek		PFC Ludogorets Razgrad (BUL)	180	0	0	7
	8	LINETTY Karol		UC Sampdoria (ITA)	0	0	0	20
	10	KRYCHOWIAK Grzegorz		West Bromwich Albion FC (ENG)	270	1	0	54
DERS	11	GROSICKI Kamil		Hull City FC (ENG)	213	0	1	60
MIDFIELDERS	13	RYBUS Maciej		FC Lokomotiv Moscow (RUS)	180	0	0	53
ШШ	16	BLASZCZYKOWSKI Jakub		VfL Wolfsburg (GER)	45	0	0	100
	17	PESZKO Slawomir		Lechia Gdansk (POL)	11	0	0	44
	19	ZIELINSKI Piotr		SSC Napoli (ITA)	259	0	0	36
	21	KURZAWA Rafal		Gornik Zabrze (POL)	79	0	1	4
-	7	MILIK Arkadiusz		SSC Napoli (ITA)	73	0	0	41
	9	LEWANDOWSKI Robert (C)		FC Bayern München (GER)	270	0	0	98
	14	TEODORCZYK Lukasz		RSC Anderlecht (BEL)	29	0	0	19
	23	KOWNACKI Dawid		UC Sampdoria (ITA)	74	0	0	4
I	NUM = Squad Number; 📚 = Clean Sheet(s); MINS = Minute(s) Played; G = Goal(s); A = Assist(s); CAPS = Appearance as of 16 th July 2018.							

Goal Location



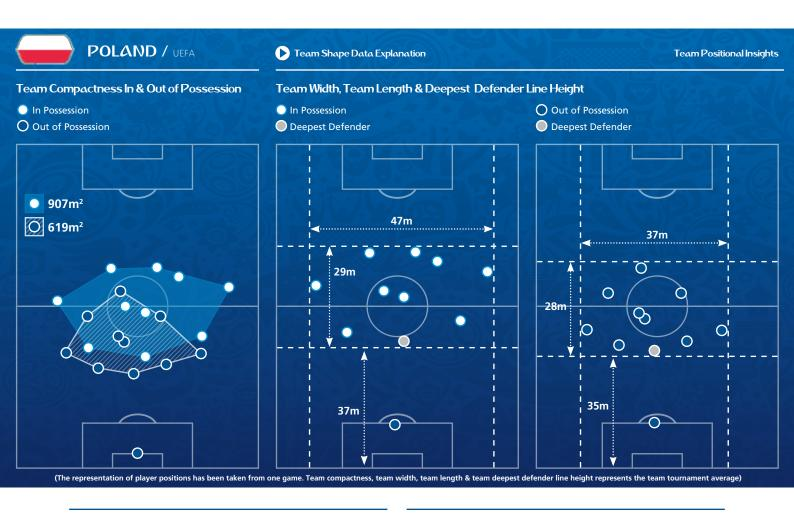
Shots



Goals Scored (Including Own Goals)

Total Goals 0 Open-Play Goals	9	Corners	0
2	\$ <u></u> 8	Free Kicks	2
	~ <u>@</u>	Penalties	0
2 Set-Play Goals	<u></u>	Throw-Ins	0

Average Possession



[®] 83%

Pass Accuracy

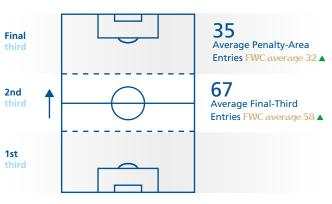
FWC average 82%▲

500 Total Average Number of Passes FWC average 465▲ Goalkeeper Passes and Accuracy

Pass Accuracy

FWC average 68%

Final-Third and Penalty-Area Entries



FWC average 28-

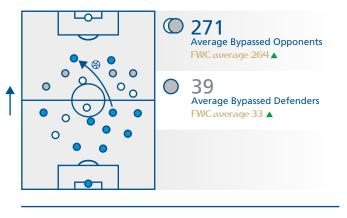
2,026 m 🔺

Number of Zone 5 (>25km/h) Activities

# 313	FWC average
	330▼

Distance Covered Above 25km/h

Bypassed Opponents and Defenders



Total Distance Covered



Distance Covered Above 20km/h





FWC average

104.662 m



	NUM	NAME	CLUB (COUNTRY)	MINS	G	Α	CAPS
GOALKEEPERS	1	RUI PATRICIO	Sporting CP (POR)	360	0	0	73
LKEE	12	ANTHONY LOPES	Olympique Lyon (FRA)	0	0	0	7
GOA	22	BETO	Goztepe SK (TUR)	0	0	0	14
	2	BRUNO ALVES	Rangers FC (SCO)	0	0	0	96
	3	PEPE	Besiktas JK (TUR)	360	1	0	99
s	5	RAPHAEL GUERREIRO	Borussia Dortmund (GER)	360	0	1	28
DEFENDERS	6	JOSE FONTE	Dalian Yifang FC (CHN)	360	0	0	35
EFEN	13	RUBEN DIAS	SL Benfica (POR)	0	0	0	1
	15	RICARDO	FC Porto (POR)	90	0	0	5
	19	MARIO RUI	SSC Napoli (ITA)	0	0	0	4
	21	CEDRIC	Southampton FC (ENG)	270	0	0	32
	4	MANUEL FERNANDES	FC Lokomotiv Moscow (RUS)	6	0	0	15
	8	JOAO MOUTINHO	AS Monaco (FRA)	185	0	1	113
ERS	10	JOAO MARIO	West Ham United FC (ENG)	260	0	0	40
MIDFIELDERS	11	BERNARDO SILVA	Manchester City FC (ENG)	238	0	0	29
MID	14	WILLIAM	Sporting CP (POR)	360	0	0	47
	16	BRUNO FERNANDES	Sporting CP (POR)	88	0	0	8
	23	ADRIEN SILVA	Leicester City FC (ENG)	156	0	1	27
	7	CRISTIANO RONALDO (C)	Real Madrid CF (ESP)	360	4	0	154
SDS	9	ANDRE SILVA	AC Milan (ITA)	115	0	0	25
FORWARDS	17	GONCALO GUEDES	Valencia CF (ESP)	245	0	1	14
2	18	GELSON MARTINS	Sporting CP (POR)	31	0	0	19
	20	RICARDO QUARESMA	Besiktas JK (TUR)	116	1	0	80
							1.1.2010





Shots

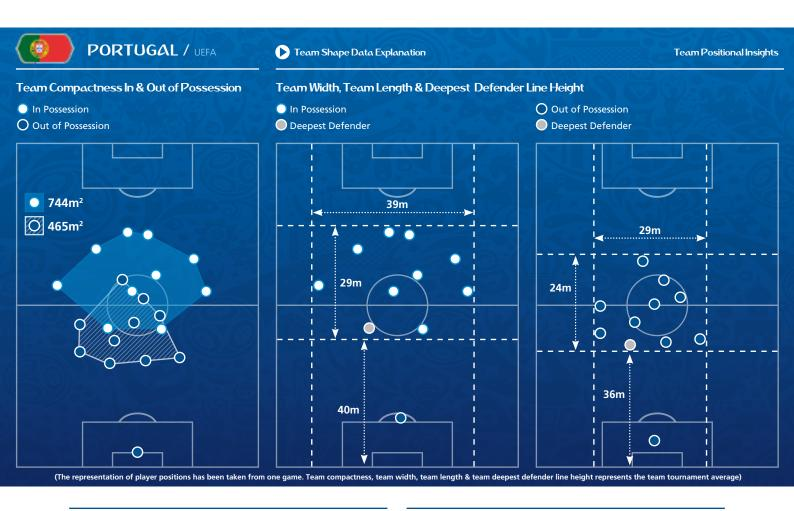


Goals Scored (Including Own Goals)

Total Goals	Corners 2
6	See Free Kicks 1
	Penalties 1
4 Set-Play Goals	Throw-Ins 0

NUM = Squad Number; 📚 = Clean Sheet(s); MINS = Minute(s) Played; G = Goal(s); A = Assist(s); CAPS = Appearance as of 16th July 2018.

Average Possession



Bypassed Opponents and Defenders

0 0

0

 497 Total Average Number of Passes FWC average 465▲

Average Bypassed Opponents

Average Bypassed Defenders

FWC average 264

FWC average 33 -

Goalkeeper Passes and Accuracy

Pass Accuracy FWC average 68%

/.🛞

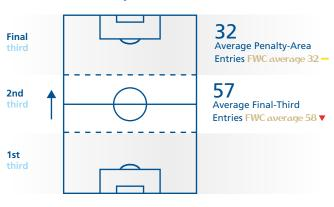
72%

Final-Third and Penalty-Area Entries

25 Total Average Number of Passes FWC average 28 ▼

FWC

average 2,026 m▼



Number of Zone 5 (>25km/h) Activities

# 304	FWC average
	330▼

Distance Covered Above 25km/h

Total Distance Covered

0



© 299

33

 \bigcirc

Distance Covered Above 20km/h

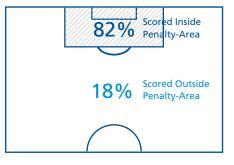
96,853 m





			1					
	NUM	NAME		CLUB (COUNTRY)	MINS	G	Α	CAPS
PERS	1	AKINFEEV Igor (C)	2	CSKA Moscow (RUS)	510	0	0	111
GOALKEEPERS	12	LUNEV Andrei		FC Zenit St. Petersburg (RUS)	0	0	0	3
GOA	20	GABULOV Vladimir		Club Brugge KV (BEL)	0	0	0	10
	2	MARIO FERNANDES		CSKA Moscow (RUS)	472	1	1	10
	3	KUTEPOV Ilya		FC Spartak Moscow (RUS)	510	0	1	12
ß	4	IGNASHEVICH Sergey		CSKA Moscow (RUS)	510	0	0	127
DEFENDERS	5	SEMENOV Andrey		FC Akhmat Grozny (RUS)	0	0	0	6
B	13	KUDRIASHOV Fedor		FC Rubin Kazan (RUS)	334	0	0	23
	14	GRANAT Vladimir		FC Rubin Kazan (RUS)	75	0	0	13
	23	SMOLNIKOV Igor		FC Zenit St. Petersburg (RUS)	36	0	0	28
	6	CHERYSHEV Denis		Villarreal CF (ESP)	304	4	0	16
	7	KUZIAEV Daler		FC Zenit St. Petersburg (RUS)	304	0	0	11
	8	GAZINSKY lury		FC Krasnodar (RUS)	266	1	0	10
	9	DZAGOEV Alan		CSKA Moscow (RUS)	42	0	1	59
DERS	11	ZOBNIN Roman		FC Spartak Moscow (RUS)	510	0	1	17
MIDFIELDERS	15	MIRANCHUK Alexey		FC Lokomotiv Moscow (RUS)	60	0	0	19
ШM	16	MIRANCHUK Anton		FC Lokomotiv Moscow (RUS)	0	0	0	6
	17	GOLOVIN Aleksandr		CSKA Moscow (RUS)	402	1	2	23
	18	ZHIRKOV Yury		FC Zenit St. Petersburg (RUS)	221	0	0	87
	19	SAMEDOV Alexander		FC Spartak Moscow (RUS)	359	0	0	53
	21	EROKHIN Aleksandr		FC Zenit St. Petersburg (RUS)	89	0	0	19
ŠÖ	10	SMOLOV Fedor		FC Krasnodar (RUS)	219	0	0	37
FORWARDS	22	DZYUBA Artem		FC Arsenal Tula (RUS)	333	3	2	28
8	NUM = S	quad Number; 🕸 = Clean Sheet(s);	MINS = N	/linute(s) Played; G = Goal(s); A = Assist(s); C	APS = Appe	earance	as of 16 th	July 2018.





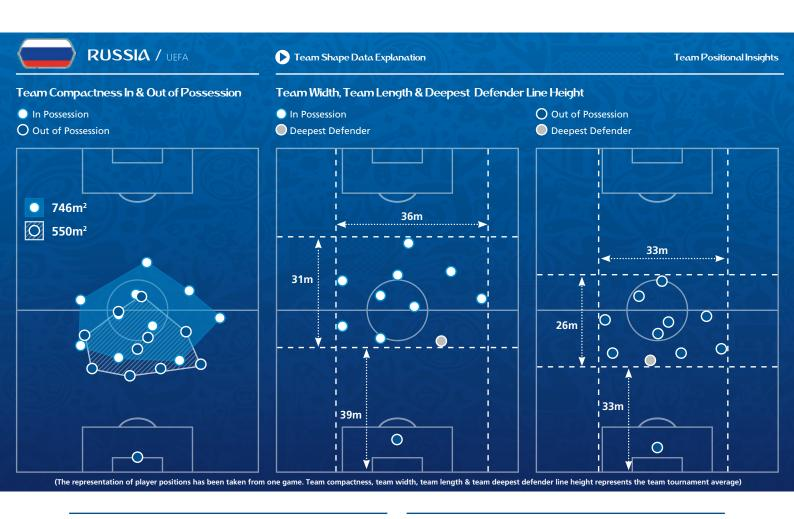
Shots



Goals Scored (Including Own Goals)

Total Goals 6 Open-Play Goals	9	Corners	0
11	\$J\\$	Free Kicks	4
	~®	Penalties	1
5 Set-Play Goals	<u></u>	Throw-Ins	0

Average Possession



75% 1 🛞 Pass Accuracy FWC average 82% **V**

O 0

352 FWC average 465 🔻

Goalkeeper Passes and Accuracy

50% / 🛞 Pass Accuracy

FWC average 68% V

Final-Third and Penalty-Area Entries

31 Final Average Penalty-Area Entries FWC average 32 V 62 2nd Average Final-Third Entries FWC average 58 1st

26

FWC average 28 **v**

Number of Zone 5 (>25km/h) Activities

# 350	FWC
	average
	330 🔺

Distance Covered Above 25km/h

FWC **92,066** m average 2,026 m 🔺

© 224 Average Bypassed Opponents FWC average 264 V

0

0

 \bigcirc

Bypassed Opponents and Defenders

35 Average Bypassed Defenders

FWC average 33

Total Distance Covered



Distance Covered Above 20km/h





FWC average

104,662 m 🔺



	NUM	NAME	CLUB (COUNTRY)	MINS	G	Α	CAPS
PERS	1	ABDULLAH ALMUAIOUF	Al Hilal SFC (KSA)	90	0	0	9
GOALKEEPERS	21	YASSER ALMOSAILEM	Al Ahli SC (KSA)	90	0	0	33
GOA	22	MOHAMMED ALOWAIS	Al Ahli SC (KSA)	90	0	0	7
	2	MANSOUR ALHARBI	Al Ahli SC (KSA)	0	0	0	39
	3	OSAMA HAWSAWI (C)	Al Hilal SFC (KSA)	270	0	0	138
ERS	4	ALI ALBULAYHI	Al Hilal SFC (KSA)	90	0	0	5
DEFENDERS	5	OMAR HAWSAWI	Al Nassr FC (KSA)	90	0	0	41
١ B	6	MOHAMMED ALBURAYK	Al Hilal SFC (KSA)	270	0	0	12
	13	YASSER ALSHAHRANI	Al Hilal SFC (KSA)	270	0	0	38
	23	MOTAZ HAWSAWI	Al Ahli SC (KSA)	90	0	0	17
	7	SALMAN ALFARAJ	Al Hilal SFC (KSA)	270	1	0	42
	8	YAHIA ALSHEHRI	CD Leganés (ESP)	83	0	0	58
	9	HATAN BAHBRI	Al Shabab FC (KSA)	158	0	0	8
ş	11	ABDULMALEK ALKHAIBRI	Al Hilal SFC (KSA)	0	0	0	33
MIDFIELDERS	12	MOHAMED KANNO	Al Hilal SFC (KSA)	15	0	0	7
ID II	14	ABDULLAH OTAYF	Al Hilal SFC (KSA)	244	0	1	16
2	15	ABDULLAH ALKHAIBARI	Al Shabab FC (KSA)	0	0	0	5
	16	HUSSAIN ALMOQAHWI	Al Ahli SC (KSA)	136	0	0	18
	17	TAISEER ALJASSAM	Al Ahli SC (KSA)	134	0	0	134
	18	SALEM ALDAWSARI	Villarreal CF (ESP)	270	1	0	34
SÖS	10	MOHAMMED ALSAHLAWI	Al Nassr FC (KSA)	97	0	0	42
FORWARDS	19	FAHAD ALMUWALLAD	Levante UD (ESP)	183	0	0	48
ğ	20	MUHANNAD ASIRI	Al Ahli SC (KSA)	30	0	0	19





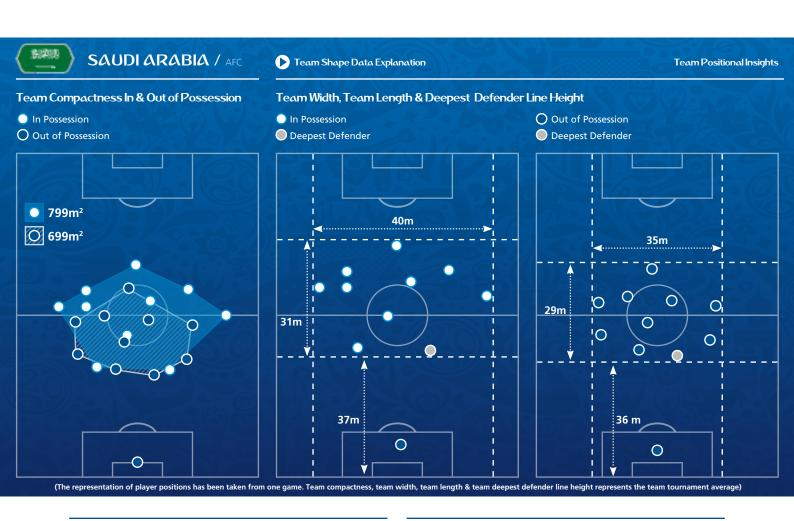
Shots



Goals Scored (Including Own Goals)

Total Goals 1 Open-Play Goals	® ⁄	Corners	0
2	\$J\\$	Free Kicks	0
	~®	Penalties	1
1 Set-Play Goals	ß	Throw-Ins	0

Average Possession



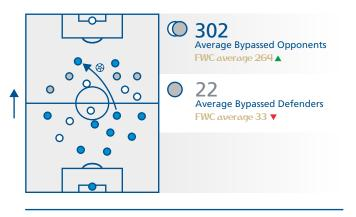
 Ø88%

 Pass Accuracy

 FWC average 82%▲

613 Total Average Number of Passes FWC average 465▲

Bypassed Opponents and Defenders

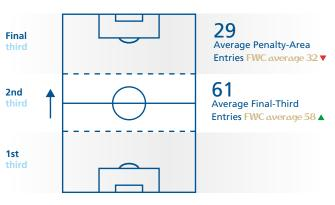


Goalkeeper Passes and Accuracy

74%
Pass Accuracy

FWC average 68%

Final-Third and Penalty-Area Entries



Number of Zone 5 (>25km/h) Activities

# 339	FWC average
	330

Distance Covered Above 25km/h



FWC average 2,026 m▲

26

FWC average 28 **v**

Total Distance Covered



Distance Covered Above 20km/h

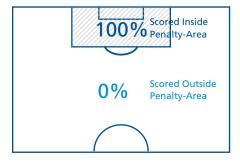






	NUM	NAME	CLUB (COUNTRY)	MINS	G	Α	CAPS
PERS	1	DIALLO Abdoulaye	Stade Rennais FC (FRA)	0	0	0	16
GOALKEEPERS	16	NDIAYE Khadim	Horoya AC (GUI)	270	0	0	45
GOA	23	GOMIS Alfred	SPAL Ferrara (ITA)	0	0	0	5
	2	MBENGUE Adama	SM Caen (FRA)	0	0	0	3
s	3	KOULIBALY Kalidou	SSC Napoli (ITA)	270	0	0	29
DEFENDERS	4	MBODJI Kara	RSC Anderlecht (BEL)	0	0	0	43
EFEN	12	SABALY Youssouf	FC Girondins Bordeaux (FRA)	254	0	0	9
	21	GASSAMA Lamine	Adanaspor (TUR)	90	0	0	40
	22	WAGUE Moussa	KAS Eupen (BEL)	196	1	0	10
	5	GUEYE Idrissa Gana	Everton FC (ENG)	270	0	0	58
ő	6	SANE Salif	Hannover 96 (GER)	270	0	0	21
IDE	8	KOUYATE Cheikhou (C)	West Ham United FC (ENG)	118	0	0	51
MIDFIELDERS	11	NDOYE Cheikh	Birmingham City FC (ENG)	37	0	0	29
Σ	13	NDIAYE Alfred	Wolverhampton Wanderers FC (ENG)	152	0	0	18
	17	NDIAYE Pape Alioune	Stoke City FC (ENG)	81	0	0	17
	7	SOW Moussa	Bursaspor (TUR)	0	0	0	46
	9	DIOUF Mame	Stoke City FC (ENG)	66	0	0	46
s	10	MANE Sadio (C)	Liverpool FC (ENG)	270	1	0	55
ARD	14	KONATE Moussa	Amiens SC (FRA)	25	0	0	28
FORWARDS	15	SAKHO Diafra	Stade Rennais FC (FRA)	4	0	0	12
	18	SARR Ismaila	Stade Rennais FC (FRA)	270	0	0	16
	19	NIANG Mbaye	Torino FC (ITA)	247	1	1	11
	20	BALDE Keita	AS Monaco (FRA)	80	0	0	19





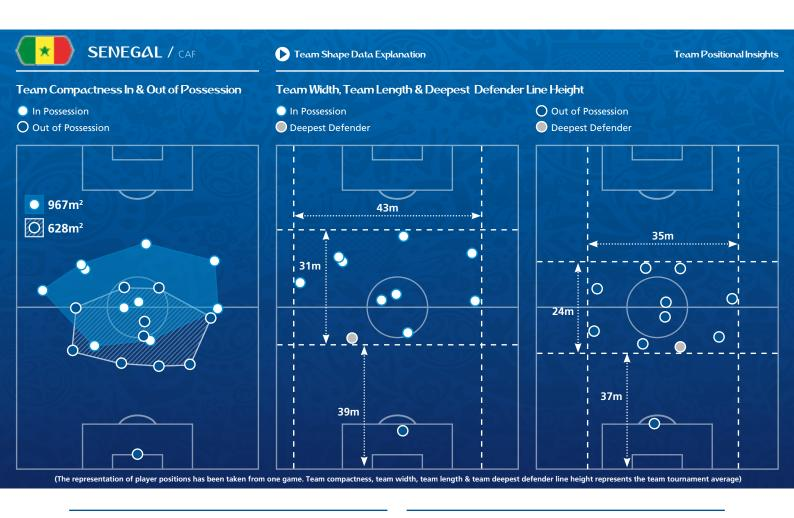


Goals Scored (Including Own Goals)

∞	Corners	0
\$ <u>}</u> 8	Free Kicks	0
<i>~,</i> @)	Penalties	0
<u></u>	Throw-Ins	0
	8) 4) 8) 8) 8) 8) 8) 8) 8) 8) 8) 8) 8) 8) 8)	 Free Kicks Penalties

NUM = Squad Number; 🕸 = Clean Sheet(s); MINS = Minute(s) Played; G = Goal(s); A = Assist(s); CAPS = Appearance as of 16th July 2018.

Average Possession



Pass Accuracy FWC average 82% V 344 Total Average Number of Passes FWC average 465 ▼

Goalkeeper Passes and Accuracy

" 39%

Pass Accuracy FWC average 68%▼

Final-Third and Penalty-Area Entries

Final third 33 Average Penalty-Area Entries FWC average 32

24

Total Average Number of Passes

FWC average 28 **v**

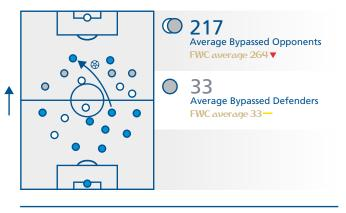
Number of Zone 5 (>25km/h) Activities

# 354	FWC
	average
	330

Distance Covered Above 25km/h







Total Distance Covered



Distance Covered Above 20km/h





FWC average

104.662 m



	NUM	NAME		CLUB (COUNTRY)	MINS	G	Α	CAPS
PERS	1	STOJKOVIC Vladimir	2	FK Partizan (SRB)	270	0	0	84
GOALKEEPERS	12	RAJKOVIC Predrag		Maccabi Tel-Aviv FC (ISR)	0	0	0	8
GOA	23	DMITROVIC Marko		SD Eibar (ESP)	0	0	0	2
	2	RUKAVINA Antonio		Villarreal CF (ESP)	97	0	0	49
	3	TOSIC Dusko		Besiktas JK (TUR)	180	0	0	26
s	5	SPAJIC Uros		RSC Anderlecht (BEL)	0	0	0	5
DER	6	IVANOVIC Branislav		FC Zenit St. Petersburg (RUS)	180	0	0	105
DEFENDERS	11	KOLAROV Aleksandar (C)		AS Roma (ITA)	270	1	0	79
-	13	VELJKOVIC Milos		SV Werder Bremen (GER)	90	0	0	3
	14	RODIC Milan		FK Crvena Zvezda (SRB)	0	0	0	1
	15	MILENKOVIC Nikola		ACF Fiorentina (ITA)	270	0	0	6
	4	MILIVOJEVIC Luka		Crystal Palace FC (ENG)	171	0	0	30
	7	ZIVKOVIC Andrija		SL Benfica (POR)	15	0	0	11
S	10	TADIC Dusan		Southampton FC (ENG)	263	0	1	56
MIDFIELDERS	16	GRUJIC Marko		Cardiff City FC (WAL)	0	0	0	7
IIDFI	17	KOSTIC Filip		Hamburger SV (GER)	166	0	0	26
2	20	MILINKOVIC-SAVIC Sergej		SS Lazio (ITA)	270	0	0	7
	21	MATIC Nemanja		Manchester United FC (ENG)	270	0	0	43
	22	LJAJIC Adem		Torino FC (ITA)	171	0	0	33
s.	8	PRIJOVIC Aleksandar		PAOK FC (GRE)	1	0	0	10
ORWARDS	9	MITROVIC Aleksandar		Fulham FC (ENG)	268	1	0	41
FORV	18	RADONJIC Nemanja		FK Crvena Zvezda (SRB)	17	0	0	5
_	19	JOVIC Luka		Eintracht Frankfurt (GER)	1	0	0	2
I	NUM = Squad Number; 🗞 = Clean Sheet(s); MINS = Minute(s) Played; G = Goal(s); A = Assist(s); CAPS = Appearance as of 16 th July 2018.							





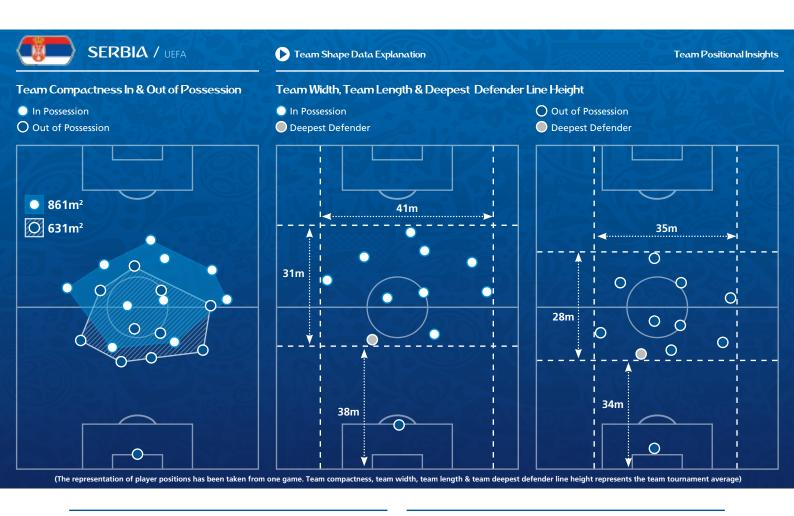
Shots



Goals Scored (Including Own Goals)

Total Goals 1 Open-Play Goals	Corners	0
2	🖏 🛞 Free Kicks	1
	Penalties	0
1 Set-Play Goals	Throw-Ins	0

Average Possession



Bypassed Opponents and Defenders

0 0

0

78%
Pass Accuracy
FWC average 82%▼

0

408 Total Average Number of Passes FWC average 465 ▼

Average Bypassed Opponents

Average Bypassed Defenders

FWC average 264 V

FWC average 33

Goalkeeper Passes and Accuracy

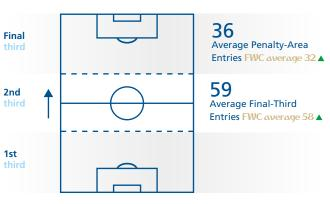
Pass Accuracy FWC average 68%▼

/.🛞

64%

verage 68% ▼

Final-Third and Penalty-Area Entries



26

FWC average 28 **v**

Number of Zone 5 (>25km/h) Activities

# 353	FWC average	
	330	

Distance Covered Above 25km/h



Total Distance Covered

9 112,987 m **FWC average** 104,662 m ▲

© 257

35

 \bigcirc

Distance Covered Above 20km/h







	NUM	NAME		CLUB (COUNTRY)	MINS	G	Α	CAPS
ERS	1	DE GEA David	۵	Manchester United FC (ENG)	390	0	0	33
GOALKEEPERS	13	ARRIZABALAGA Kepa		Athletic Bilbao (ESP)	0	0	0	1
GOAL	23	REINA Pepe		SSC Napoli (ITA)	0	0	0	36
	2	CARVAJAL Daniel		Real Madrid CF (ESP)	230	0	1	18
	3	PIQUE Gerard		FC Barcelona (ESP)	390	0	0	102
5	4	NACHO		Real Madrid CF (ESP)	160	1	0	19
DER	12	ODRIOZOLA Alvaro		Real Sociedad (ESP)	0	0	0	4
DEFENDERS	14	AZPILICUETA Cesar		Chelsea FC (ENG)	0	0	0	22
	15	RAMOS Sergio (C)		Real Madrid CF (ESP)	390	0	0	156
	16	MONREAL Nacio		Arsenal FC (ENG)	0	0	0	22
	18	ALBA Jordi		FC Barcelona (ESP)	390	0	0	66
	5	BUSQUETS Sergio		FC Barcelona (ESP)	390	0	1	107
	6	INIESTA Andres		FC Barcelona (ESP)	284	0	1	131
ERS	7	SAUL		Atletico Madrid (ESP)	0	0	0	10
MIDFIELDERS	8	KOKE		Atletico Madrid (ESP)	229	0	0	43
MID	10	THIAGO		FC Bayern München (GER)	94	0	0	31
	20	ASENSIO Marco		Real Madrid CF (ESP)	131	0	0	15
	22	ISCO		Real Madrid CF (ESP)	390	1	0	32
SO	9	RODRIGO		Valencia CF (ESP)	23	0	0	9
FORWARDS	11	VAZQUEZ Lucas		Real Madrid CF (ESP)	83	0	0	9
Ğ	17	ASPAS lago		Celta Vigo (ESP)	69	1	0	13
	19	COSTA Diego		Atletico Madrid (ESP)	320	3	0	24
	21	SILVA David		Manchester City FC (ENG)	327	0	0	125





Shots

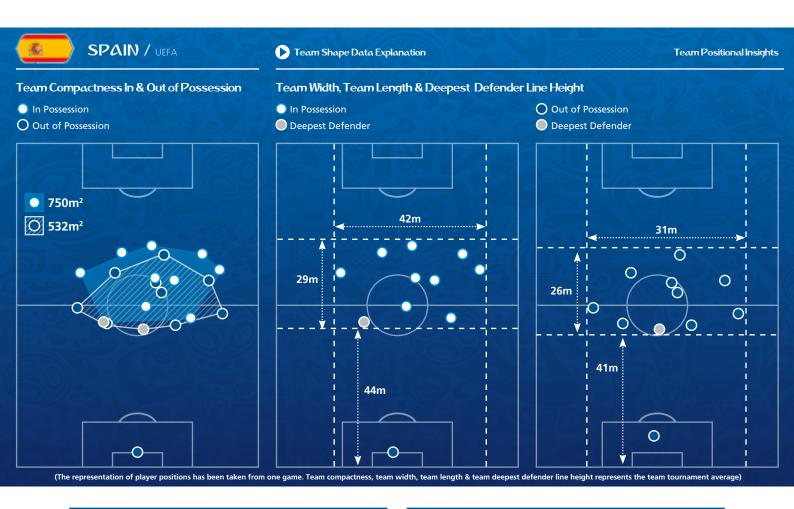


Goals Scored (Including Own Goals)

Total Goals 4 Open-Play Goals	Corners 2
7	See Kicks 1
	Penalties 0
	Throw-Ins 0

NUM = Squad Number; 🕸 = Clean Sheet(s); MINS = Minute(s) Played; G = Goal(s); A = Assist(s); CAPS = Appearance as of 16th July 2018.

Average Possession



Pass Accuracy FWC average 82%

Bypassed Opponents and Defenders

804 FWC average 465

Goalkeeper Passes and Accuracy

83% /.🛞 Pass Accuracy FWC average 68%

Final-Third and Penalty-Area Entries

43 Final Average Penalty-Area Entries FWC average 32 91 2nd Average Final-Third Entries FWC average 58 1st

21

FWC average 28 V

Number of Zone 5 (>25km/h) Activities

# 320	FWC average	
	330▼	

Distance Covered Above 25km/h



© 327 Average Bypassed Opponents FWC average 264 0 29 \bigcirc 0 FWC average 33 V O C

Average Bypassed Defenders

Total Distance Covered



Distance Covered Above 20km/h





FWC average

104.662 m

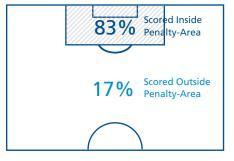
72 2018 FIFA World Cup Russia™



2018 FIFA World Cup[™] Squad

	NUM	NAME		CLUB (COUNTRY)	MINS	G	Α	CAPS
ERS	1	OLSEN Robin	QQQ	FC Kobenhavn (DEN)	450	0	0	23
GOALKEEPERS	12	JOHNSSON Karl-Johan		EA Guingamp (FRA)	0	0	0	5
GOAI	23	NORDFELDT Kristoffer		Swansea City AFC (WAL)	0	0	0	8
	2	LUSTIG Mikael		Celtic FC (SCO)	352	0	0	70
	3	LINDELOF Victor		Manchester United FC (ENG)	360	0	0	25
	4	GRANQVIST Andreas (C)		FC Krasnodar (RUS)	450	2	0	77
DER	5	OLSSON Martin		Swansea City AFC (WAL)	33	0	0	45
DEFENDERS	6	AUGUSTINSSON Ludwig		SV Werder Bremen (GER)	450	1	0	20
٥	14	HELANDER Filip		Bologna FC (ITA)	0	0	0	4
	16	KRAFTH Emil		Bologna FC (ITA)	93	0	0	15
	18	JANSSON Pontus		Leeds United FC (ENG)	95	0	0	17
	7	LARSSON Sebastian		Hull City FC (ENG)	318	0	0	104
	8	EKDAL Albin		Hamburger SV (GER)	421	0	0	39
	0	ERBACTABIL		0			0	
ERS	10	FORSBERG Emil		RB Leipzig (GER)	417	1	0	41
FIELDERS				RB Leipzig (GER) Seattle Sounders FC (USA)	417 132			41 16
MIDFIELDERS	10	FORSBERG Emil		1 0 1		1	0	
MIDFIELDERS	10 13	FORSBERG Emil SVENSSON Gustav		Seattle Sounders FC (USA)	132	1 0	0	16
MIDFIELDERS	10 13 15	FORSBERG Emil SVENSSON Gustav HILJEMARK Oscar		Seattle Sounders FC (USA) Genoa CFC (ITA)	132 29	1 0 0	0 0 0	16 24
MIDFIELDERS	10 13 15 17	FORSBERG Emil SVENSSON Gustav HILJEMARK Oscar CLAESSON Viktor		Seattle Sounders FC (USA) Genoa CFC (ITA) FC Krasnodar (RUS)	132 29 434	1 0 0	0 0 0 2	16 24 27
	10 13 15 17 19	FORSBERG Emil SVENSSON Gustav HILJEMARK Oscar CLAESSON Viktor ROHDEN Marcus		Seattle Sounders FC (USA) Genoa CFC (ITA) FC Krasnodar (RUS) FC Crotone (ITA)	132 29 434 0	1 0 0 0	0 0 0 2 0	16 24 27 12
	10 13 15 17 19 21	FORSBERG Emil SVENSSON Gustav HILJEMARK Oscar CLAESSON Viktor ROHDEN Marcus DURMAZ Jimmy		Seattle Sounders FC (USA) Genoa CFC (ITA) FC Krasnodar (RUS) FC Crotone (ITA) Toulouse FC (FRA)	132 29 434 0 16	1 0 0 0 0 0	0 0 0 2 0 0	16 24 27 12 46
FORWARDS	10 13 15 17 19 21 9	FORSBERG Emil SVENSSON Gustav HILJEMARK Oscar CLAESSON Viktor ROHDEN Marcus DURMAZ Jimmy BERG Markus		Seattle Sounders FC (USA) Genoa CFC (ITA) FC Krasnodar (RUS) FC Crotone (ITA) Toulouse FC (FRA) Al Ain FC (UAE)	132 29 434 0 16 426	1 0 0 0 0 0 0	0 0 2 0 0 0	16 24 27 12 46 62
	10 13 15 17 19 21 9 11	FORSBERG Emil SVENSSON Gustav HILJEMARK Oscar CLAESSON Viktor ROHDEN Marcus DURMAZ Jimmy BERG Markus GUIDETTI John		Seattle Sounders FC (USA) Genoa CFC (ITA) FC Krasnodar (RUS) FC Crotone (ITA) Toulouse FC (FRA) Al Ain FC (UAE) Deportivo Alavés (ESP)	132 29 434 0 16 426 37	1 0 0 0 0 0 0 0	0 0 2 0 0 0 0	16 24 27 12 46 62 22

Goal Location



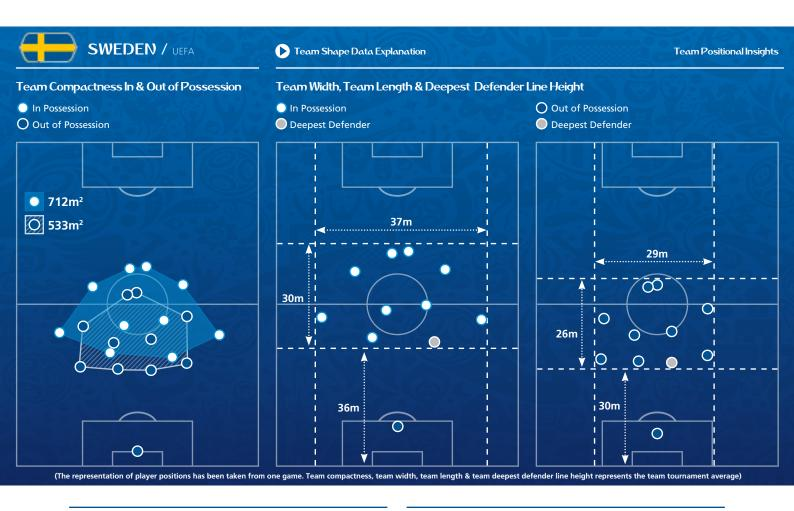
Shots



Goals Scored (Including Own Goals)

Total Goals 4 Open-Play Goals	Corners 0
6	See Free Kicks 0
	Penalties 2
	Throw-Ins 0

NUM = Squad Number; 🕸 = Clean Sheet(s); MINS = Minute(s) Played; G = Goal(s); A = Assist(s); CAPS = Appearance as of 16th July 2018.



Team Passes and Accuracy

74% 1.B Pass Accuracy FWC average 82% 🔻

325 FWC average 465 🔻

FWC average

104.662 m

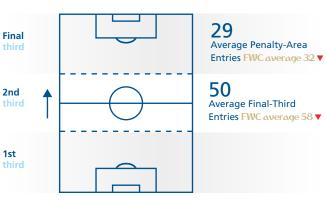
FWC

Goalkeeper Passes and Accuracy



FWC average 68% V

Final-Third and Penalty-Area Entries



27

Total Average Number of Passes

FWC average 28 V

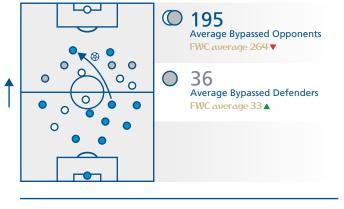
Number of Zone 5 (>25km/h) Activities

# 264	FWC average
	330▼

Distance Covered Above 25km/h



Bypassed Opponents and Defenders



Total Distance Covered



Distance Covered Above 20km/h





2018 FIFA World Cup[™] Squad

	NUM	NAME	CLUB (COUNTRY)	MINS	G	Α	CAPS	
PERS	1	SOMMER Yann	VfL Borussia Mönchengladbach (GER)	360	0	0	39	
GOALKEEPERS	12	MVOGO Yvon	RB Leipzig (GER)	0	0	0	0	
GOAI	21	BUERKI Roman	Borussia Dortmund (GER)	0	0	0	9	
	2	LICHTSTEINER Stephan (C)	Juventus FC (ITA)	267	0	0	103	
	3	MOUBANDJE Francois	Toulouse FC (FRA)	0	0	0	18	
s	4	ELVEDI Nico	VfL Borussia Mönchengladbach (GER)	0	0	0	6	
DER	5	AKANJI Manuel	Borussia Dortmund (GER)	360	0	0	11	
DEFENDERS	6	LANG Michael	FC Basel (SUI)	102	0	0	27	
	13	RODRIGUEZ Ricardo	AC Milan (ITA)	360	0	0	57	
	20	DJOUROU Johan	Antalyaspor AS (TUR)	90	0	0	75	
	22	SCHAER Fabian	Deportivo La Coruña (ESP)	270	0	0	42	
-	8	FREULER Remo	Atalanta Bergamo (ITA)	0	0	0	10	
	10	XHAKA Granit	Arsenal FC (ENG)	360	1	0	66	
	11	BEHRAMI Valon (C)	Udinese Calcio (ITA)	311	0	0	83	
ERS	14	ZUBER Steven	TSG 1899 Hoffenheim (GER)	252	1	0	15	
MIDFIELDERS	15	DZEMAILI Blerim	Bologna FC (ITA)	326	1	0	69	
QIN	16	FERNANDES Gelson	Eintracht Frankfurt (GER)	0	0	0	67	
	17	ZAKARIA Denis	VfL Borussia Mönchengladbach (GER)	49	0	1	12	
	23	SHAQIRI Xherdan	Stoke City FC (ENG)	351	1	1	74	
s .	7	EMBOLO Breel	FC Schalke 04 (GER)	134	0	1	29	
ARD	9	SEFEROVIC Haris	SL Benfica (POR)	142	0	0	54	
FORWARDS	18	GAVRANOVIC Mario	GNK Dinamo Zagreb (CRO)	114	0	1	16	
"	19	DRMIC Josip	VfL Borussia Mönchengladbach (GER)	112	1	0	32	
NUM = Squad Number; 🕸 = Clean Sheet(s); MINS = Minute(s) Played; G = Goal(s); A = Assist(s); CAPS = Appearance as of 16 th July 2018.								

Goal Location



Shots

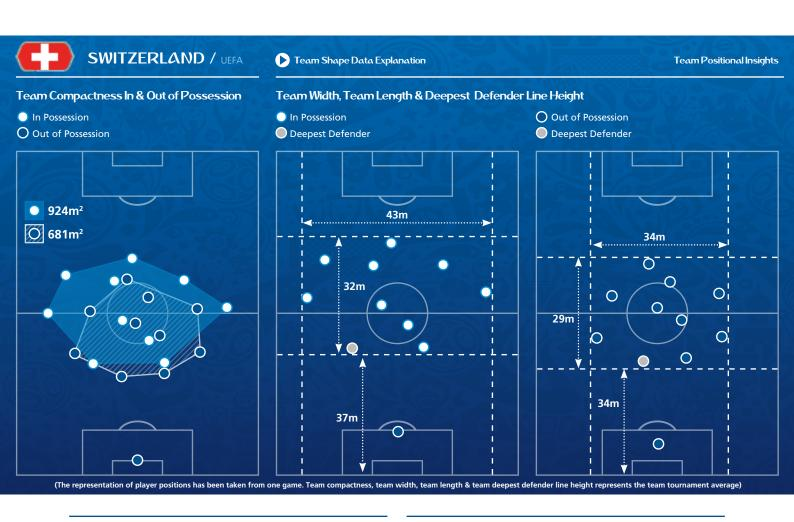


Goals Scored (Including Own Goals)

Total Goals 4 Open-Play Goals	Corners	1
5	🖏 🛞 Free Kicks	0
	Penalties	0
1 Set-Play Goals	Throw-Ins	0

Average Possession

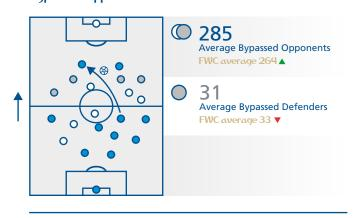
58%



Team Passes and Accuracy

» 86% ⊗ Pass Accuracy FWC average 82% FWC average 465

Bypassed Opponents and Defenders



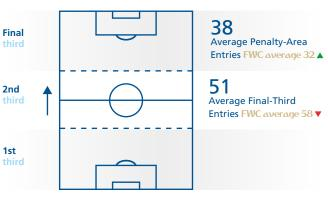
Goalkeeper Passes and Accuracy

75% Pass Accuracy

/.🛞

FWC average 68%

Final-Third and Penalty-Area Entries



37

Total Average Number of Passes

FWC average 28

Number of Zone 5 (>25km/h) Activities

# 322	FWC average
	330▼

Distance Covered Above 25km/h





Distance Covered Above 20km/h

Total Distance Covered

9 106,563 m



FWC average

104.662 m



2018 FIFA World Cup[™] Squad

	NUM	NAME	CLUB (COUNTRY)	MINS	G	Α	CAPS
GOALKEEPERS	1	BEN MUSTAPHA Farouk	Al Shabab FC (KSA)	164	0	0	16
LKEE	16	MATHLOUTHI Aymen (C)	Al Batin FC (KSA)	90	0	0	72
GOAI	22	HASSEN Mouez	LB Chateauroux (FRA)	16	0	0	4
	2	BEN YOUSSEF Syam	Kasimpasa SK (TUR)	131	0	0	44
	3	BEN ALOUANE Yohan	Leicester City FC (ENG)	49	0	0	5
s	4	MERIAH Yassine	CS Sfaxien (TUN)	270	0	0	20
DER	5	HADDADI Oussama	Dijon FCO (FRA)	90	0	1	9
DEFENDERS	6	BEDOUI Rami	Étoile du Sahel (TUN)	90	0	0	11
	11	BRONN Dylan	KAA Gent (BEL)	114	1	0	7
	12	MAALOUL Ali	AI Ahly SC (EGY)	180	0	0	49
	21	NAGUEZ Hamdi	Zamalek (EGY)	156	0	1	19
s	9	BADRI Anice	ES Tunis (TUN)	225	0	0	13
MIDFIELDERS	13	SASSI Ferjani	Al Nassr FC (KSA)	194	1	0	44
IDFIE	14	BEN AMOR Mohamed AI Ahli SC (KSA)		16	0	0	27
Σ	17	SKHIRI Ellyes	Montpellier HSC (FRA)	270	0	0	8
	7	KHAOUI Saifeddine	ES Troyes (FRA)	90	0	0	6
FORWARDS	8	BEN YOUSSEF Fakhreddine	Al Ittifaq FC (KSA)	270	1	0	42
ORW	10	KHAZRI Wahbi (C)	Stade Rennais FC (FRA)	264	2	2	39
Ξ.	15	KHALIL Ahmed	Club Africain (TUN)	13	0	0	3
	18	SRARFI Bassem	OGC Nice (FRA)	1	0	0	6
	19	KHALIFA Saber	Club Africain (TUN)	5	0	0	45
	20	CHAALELI Ghaylen	ES Tunis (TUN)	90	0	0	7
	23	SLITI Naim	Dijon FCO (FRA)	182	0	0	22

NUM = Squad Number; 🥸 = Clean Sheet(s); MINS = Minute(s) Played; G = Goal(s); A = Assist(s); CAPS = Appearance as of 16th July 2018.





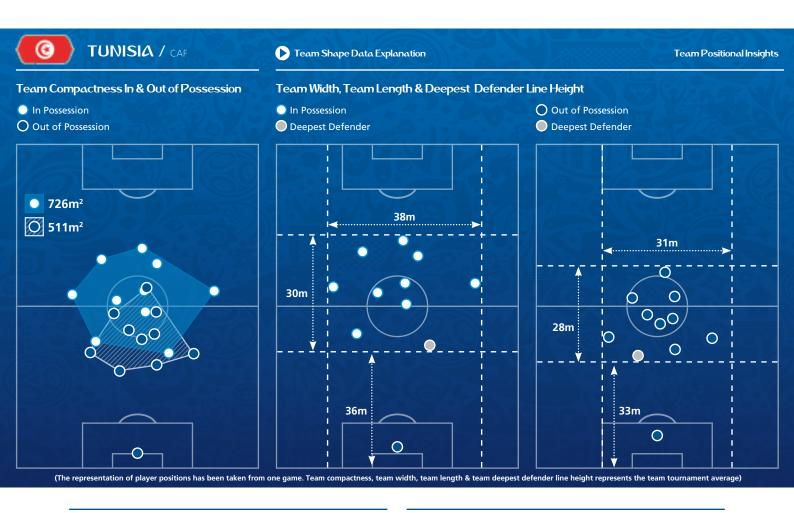
Shots



Goals Scored (Including Own Goals)

Total Goals 3 Open-Play Goals	I	Corners	0
5	~	Free Kicks	1
	<i>~,</i> ®)	Penalties	1
	<u></u>	Throw-Ins	0

Average Possession



Team Passes and Accuracy

 497 Total Average Number of Passes FWC average 465▲ Goalkeeper Passes and Accuracy

Pass Accuracy FWC average 68% 🛦

/.🛞

74%

Final-Third and Penalty-Area Entries

Final third 30 Average Penalty-Area Entries FWC average 32 2nd third 46 Average Final-Third Entries FWC average 58 1st third

22

FWC average 28 **v**

Number of Zone 5 (>25km/h) Activities

# 350	FWC average
	330 🔺

Distance Covered Above 25km/h



C 259 Average Bypassed Opponents

Bypassed Opponents and Defenders

Image Bypassed Opponents
 Stratege Bypassed Defenders
 FWC average 33 ▼

Total Distance Covered



Distance Covered Above 20km/h





FWC average

104.662 m

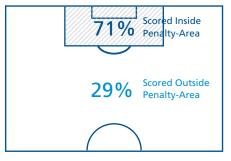
ŧ



2018 FIFA World Cup[™] Squad

	NUM	NAME		CLUB (COUNTRY)	MINS	G	Α	CAPS
ERS	1	MUSLERA Fernando	<u>999</u>	Galatasaray SK (TUR)	450	0	0	102
GOALKEEPERS	12	CAMPANA Martin		CA Independiente (ARG)	0	0	0	1
GOAI	23	SILVA Martin		CR Vasco da Gama (BRA)	0	0	0	11
	2	GIMENEZ Jose		Atletico Madrid (ESP)	360	1	0	46
	3	GODIN Diego (C)		Atletico Madrid (ESP)	450	0	0	121
ERS	4	VARELA Guillermo		CA Penarol (URU)	180	0	0	5
DEFENDERS	13	SILVA Gaston		CA Independiente (ARG)	0	0	0	17
DEF	16	PEREIRA Maximiliano		FC Porto (POR)	0	0	0	125
	19	COATES Sebastian		Sporting CP (POR)	90	0	0	31
	22	CACERES Martin		SS Lazio (ITA)	450	0	0	81
	5	SANCHEZ Carlos		CF Monterrey (MEX)	123	0	2	38
	6	BENTANCUR Rodrigo		Juventus FC (ITA)	365	0	1	12
ERS	7	RODRIGUEZ Cristian		CA Penarol (URU)	165	0	0	110
MIDFIELDERS	8	NANDEZ Nahitan		CA Boca Juniors (ARG)	293	0	0	17
ШМ	14	TORREIRA Lucas		UC Sampdoria (ITA)	304	0	0	8
	15	VECINO Matias		FC Internazionale (ITA)	416	0	0	27
	17	LAXALT Diego		Genoa CFC (ITA)	301	0	0	10
s.	9	SUAREZ Luis		FC Barcelona (ESP)	450	2	1	103
ARD	10	DE ARRASCAETA Giorgian		Cruzeiro EC (BRA)	86	0	0	16
FORWARDS	11	STUANI Cristhian		Girona FC (ESP)	75	0	0	43
-	18	GOMEZ Maximiliano		Celta Vigo (ESP)	32	0	0	7
	20	URRETAVISCAYA Jonathan		CF Monterrey (MEX)	17	0	0	5
	21	CAVANI Edinson		Paris Saint-Germain FC (FRA)	343	3	0	105
I	NUM = Squad Number; 🥸 = Clean Sheet(s); MINS = Minute(s) Played; G = Goal(s); A = Assist(s); CAPS = Appearance as of 16 th July 2018.							





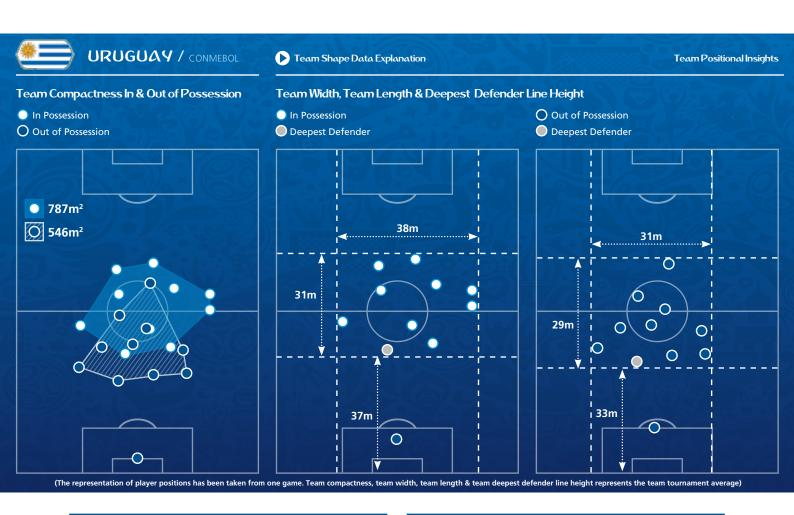
Shots



Goals Scored (Including Own Goals)

Total Goals	Corners 2
7	See Kicks 2
	Penalties 0
4 Set-Play Goals	Throw-Ins 0

Average Possession

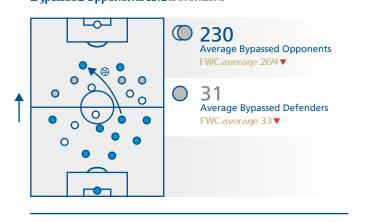


Team Passes and Accuracy

79% 79% Pass Accuracy
FWC average 82%▼

460 Total Average Number of Passes FWC average 465 ▼

Bypassed Opponents and Defenders

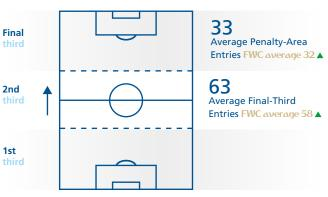


Goalkeeper Passes and Accuracy

Pass Accuracy

FWC average 68%

Final-Third and Penalty-Area Entries



FWC average 28-

Number of Zone 5 (>25km/h) Activities

# 300	FWC average
	330▼

Distance Covered Above 25km/h



9104,256 m

Total Distance Covered

FWC average 104,662 m ▼

FWC

average

7,554 m▼

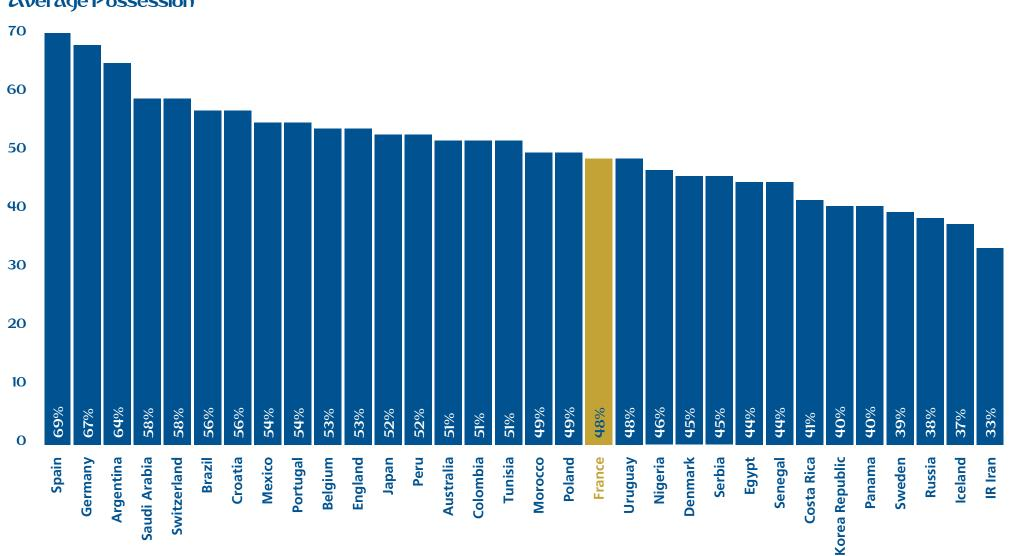
Distance Covered Above 20km/h

96,774 m

PERFORMANCE INSIGHTS

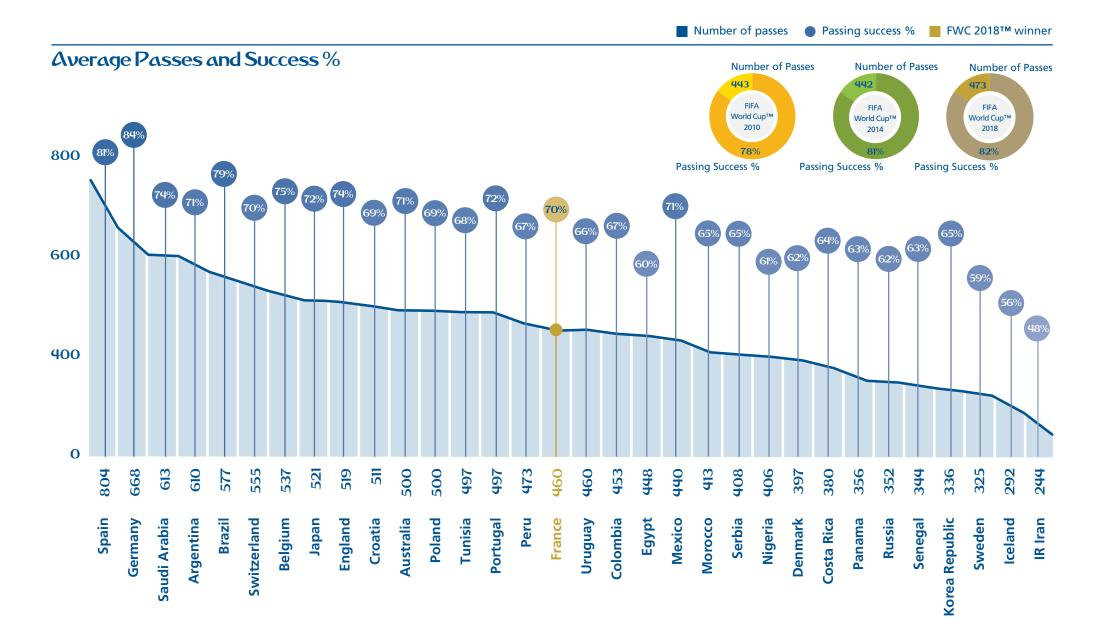


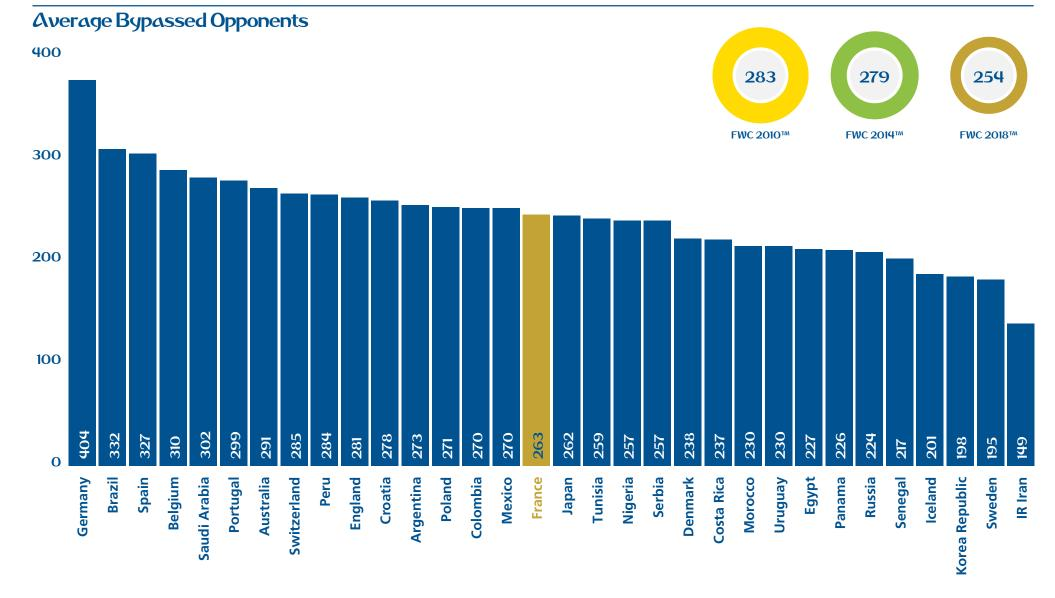
81 / 2018 FIFA World Cup Russia™



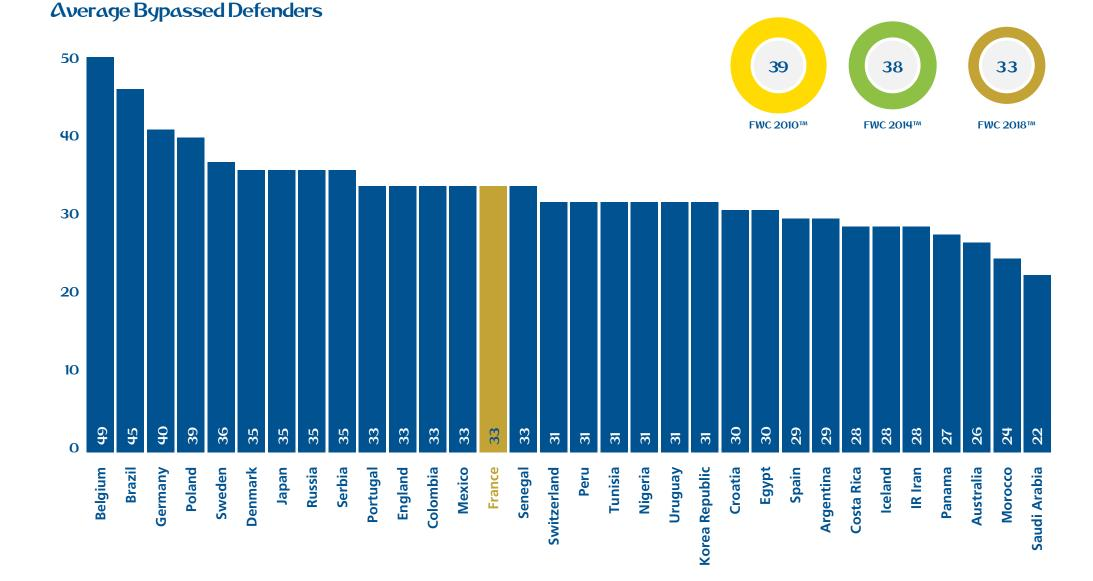
Average Possession

FWC 2018™ winner



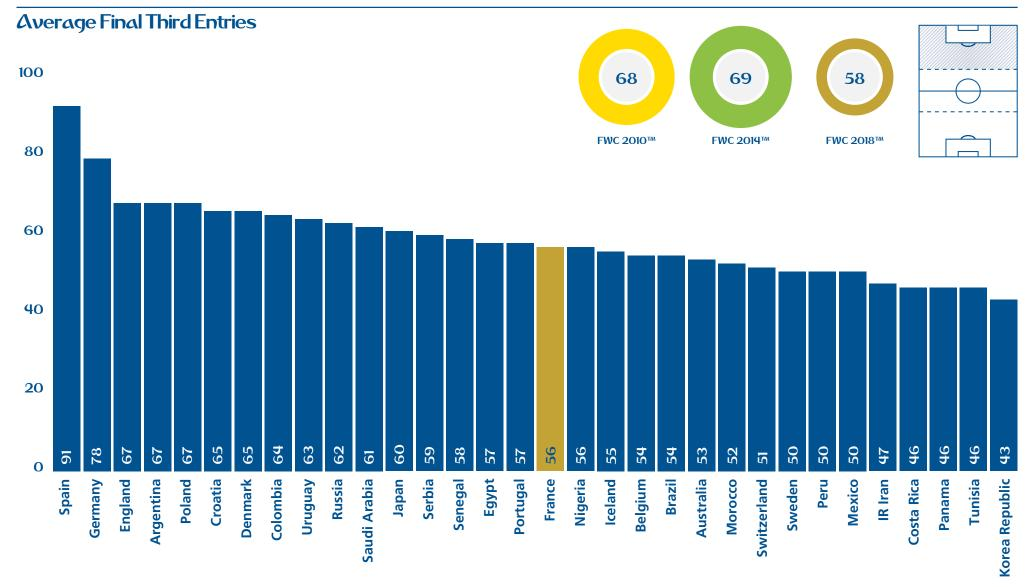


🔶 FWC 2010™ average 🔎 FWC 2014™ average 🛑 FWC 2018™ average 📕 FWC 2018™ winner

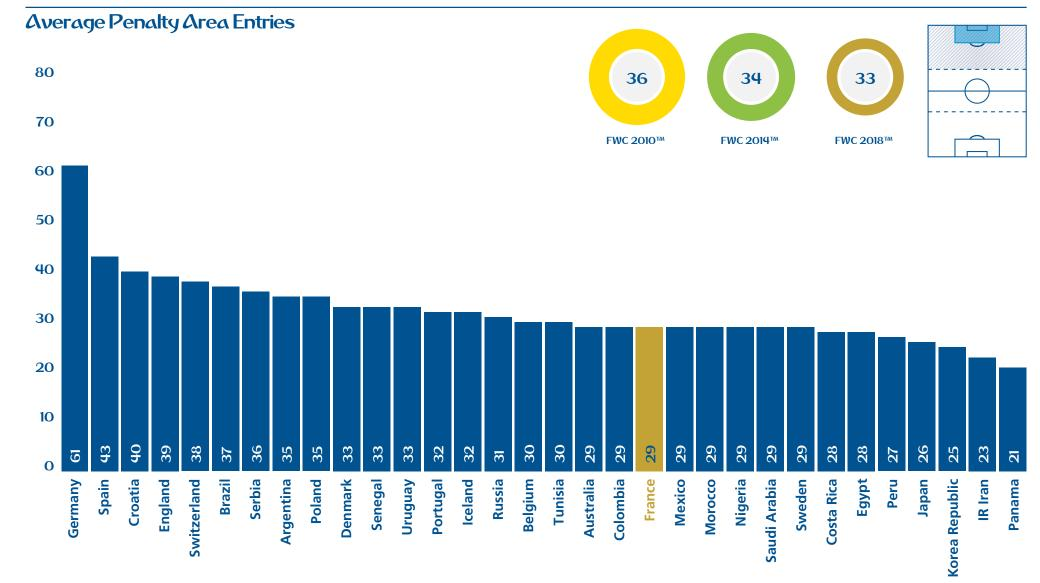


😑 FWC 2010™ average 🕒 FWC 2014™ average 🛑 FWC 2018™ average 📕 FWC 2018™ winner

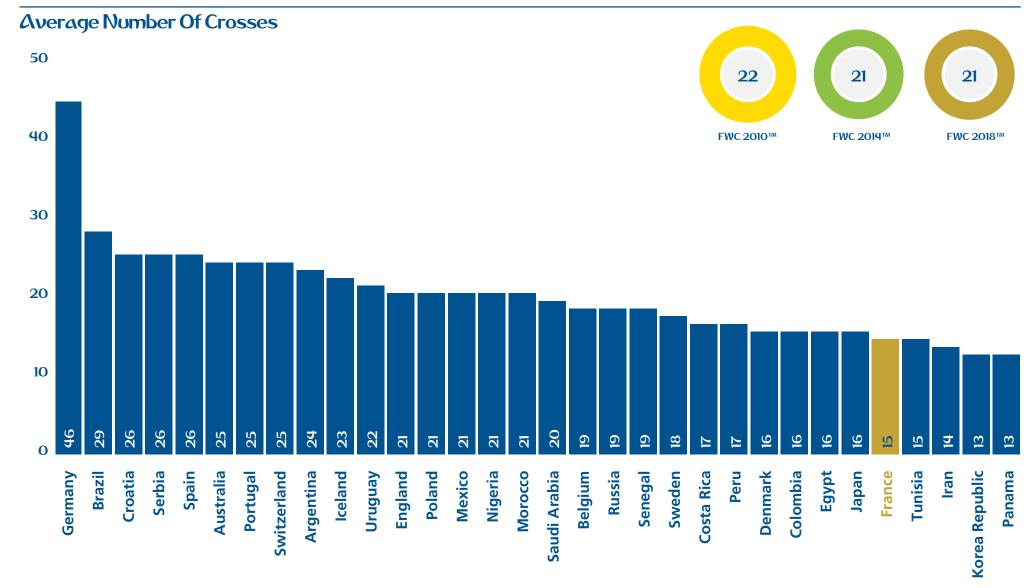




– FWC 2010™ average – FWC 2014™ average – FWC 2018™ average 📕 FWC 2018™ winner



– FWC 2010™ average – FWC 2014™ average – FWC 2018™ average – FWC 2018™ winner





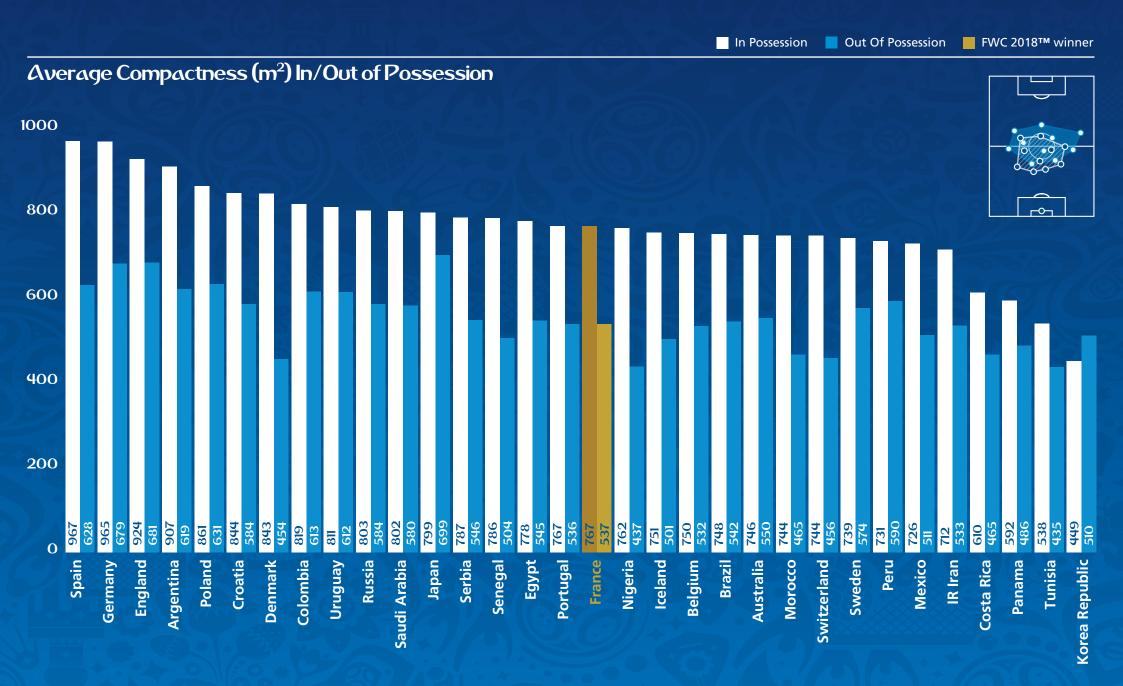










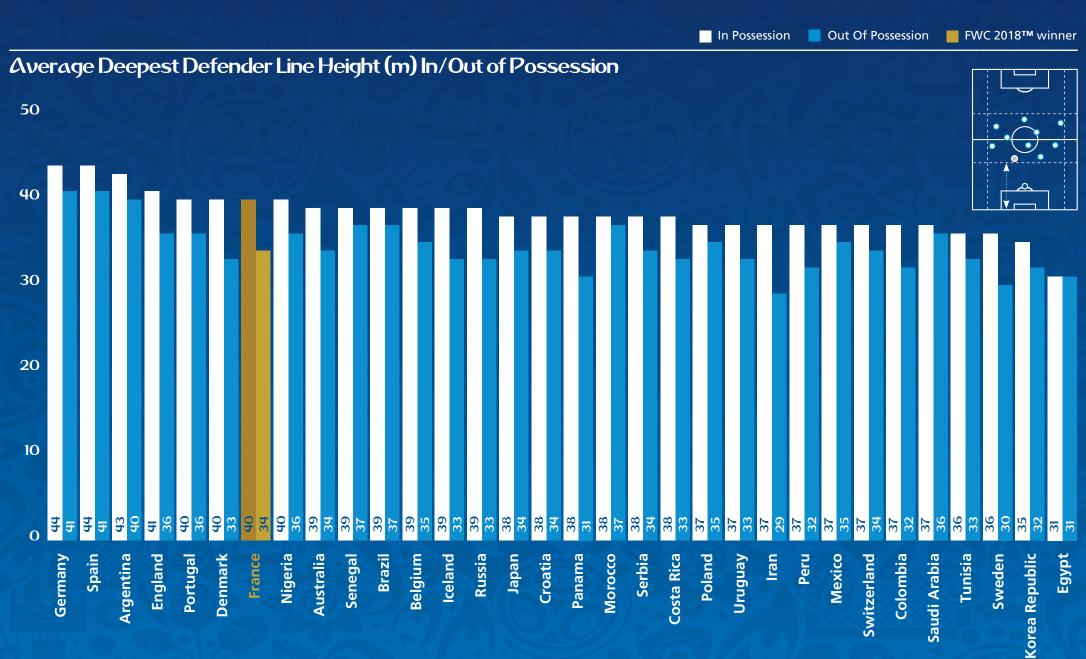


35 30 25 20 15 5 80 30 25 28 25 30 29 25 28 32 5 28 30 30 24 24 30 30 30 28 25 29 20 20 32 32 27 24 9 58 28 29 50 29 28 20 29 5 6 28 20 3 52 m m 2 S Ξ 58 2 Ž Ξ 27 3 2 27 2 0 Spain Sweden Poland Croatia Mexico Senegal Iceland Russia Egypt Uruguay England Serbia Brazil Peru Japan Tunisia Iran Belgium Nigeria Korea Republic Morocco Denmark Colombia Australia Portugal Argentina Switzerland Panama Germany **Costa Rica** Saudi Arabia

Average Team Length (m) In/Out of Possession

In Possession Out Of Possession FWC 2018™ winner





Average Total Distance Covered (m)

120,000 100,000 80,000 60,000 40,000 20,000 106,986 106,583 106,563 106,483 105,330 104,790 106,667 104,425 102,263 107670 104,256 103,528 101,090 99,880 98,660 105,014 03,830 00,953 105,134 103,813 103,138 102,747 99,343 102,277 103,757 109,157 101,977 110,716 110,187 112,987 111,857 97,117 0 Serbia Egypt Japan Croatia Nigeria Mexico Russia Poland Belgium Iceland Spain Tunisia Iran Brazil Peru France Argentina Panama Australia Denmark Korea Republic Morocco Sweden Senegal Colombia Germany England **Costa Rica** Switzerland Uruguay Portugal Saudi Arabia

FWC 2018™ winner

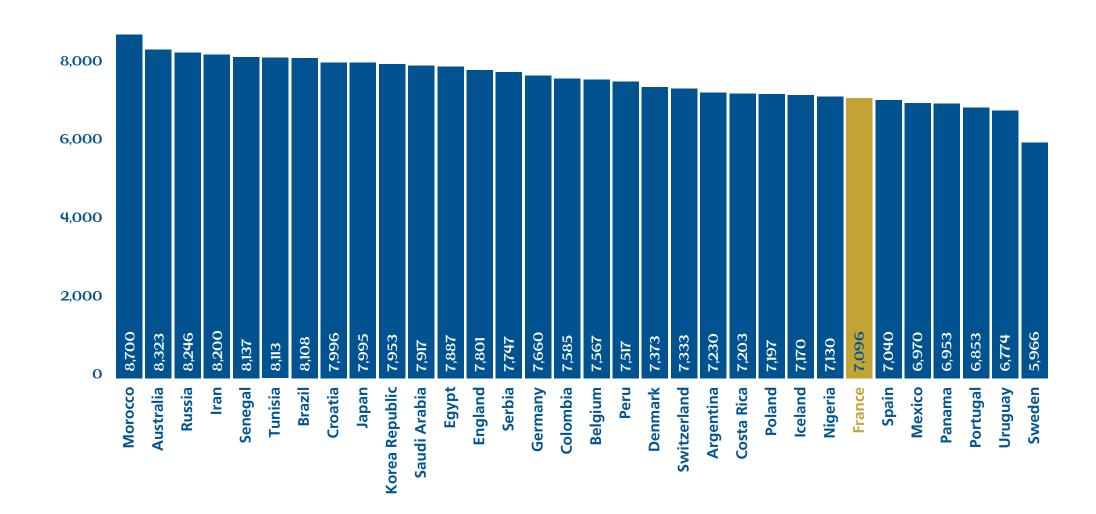
FWC 2018™ average 104,66 km

10,000

FWC 2018™ winner

Average Distance Covered >20km/h

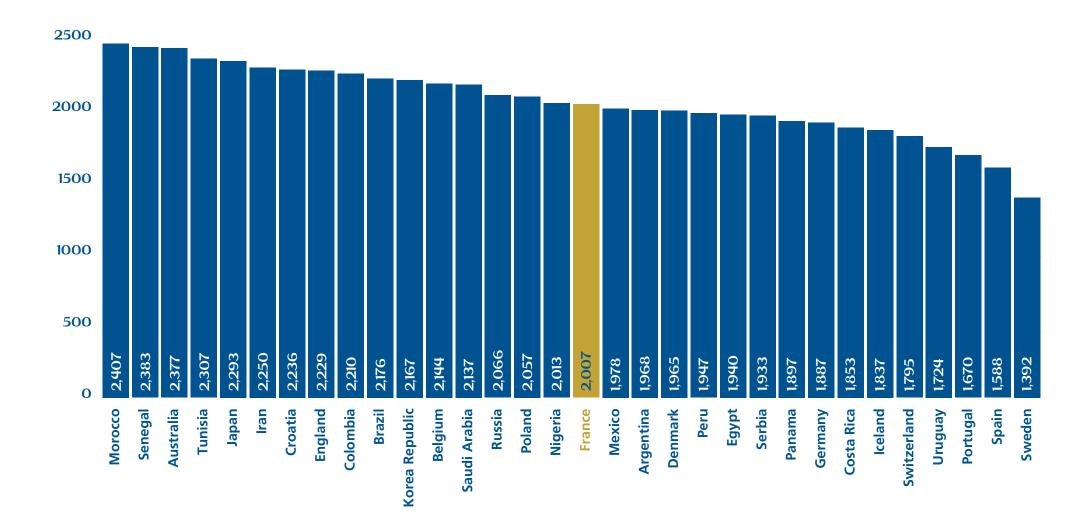
FWC 2018™ average 7,554 km/h



FWC 2018™ winner

Average Distance Covered >25km/h

FWC 2018™ average 104,66 km



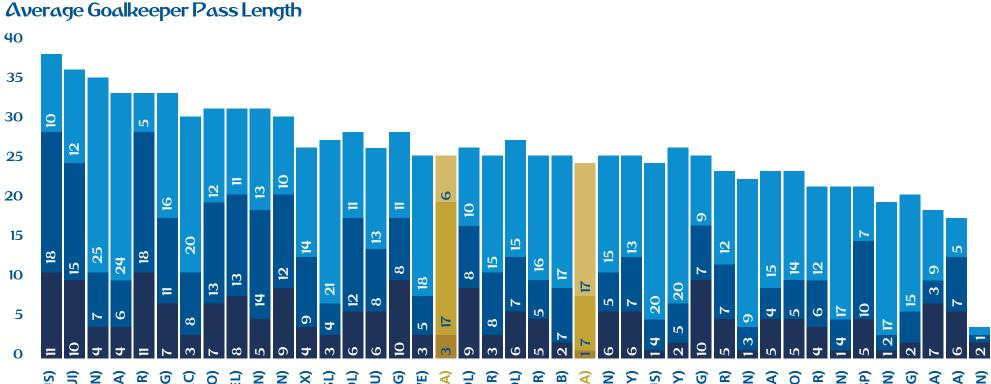


Average Goalkeeper Passes

40 35 30 25 20 15 10 5 35 34 28 28 26 26 26 26 26 26 20 24 39 34 34 32 32 32 28 25 25 24 24 23 23 20 25 25 22 37 3 27 27 27 27 3 5 5 10 18 t 0

Alisson (BRA) Mathew Ryan (AUS) Yann Sommer (SUI) Kasper Schmeichel (DEN) Abdullah Almuaiouf (KSA) Manuel Neuer (GER) Jordan Pickford (ENG) Danijel Subasic (CRO) Farouk Ben Mustapha (TUN) **Thibaut Courtois (BEL)** Aymen Mathlouthi (TUN) Franco Armani (ARG) Wojciech Szczesny (POL) Guillermo Ochoa (MEX) Fernando Muslera (URU) Lukasz Fabianski (POL) David Ospina (COL) Essam El Hadary (EGY) Hyeonwoo Jo (KOR) Vladimir Stojkovic (SRB) Robin Olsen (SWE) Hugo Lloris (FRA) Mohamed Elshenawy (EGY) Pedro Gallese (PER) Eiji Kawashima (JPN) Igor Akinfeev (RUS) Willy Caballero (ARG) Lovre Kalinic (CRO) **Mohamed Alowais (KSA)** Rui Patricio (POR) Khadim Ndiaye (SEN) El Kajoui (MOR) Ali Beiranvand (IRN) David De Gea (ESP) Jaime Penedo (PAN) Yasser Almosailem (KSA) Mouez Hassen (TUN) Keylor Navas (CRC) <u>Hannes Halldorsson (ISL)</u> Steve Mandanda (FRA) Francis Uzoho (NIG)

FWC 2018™ winner

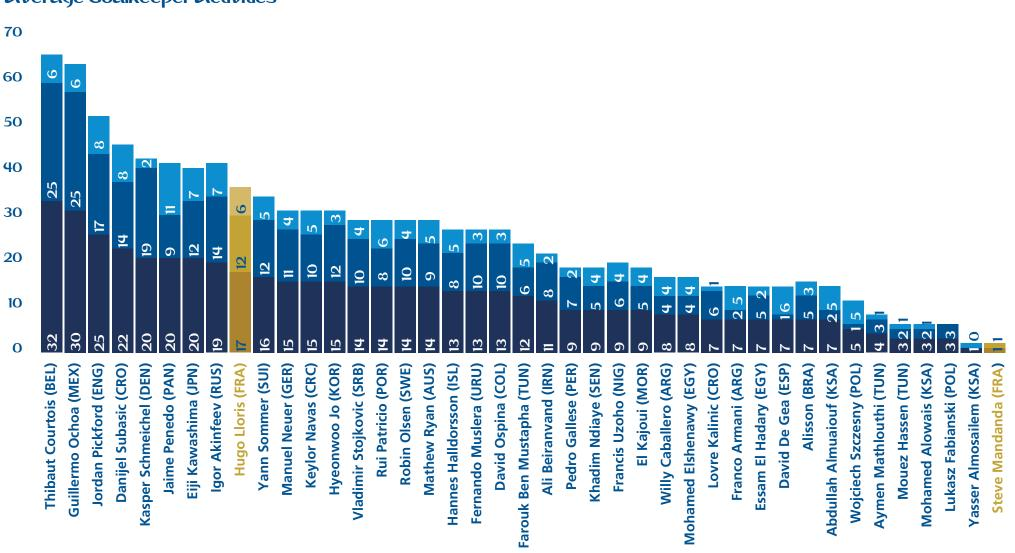


Average of passes - Short (under 17m) Average of passes - Medium (17-34m) Average of passes - Long (over 34m)

FWC 2018™ winner


Mathew Ryan (AUS) Yann Sommer (SUI) Abdullah Almuaiouf (KSA) Manuel Neuer (GER) Jordan Pickford (ENG) Keylor Navas (CRC) Danijel Subasic (CRO) Thibaut Courtois (BEL) Farouk Ben Mustapha (TUN) Aymen Mathlouthi (TUN) Guillermo Ochoa (MEX) Hannes Halldorsson (ISL) Wojciech Szczesny (POL) Fernando Muslera (URU) Franco Armani (ARG) Robin Olsen (SWE) Steve Mandanda (FRA) Lukasz Fabianski (POL) Hyeonwoo Jo (KOR) David Ospina (COL) Pedro Gallese (PER) Vladimir Stojkovic (SRB) Eiji Kawashima (JPN) Essam El Hadary (EGY) Igor Akinfeev (RUS) Mohamed Elshenawy (EGY) Willy Caballero (ARG) Rui Patricio (POR) Khadim Ndiaye (SEN) Mohamed Alowais (KSA) Lovre Kalinic (CRO) El Kajoui (MOR) Ali Beiranvand (IRN) David De Gea (ESP) aime Penedo (PAN) Francis Uzoho (NIG) Yasser Almosailem (KSA) Alisson (BRA) Mouez Hassen (TUN) Kasper Schmeichel (DEN) Hugo Lloris (FRA)

Shots conceded on target Saves Goals conceded FWC 2018™ winner



Average Goalkeeper Activities

FIFA AWARDS



ADIDAS GOLDEN BALL



Luka Modric (CRO, 10)

ADIDAS SILVER BALL: Eden Hazard (BEL, 10)



ADIDAS BRONZE BALL: Antoine Griezmann (FRA, 7)

This award goes to the best player in the final competition on the basis of a ranking compiled by the FIFA Technical Study Group. A Silver Ball and a Bronze Ball are awarded to the second and third best players.

ADIDAS GOLDEN BOOT



Harry Kane (ENG, 9)

ADIDAS SILVER BOOT: Antoine Griezmann (FRA, 7)

> ADIDAS BRONZE BOOT: Romelu Lukaku (BEL, 9)

This award is given to the top goalscorer of the 2018 FIFA World Cup Russia™. Assists were included if two or more players were equal on goals scored. The FIFA Technical Study Group decided whether an assist was to be counted. If two or more players remained equal, the player who had played fewer minutes in the final competition was ranked first. A Silver Boot and a Bronze Boot are awarded to the second and third best goalscorers.



ADIDAS GOLDEN GLOVE

Thibaut Courtois (BEL, 1)

The top goalkeeper award at the 2018 FIFA World Cup Russia™ is given by the FIFA Technical Study Group based on the performances throughout the final competition.





FIFA FAIR PLAY TROPHY

Spain



The FIFA Fair Play Trophy is awarded to the team with the best fair play record, according to a points system and criteria specified in the competition regulations.

FIFA YOUNG PLAYER AWARD

Kylian Mbappe (FRA, 10)



The FIFA Young Player Award was given to the best young player in Russia, as selected by the FIFA TSG. The player had to have been born on or after 1 January 1997.

MATCH INFORMATION





MATCH INFORMATION: GROUP A

Data provided by FIFA, text provided by FIFA.com.

Russi	ia v. Sauc	li Arab	oia	5-0 (2-0)	
1	14.06.2018	18:00	MOSCOW	78,011	Hosts Russia could not have wished for a better start to their
RUS:		(, 9 DZAG	ARIO FERNANDES, 3 KUT OEV, 10 SMOLOV, 11 ZO EDOV		own FIFA World Cup™ following their resounding 5-0 victory over Saudi Arabia. Iury Gazinsky scored the first goal of Russia 2018 with a firmly-placed header, before substitute Denis
KSA:	6 MOHAMN 10 MOHAN	/IED ALBU IMED ALS	iouf; 3 osama hawsa Irayk, 7 salman alfaf Ahlawi, 13 yasser als ; 17 taiseer aljassam,	SHÁHRANI,	Cheryshev - who replaced the injured Alan Dzagoev - scored the second before the break. Artem Dzyuba's goal came mere moments after being introduced before Cheryshev's stunner
Scorers:			ZINSKY (8), 2-0 43' CHER CHERYSHEV (6), 5-0 90'+4	(SHEV (6), 3-0 71' DZYUBA (22), GOLOVIN (17)	and Aleksandr Golovin's free kick sealed the victory.
Referee:			NA (ARG)		See match highlights:
Assistan 4th offic			AIDANA (ARG), Juan Pabl	o BELATTI (ARG)	Russia v Saudi Arabia - 2018 FIFA World Cup Russia™ - Match 1
		andro RIC	CI (BRA) rson DE CARVALHO (BRA		
Substitu			out DZAGOEV (9), in CHE	,	
		64' o	out SAMEDOV (19), in KL	JZIAEV (7),	
	12		ut SMOLOV (10), in DZY	()	
	K.	72' c	out YAHIA ALSHEHRI (8), i	, in FAHAD ALMUWALLAD (19), n HATAN BAHBRI (9), .WI (10), in MUHANNAD ASIRI (20)	
Caution	s: R	US: 88' G	GOLOVIN (17)		
	K	SA: 90'+3	3 TAISEER ALJASSAM (17	7)	
Expulsio	ns: –				

Egypt v. Uruguay

0-1 (0-0)

2	15.06.20	18 17:0	00 EKATERINBURG	27,015
7 AHMEE 13 MOHA) fathi ((Amed Ab	SHENAWY, 2 ALI GABR, 6 AHMED HEGAZ C), 8 TAREK HAMED, 9 MARWAN MOHSE IDELSHAFY, 17 MOHAMED ELNENY, I, 21 TREZEGUET, 22 AMR WARDA	
URU:		z, 9 sua	MENEZ, 3 GODIN (C), 4 VARELA, 6 BENTAI REZ, 10 DE ARRASCAETA, 15 VECINO, 21	
Scorers:		0-1 89′	GIMENEZ (2)	
Referee	:	Bjorn Kl	JIPERS (NED)	
Assistar	nt referees:	Sander V	VAN ROEKEL (NED), Erwin ZEINSTRA (NED)
4th offi	cial:	Milorad	MAZIC (SRB)	
Reserve	assistant r	eferee: M	lilovan RISTIC (SRB)	
Substitutions:		63	0' out TAREK HAMED (8), in SAM MORSY 3' out MARWAN MOHSEN (9), in KAHRAE 2' out AMR WARDA (22), in RAMADAN Si	BA (11),
		59	8' out NANDEZ (8), in SANCHEZ (5), 9' out DE ARRASCAETA (10), in RODRIGU 7' out VECINO (15), in TORREIRA (14)	EZ (7),
Caution	IS:	EGY: 90	0'+3 SAM MORSY (5), 90'+6 AHMED HEC	GAZY (6)
Expulsions:		-		

Uruguay were made to work overtime before finally edging a late 1-0 win over Egypt in their opening Group A contest in Ekaterinburg. Defender Jose Gimenez was the unlikely hero with a towering last-minute winning header, after Egypt had impressed with their organisation. Star forwards Edinson Cavani and Luis Suarez were largely starved of opportunities, although the former hit the post with a free-kick, as Uruguay finished strongly. Egypt's star forward Mohamed Salah failed to make an appearance after injury and the Pharaohs' Russia 2018 opener ended on a sour note.

See match highlights: Egypt v Uruguay - 2018 FIFA World Cup Russia™ - Match 2





Russia v. Egypt

3-1 (0-0)

1-0 (1-0)

42,678

17	19.06.20	18 2	1:00	ST. PETERSBURG	64,468			
RUS:		SHEV, 8	3 GAZI	RIO FERNANDES, 3 KUTEPOV, 4 IGNASHEVIC NSKY, 11 ZOBNIN, 17 GOLOVIN, 18 ZHIRKO\ UBA				
EGY:	23 MOHAMED ELSHENAWY; 2 ALI GABR, 6 AHMED HEGAZY, 7 AHMED FATHI (C), 8 TAREK HAMED, 9 MARWAN MOHSEN, 10 MOHAMED SALAH, 13 MOHAMED ABDELSHAFY, 17 MOHAMED ELNENY, 19 ABDALLA SAID, 21 TREZIGUET							
Scorers:			1-0 47' AHMED FATHI (7, own goal), 2-0 59' CHERYSHEV (6), 3-0 62' DZYUBA (22), 3-1 73' MOHAMED SALAH (10, pen.)					
Referee:		Enrique CACERES (PAR)						
Assistant referees:		Eduardo CARDOZO (PAR), Juan ZORRILLA (PAR)						
4th official:		Cuneyt CAKIR (TUR)						
Reserve assistant referee: Bahattin DURAN (TUR)								
Substitutions:		RUS:	79' ol	ut CHERYSHEV (6), in KUZIAEV (7), ut DZYUBA (22), in SMOLOV (10), ut ZHIRKOV (18), in KUDRIASHOV (13)				
		EGY:	68' ol	ut MOHAMED ELNENY (17), in AMR WARDA ut TREZIGUET (21), in RAMADAN SOBHY (14) ut MARWAN MOHSEN (9), in KAHRABA (11)				
Cautions:		RUS:	84' SI	MOLOV (10)				
		EGY:	57' TF	REZIGUET (21)				
Expulsions:		_						

Russia's delight in their home FIFA World Cup™ continued after a hotly-contested clash with Egypt burst into life in the second half. After a frenetic opening period, lacking the chances the energy and endeavour warranted, Egypt captain Ahmed Fathi handed Russia a gift by deflecting into his own net – already the fifth own-goal at Russia 2018. Denis Cheryshev and Artem Dzyuba then repeated their opening-match heroics by netting twice in three minutes to extinguish almost all of Egypt's remaining hope. Mohamed Salah struck from the penalty spot, but the Pharaohs must rely on Saudi Arabia doing them a favour to keep their slender chance of progression alive.

See match highlights:

Russia v Egypt - 2018 FIFA World Cup Russia™ - Match 17

Uruguay v. Saudi Arabia

18	20.06.2018	18:00	ROSTOV-ON-DON
URU:	1 MUSLERA: 2	2 GIMEN	EZ. 3 GODIN (C), 4 VARELA

 URU: 1 MUSLERA; 2 GIMENEZ, 3 GODIN (C), 4 VARELA, 5 SANCHEZ, 6 BENTANCUR, 7 RODRIGUEZ, 9 SUAREZ, 15 VECINO, 21 CAVANI, 22 CACERES
 KSA: 22 MOHAMMED ALOWAIS; 3 OSAMA HAWSAWI (C), 4 ALI ALBULAYHI, 6 MOHAMMED ALBURAYK, 7 SALMAN ALFARAI, 9 HATAN BAHBRI, 13 YASSER ALSHAHRANI, 14 ABDULLAH OTAYF, 17 TAISEER ALJASSAM, 18 SALEM ALDAWSARI, 19 FAHAD ALMUWALLAD

Scorers: 1-0 23' SUAREZ (9)							
Referee: Clement TURPIN (FRA)							
Assistant referees: Nicolas DANOS (FRA), Cyril GRINGORE (FRA)							
4th official: John PITTI (PAN)							
Reserve assistant referee: Gabriel VICTORIA (PAN)							
Substitutions: URU: 59' out RODRIGUEZ (7), in LAXALT (17), 59' out VECINO (15), in TORREIRA (14), 82' out SANCHEZ (5), in NANDEZ (8)							
KSA: 44' out TAISEER ALJASSAM (17), in HUSSAIN AL 75' out HATAN BAHBRI (9), in MOHAMED KANI 78' out FAHAD ALMUWALLAD (19), in MOHAM ALSAHLAWI (10)	NO (12),						
Cautions: –							

Expulsions:

With the temperatures reaching 32°C, La Celeste had good reason to conserve their energy. They took the lead after 23 minutes, when Luis Suarez sidefooted into an empty net after Saudi goalkeeper Mohammed Alowais had tried and failed to claim a corner.

After moving into pole position to qualify for the next round, the Uruguayans paced themselves, continuing to probe but without exerting themselves too much, despite the fact that a draw with Russia in their final game will leave them second in Group A.

In the lead-up to the match, Saudi Arabia coach Juan Antonio Pizzi had urged his players to be competitive, putting the emphasis more on the right mindset than on strategy and tactics. He has reason to be satisfied despite their elimination. ^{WI (16),} Though not the strongest side in the competition, the Saudis battled hard and had chances to score.

See match highlights:

Uruguay v Saudi Arabia - 2018 FIFA World Cup Russia™ - Match 18



Uruguay v. Russia

3-0 (2-0)

33	25.06.20	18 1	8:00	SAMARA	41,970				
URU:				(C), 6 BENTANCUR, 8 NANDEZ, 9 SUAREZ, NO, 17 LAXALT, 19 COATES, 21 CAVANI, 22 (CACERES				
RUS:	8 GAZINS	KY, 11	ZOBN	TEPOV, 4 IGNASHEVICH, 6 CHERYSHEV, IN, 13 KUDRIASHOV, 15 MIRANCHUK Alexey, UBA, 23 SMOLNIKOV					
Scorers:				AREZ (9), 2-0 23' CHERYSHEV (6, own goal), /ANI (21)					
Referee:		Mala	ng DIEI	DHIOU (SEN)					
Assistant referees:		Djibri	I CAM	ARA (SEN), El Hadji SAMBA (SEN)					
4th official:		Bamla	Bamlak TESSEMA (ETH)						
4th official: Reserve assistant i		eferee:	Hasar	n ALMAHRI (UAE)					
Substitu	tions:	URU:	73' o	ut BENTANCUR (6), in DE ARRASCAETA (10), ut NANDEZ (8), in RODRIGUEZ (7), 3 out CAVANI (21), in GOMEZ (18)					
		RUS:	46' H	ut CHERYSHEV (6), in MARIO FERNANDES (2) T out GAZINSKY (8), in KUZIAEV (7), ut MIRANCHUK Alexey (15), in SMOLOV (10)					
Cautions	5.	URU:	59' BI	ENTANCUR (6)					
		RUS:	9' GA	ZINSKY (8), 27' SMOLNIKOV (23)					
Expulsio	ns:	RUS:	36' (2	2YR) SMOLNIKOV (23)					

Uruguay beat hosts Russia 3-0 thanks to goals from forward duo Luis Suarez and Edinson Cavani, alongside an own goal from Denis Cheryshev, to finish as Group A winners. Suarez opened the scoring in the tenth minute, curling in a free-kick from just outside Russia's penalty area to score his seventh World Cup finals goal, surpassing Diego Forlan in second place all-time for Uruguay. La Celeste's lead was then doubled when Cheryshev scored the sixth own goal at Russia 2018, equalling the record for a single World Cup (1998), after Diego Laxalt's shot took a heavy deflection.

Things went from bad to worse for the hosts when defender Igor Smolnikov was given his marching orders in the 36th minute after receiving two yellow cards.

Attacking changes at the break from Russia head coach Stanislav Cherchesov brought goalscoring opportunities but they could not breach 100-cap Fernando Muslera's goal. Cavani had the final say of the evening when he pounced on an Akinfeev parry following captain Diego Godin's header. Cavani equalled team-mate Suarez's record by scoring at three different World Cups (2010, 2014 and 2018).

See match highlights:

Uruguay v Russia - 2018 FIFA World Cup Russia™ - Match 33

Saud	i Arabia	a v. Eg	ур	t	2-1 (1-1)	
34	25.06.20	18 17:0	0	VOLGOGRAD	36,823	Saudi Arabia and Egypt signed off their 2018 FIFA World Cup™
KSA:	6 MOHAN 13 YASSE	/IMED AL R ALSHAH	bur Hra			participation with an absorbing spectacle at Volgograd Arena that was only settled in the final minute. The match between Group A's two already-eliminated sides had everything: fight,
EGY:	8 TAREK H	iamed, 9 Imed abi	9 MA	ARWAN MOHSEN, 10 MC) Hegazy, 7 Ahmed Fathi, Dhamed Salah, Neny, 19 Abdalla Said,	emotion, goals, broken records and a dramatic twist at the end. Mohamed Salah's neatly-taken lob over the onrushing goalkeeper looked to have knocked the wind out of the Saudi
Scorers:		0-1 22' M 2-1 90'+	00H 5 S/	HAMED SALAH (10), 1-1 4 ALEM ALDAWSARI (18)	15'+6 SALMAN ALFARAJ (7, pen.)	, sails, and they almost conceded a second to the Liverpool
Referee:		Wilmar I	ROLI	DAN (COL)		forward immediately afterwards. However, Juan Antonio Pizzi's team refused to give in and instead scored twice
Assistant	t referees:	Alexand	er G	UZMAN (COL), Cristian E	DE LA CRUZ (COL)	themselves – once at the end of each half.
4th offic	ial:	Ricardo I	MOI	NTERO (CRC)		But not before a unique piece of World Cup history: legendary
Reserve	assistant re	<i>feree:</i> Hi	rosh	ii Yamauchi (JPN)		Pharaohs shot-stopper Essam Elhadary, who at 45 years and
Substitut	tions:			it hatan bahbri (9), in N It Fahad Almuwallad	MUHANNAD ASIRI (20), (19), in YAHIA ALSHEHRI (8)	161 days is now the oldest player ever to feature at the
		64	l' οι	out ABDALLA SAID (19), it MARWAN MOHSEN (9 it TREZIGUET (21), in KAI), in RAMADAN SÒBHY (14),	tournament, superbly thwarted one penalty kick only to be beaten by Salman Alfaraj from 12 yards moments later. Salem Aldawsari rolled home a volley to snatch victory with the
Cautions	5.	EGY: 45	5'+5	ALI GABR (2), 86' AHME	d Fathi (7)	game's final influential touch.
Expulsion	ns:	-				



Saudi Arabia v Egypt - 2018 FIFA World Cup Russia™ - Match 34



GROUP A

Rank	Team	MP	W	D	L	GF	GA	+/-	Pts
1	Uruguay	3	3	0	0	5	0	+5	9
2	Russland	3	2	0	1	8	4	+4	6
3	Saudi Arabia	3	1	0	2	2	7	-5	3
4	Egypt	3	0	0	3	2	6	-4	0

MATCH INFORMATION: GROUP B

Portu	ugal v. S	Spair	ו		3-3 (2-1)	
3 POR:	15.06.20 1 Rui Pat			SOCHI E, 5 RAPHAEL GUERREIRO, 6 JOSE FONT	43,866 E.	Cristiano Ronaldo was Portugal's saviour once again as he scored a hat-trick to secure a draw against Spain. It was the
	7 CRISTIA	NO RC	NALD	Ó (C), 8 JOAO MOUTINHÓ, 11 BERNARI O FERNANDES, 17 GONCALO GUEDES,	do silva,	Real Madrid man's highest goal tally in a FIFA World Cup™ match.
ESP:)S (C),	18 ALE	NACHO, 5 BUSQUETS, 6 INIESTA, 8 KOł 3A, 19 COSTA, 21 SILVA, 22 ISCO		He kicked off with an early penalty, deceiving Nacho inside the box to win it and then stroking the ball home from the spot.
Scorers:		2-1 4	4' CRIS	"IANO RONALDO (7, pen.), 1-1 24' COS" ITIANO RONALDO (7), 2-2 55' COSTA (1 THO (4), 3-3 88' CRISTIANO RONALDO (9),	Fortunately for *La Roja*, Diego Costa was also at his bristlin best, getting the better of the Portugal defence to level the
eferee.	:	Gianlı	uca RO	OCCHI (ITA)		scores. Isco then thumped a rasping drive against the bar. Ye
				BERATORE (ITA), Mauro TONOLINI (ITA)		while Spain dominated possession they were vulnerable on
th offic			SATO (the counter, and it was on the break that Ronaldo put his sid
				AGARA (JPN)		back in front, firing in a drive that David de Gea was unable
Substitu	itions:		69' ol	ut BRUNO FERNANDES (16), in JOAO MA ut BERNARDO SILVA (11), in RICARDO Q ut GONCALO GUEDES (17), in ANDRE SI	UARESMA (20),	hold. Costa scored his second equaliser of the night just after
			77' ol	ıt INIESTA (6), in THIAGO (10), ıt COSTA (19), in ASPAS (17), ıt SILVA (21), in VAZOUEZ (11)		the restart before Nacho atoned for his penalty-box trip on Ronaldo by powering a superb half-volley in off the post,
Caution	s:			RUNO FERNANDES (16)		his first goal for Spain. As the clock ticked down, however, Gerard Pique brought down CR7 just outside the box, with th
Expulsio	ons:	ESP: –	17' Bl	JSQUETS (5)		Portugal star dusting himself down to complete the scoring with a sublime free-kick.

See match highlights:

Morocco v. IR Iran

Expulsions:

0-1 (0-0)

4 15.06.2018 18:00 ST. PETERSBURG 62,548 12 EL KAJOUI; 2 HAKIMI, 5 BENATIA (C), 6 SAISS, 7 ZIYACH, 8 EL AHMADI, 9 EL KAABI, 10 BELHANDA, 14 BOUSSOUFA, 16 AMRABAT Nouredine, MAR: 18 HARIT IRN: 1 BEIRANVAND; 3 HAJI SAFI, 4 CHESHMI, 7 SHOJAEI (C), 8 POURALIGANJI, 9 EBRAHIMI, 10 ANSARIFARD, 11 AMIRI, 18 JAHANBAKHSH, 20 AZMOUN, 23 REZAEIAN Scorers: 0-1 90'+5 BOUHADDOUZ (20, own goal) Referee: Cuneyt CAKIR (TUR) Assistant referees: Bahattin DURAN (TUR), Tarik ONGUN (TUR) Sergei KARASEV (RUS) 4th official Reserve assistant referee: Anton AVERIANOV (RUS) Substitutions: MAR: 76' out AMRABAT Nouredine (16), in AMRABAT (21), 77' out EL KAABI (9), in BOUHADDOUZ (20), 82' out HARIT (18), in DA COSTA (4) IRN: 68' out SHOJAEI (7), in TAREMI (17), 81' out EBRAHIMI (9), in HOSSEINI (19), 85' out JAHANBAKHSH (18), in GHODDOS (14) MAR: 34' EL AHMADI (8) Cautions:

For the second time on Friday, a last-minute goal has transformed the state of a group at the 2018 FIFA World Cup Russia™, and cut down a North African side. While it was Uruguay in the earlier encounter, a heartbreaking own goal sunk Morocco in IR Iran's favour for a 1-0 win. Morocco flew out of the traps in Saint Petersburg, carving out some sensational chances, but Iran easily could have gone in ahead at the break. By contrast, the second-half hardly had an opening worthy of note, until deep in stoppage time when Aziz Bouhaddouz headed into his own net.

Portugal v Spain - 2018 FIFA World Cup Russia[™] - Match 3

See match highlights: Morocco v IR Iran - 2018 FIFA World Cup Russia™ - Match 4



IRN: 10' SHOJAEI (7), 47' JAHANBAKHSH (18), 90'+2 ANSARIFARD (10)



Portugal v. Morocco

1-0 (1-0)

0-1 (0-0)

42,718

19	20.06.20	18 1	5:00	MOSCOW	78,011			
POR:	NO RÒ	DNALD	E, 5 RAPHAEL GUERREIRO, 6 JOSE FONTE, O (C), 8 JOAO MOUTINHO, 10 JOAO MARIC 14 WILLIAM, 17 GONCALO GUEDES, 21 CEL					
MAR:	8 EL AHN	IADI, 1	0 BELH	MI, 4 DA COSTA, 5 BENATIA (C), 7 ZIYACH, HANDA, 13 BOUTAIB, 14 BOUSSOUFA, Jine, 17 DIRAR				
Scorers:		1-0 4	CRIST	TANO RONALDO (7)				
Referee:		Mark	GEIGE	R (USA)				
Assistant	t referees:	Joe Fl	ETCHE	R (CAN), Frank ANDERSON (USA)				
4th offic	ial:	Sergei KARASEV (RUS)						
Reserve a	assistant re	eferee:	Anton	AVERIANOV (RUS)				
Substitut	tions:	POR:	70' ou	Jt BERNARDO SILVA (11), in GELSON MARTIN Jt JOAO MARIO (10), in BRUNO FERNANDES Jt JOAO MOUTINHO (8), in ADRIEN SILVA (23	(16),			
		MAR: 70' out BOUTAIB (13), in EL KAABI (9), 75' out BELHANDA (10), in CARCELA (23), 86' out EL AHMADI (8), in FAJR (11)						
Cautions:		POR: 90'+2 ADRIEN SILVA (23)						
		MAR: 40' BENATIA (5)						
Expulsion	ns:	-						

Cristiano Ronaldo was the star man for Portugal at the 2018 FIFA World Cup[™] for the second match running, scoring the winner against Morocco at the Luzhniki Stadium to eliminate the North Africans. After his hat-trick heroics against Spain in his side's opener claimed a single point, one goal was enough to secure all three today.

Morocco played their part in an enthralling match, their vociferous fans cheering their side on for consistent waves of attack against the stern Portuguese defence. Younes Belhanda came closest for the Atlas Lions, but his header was superbly kept out by Rui Patricio.

In the end, it was a decisive header from Ronaldo that claimed the win, his strike coming after just four minutes. Portugal will come up against a familiar face in Carlos Queiroz in their final Group B fixture, while Morocco will have purely pride to play for when they face Spain.

See match highlights:

Portugal v Morocco - 2018 FIFA World Cup Russia™ - Match 19

IR Iran v. Spain

20 20.06.2018 21:00 KAZAN 1 BEIRANVAND; 3 HAJI SAFI (C), 6 EZATOLAHI, 8 POURALIGANJI, 9 EBRAHIMI, 10 ANSARIFARD, 11 AMIRI, 17 TAREMI, 19 HOSSEINI, IRN: 20 AZMOUN, 23 REZAEIAN 1 DE GEA; 2 CARVAJAL, 3 PIQUE, 5 BUSQUETS, 6 INIESTA, 11 VAZQUEZ, ESP: 15 RAMOS (C), 18 ALBA, 19 COSTA, 21 SILVA, 22 ISCO 0-1 54' COSTA (19) Scorers: Referee: Andres CUNHA (URU) Assistant referees: Nicolas TARAN (URU), Mauricio ESPINOSA (URU) 4th official: Julio BASCUNAN (CHI) Reserve assistant referee: Christian SCHIEMANN (CHI) Substitutions:

IRN: 69' out HAJI SAFI (3), in MOHAMMADI (5), 74' out ANSARIFARD (10), in JAHANBAKHSH (18), 86' out AMIRI (11), in GHODDOS (14) ESP: 71' out INIESTA (6), in KOKE (8), 79' out VAZQUEZ (11), in ASENSIO (20), 89' out COSTA (19), in RODRIGO (9) IRN: 79' AMIRI (11), 90'+2 EBRAHIMI (9) Cautions:

- Expulsions:

IR Iran and Spain rounded off Matchday 2 in Group B, with La Roja securing a deserved 1-0 win to record their first victory at the 2018 FIFA World Cup Russia™.

Fernando Hierro made two changes to Spain's starting line-up following their opening match against Portugal, as Dani Carvajal and Lucas Vazquez respectively replaced Nacho and Koke. However, the Iberians struggled to break down a reshuffled Iranian defence that included Majid Hosseini in place of the injured Roozbeh Cheshmi. Indeed, Spain's first clear opening did not arrive until around the half-hour mark, when David Silva went close with a sideways scissor kick, before narrowly missing the target again just before the break with a deflected shot. The second half started brightly and Gerard Pique, earning his 100th cap for Spain, had a chance from a corner before Sergio Busquets tried his luck from the edge of the penalty area. Team Melli had a sight of goal at the other end of the pitch in the 53rd minute, but Karim Ansarifard's shot could only brush the side netting. Spain took the lead with their next attack a minute later, the ball ricocheting into the net off Diego Costa, who registered his third goal in two matches. Iran grew more adventurous after falling behind and Vahid Amiri almost levelled matters with a header that flew just over.

See match highlights: IR Iran v Spain - 2018 FIFA World Cup Russia™ - Match 20





IR Iran v. Portugal

1-1 (0-1)

2-2 (1-1)

35	25.06.201	8 2	1:00	SARANSK	41,685
IRN:		VI, 11	AMIRI	I SAFI (C), 6 EZATOLAHI, 8 POURALIGANJI, , 17 TAREMI, 18 JAHANBAKHSH, 19 HOSSE EIAN	INI,
POR:	7 CRISTIA	NO RÓ	DNALD	E, 5 RAPHAEL GUERREIRO, 6 JOSE FONTE, O (C), 9 ANDRE SILVA, 10 JOAO MARIO, DO QUARESMA, 21 CEDRIC, 23 ADRIEN SIL	_VA
Scorers:		0-1 4	5' RICA	RDO QUARESMA (20), 1-1 90'+3 ANSARIFAR	D (10, pen.)
Referee:		Enriqu	ue CAC	ERES (PAR)	
Assistant	referees:	Eduar	do CAF	RDOZO (PAR), Juan ZORRILLA (PAR)	
4th offici	al:	Mehd	i ABID	CHAREF (ALG)	
Reserve a	assistant rei	feree:	Anoua	r HMILA (TUN)	
Substitut	ions:	IRN:	70' ou	t HAJI SAFI (3), in MOHAMMADI (5), t JAHANBAKHSH (18), in GHODDOS (14), t EZATOLAHI (6), in ANSARIFARD (10)	
		POR:	84' ou	t RICARDO QUARESMA (20), in BERNARDO : t JOAO MARIO (10), in JOAO MOUTINHO (8) out ANDRE SILVA (9), in GONCALO GUEDES),
Cautions		IRNI	52' H4	11 SAFL(3) 54' AZMOLIN (20)	

autions: IRN: 52' HAJI SAFI (3), 54' AZMOUN (20) POR: 33' RAPHAEL GUERREIRO (5), 64' RICARDO QUARESMA (20), 83' CRISTIANO RONALDO (7), 90' FT CEDRIC (21) Portugal struggled to a 1-1 draw against Iran in Saransk, a result that leaves them on five points, just behind rivals Spain on goals scored. Iran finish with four points and are eliminated despite an encouraging performance, especially in the second half.

Ricardo Quaresma's moment of brilliance just before half-time seemed to have been decisive for the Portuguese, but Karim Ansarifard scored a penalty deep in injury time after Cedric's handball.

Despite the lion's share of possession and chances, it was a frustrating night for the European champions, who could have had an insurance goal earlier except captain Cristiano Ronaldo saw his penalty saved by Iranian goalkeeper Ali Beiranvand.

See match highlights:

IR Iran v Portugal - 2018 FIFA World Cup Russia™ - Match 35

	pain					
· · ·	nain		VII.	nr	\mathbf{n}	co.
_	bailt	· · · ·	VН	U I	υu	

Expulsions:

36	25.06.20	18 20	0:00	KALININGRAD	33,973	
ESP:				AL, 3 PIQUE, 5 BUSQUETS, 6 INIESTA, DS (C), 18 ALBA, 19 COSTA, 21 SILVA, 22 ISC	0	
MAR:	8 EL AHN	/ADÍ, 1	0 BELI	MI, 4 DA COSTA, 6 SAISS, 7 ZIYACH, HANDA, 13 BOUTAIB, 14 BOUSSOUFA (C), dine, 17 DIRAR		
Scorers:				JTAIB (13), 1-1 19' ISCO (22), NESYRI (19), 2-2 90'+1 ASPAS (17)		
Referee	:	Ravsh	an IRN	/ATOV (UZB)		
Assistar	nt referees:	Abdu	khami	dullo RASULOV (UZB), Jakhongir SAIDOV (UZ	B)	
4th offi	cial:	Moha	mmec	Abdulla MOHAMMED (UAE)		
Reserve	assistant r	eferee:	Moha	imed ALHAMMADI (UAE)		
Substitu	itions:	ESP:	74' o	ut COSTA (19), in ASPAS (17), ut THIAGO (10), in ASENSIO (20), ut SILVA (21), in RODRIGO (9)		
			MAR: 63' out BELHANDA (10), in FAJR (11), 72' out BOUTAIB (13), in EN NESYRI (19), 85' out ZIYACH (7), in BOUHADDOUZ (20)			
Cautions:		MAR:	31' D	L AHMADI (8), 29' AMRABAT Noureddine (16 A COSTA (4), 31' BOUSSOUFA (14), L KAJOUI (12), 90'+3 HAKIMI (2)	5),	
Evoulsic	nns.	_				

Expulsions:



Spain's objective at the start of the match was simple: to stay top of Group B. Though already eliminated, Morocco had an objective of their own: to ensure they did not leave the competition goalless.

Morocco were the first to fulfil their aim, as forward Khalid Boutaib capitalised on a misunderstanding between Sergio Ramos and Andres Iniesta to sprint clear and slip the ball under David De Gea with 14 minutes on the clock. Clearly stung, *La Roja* took just five minutes to reply, with Iniesta slipping the perfect pass to Isco, who fired home from close range. That was not the cue for the Spanish machine to click into gear, however, as the Atlas Lions continued to make life difficult for them. Boutaib scampered clear once more only to be denied by De Gea, and though Diego Costa was inches away from converting another pinpoint Iniesta pass before the break, the Moroccans went close yet again when Nourredine Amrabat struck the angle of post and bar with a fizzing drive ten minutes into the second half.

Spain's response to that scare was to keep the ball and bump up their possession stats, though it was the Africans who struck next when Youssef En Nesyri powered home a header from a corner with nine minutes remaining. But just when Morocco though the points were theirs, lago Aspas scored with a fine back-heeled flick in stoppage time as Spain ultimately made first place theirs.

See match highlights:

Spain v Morocco - 2018 FIFA World Cup Russia™ - Match 36

GROUP B

Rank	Team	MP	w	D	L	GF	GA	+/-	Pts
1	Spain	3	1	2	0	6	5	+1	5
2	Portugal	3	1	2	0	5	4	+1	5
3	IR Iran	3	1	1	1	2	2	0	4
4	Morocco	3	0	1	2	2	4	-2	1

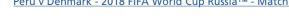
MATCH INFORMATION: GROUP C

Fran	ce v. Aı	ıstra	lia	2-1 (0-0)	
5 FRA: AUS: Scorers: Referee	1 Lloris 10 Mbai 1 Ryan; 15 Jedin	(C); 2 PPE, 11 5 MILL AK (C) 1-0 5 2-1 8	13:00 KAZAN PAVARD, 4 VARANE, 5 UMTITI, 6 POG DEMBELE, 12 TOLISSO, 13 KANTE, 2' LIGAN, 7 LECKIE, 10 KRUSE, 11 NABBC (16 BEHICH, 19 RISDON, 20 SAINSBU 58' GRIEZMANN (7, pen.), 1-1 62' JEDII 31' BEHICH (16, own goal) es CUNHA (URU)	I HERNANDEZ DUT, 13 MOOY, RY, 23 ROGIC	The third matchday of the 2018 FIFA World Cup Russia™ began with the Group C encounter between France and Australia in Kazan. Although Les Bleus made a bright start, stars Kylian Mbappe, Paul Pogba and Antoine Griezmann wer unable to capitalise on their chances. The Aussies gained a foothold in the game after the first 15 minutes, with Hugo Lloris palming their best first-half opportunity clear when
Assistan 4th offic	nt referees: cial: assistant r	Nicol Julio eferee FRA:	as TARAN (URU), Mauricio ESPINOSA (BASCUNAN (CHI) : Christian SCHIEMANN (CHI) 70' out GRIEZMANN (7), in GIROUD (70' out DEMBELE (11), in FEKIR (18), 78' out TOLISSO (12), in MATUIDI (12 64' out NABBOUT (11), in JURIC (9), 72' out ROGIC (23), in IRVINE (22), 84' out KRUSE (10), in ARZANI (17)	(9),	team-mate Corentin Tolisso threatened to deflect a free-kick into his own net. The action then came thick and fast after the interval. After consulting with the video assistant referees (VAR team), referee Andres Cunha awarded France a penalty that Griezmann coolly converted. Samuel Umtiti then handled the ball in the box just a few minutes later, with Mile Jedinak scoring the resulting spot-kick. Didier Deschamps' side ultimately turned the match back in their favour, thanks to ar
Caution Expulsic			76' TOLISSO (12) 13' LECKIE (7), 57' RISDON (19), 87'	BEHICH (16)	own goal from Australia defender Aziz Behich. Both teams will be back in action on Thursday 21 June, when France take on Peru, while Australia will be under pressure against Denmark.

See match highlights: France v Australia - 2018 FIFA World Cup Russia™ - Match 5

Peru v. D	enmai	rk		0-1 (0-0)	
6 16.0	6.2018	19:00	SARANSK	40,502	Denmark edged out Peru thanks to Yussuf Poulsen's second-
PER: 1 G/ 15 F	ALLESE; 2 AMOS, 1	rodri 7 advi	GUEZ (C), 6 TRAUCO, 8 CU NCULA, 18 CARRILLO, 19 Y	EVA, 10 FARFAN, 13 TAPIA, OTUN, 20 FLORES	half goal to join France on three points in Group C of the 201 FIFA World Cup Russia™.
9 JC		Mathi	AER (C), 6 CHRISTENSEN, 7 as, 10 ERIKSEN, 14 DALSGA IO		The Peru fans were out in force in Saransk, making their players feel right at home. Suitably inspired, they dominated the first half but could not make the most of the opportuniti
Scorers:	0-1	59' PC	OULSEN (20)		they created.
Referee:	Bak	ary GA	SSAMA (GAM)		Perhaps the pressure of Peru's 36-year absence from the worl
Assistant refe	rees: Jear	n Claud	de BIRUMUSHAHU (BDI), Ab	delhak ETCHIALI (ALG)	finals weighed heavy on their shoulders, with Christian Cueva
4th official:	Mel	ndi ABI	D CHAREF (ALG)		missing a penalty just before the break. Playing a more patie
Reserve assist	ant refere	e: Ano	uar HMILA (TUN)		game, the Danes were unable to generate any clear-cut
Substitutions:	PER	85′ (out FLORES (20), in GUERRE out FARFAN (10), in RUIDIAZ out TAPIA (13), in AQUINO ((11),	chances as the first half ended goalless. Adopting a more adventurous approach after the restart,
	DEN	67' (out KVIST (7), in SCHONE (1 out SISTO (23), in BRAITHW. out CHRISTENSEN (6), in JOI	AITE (11),	Denmark were rewarded when Christian Eriksen's precise through-ball allowed Poulsen to open the scoring. Though the South Americans piled the pressure on in search of an
Cautions:	PER	: 38'	Tapia (13)		equaliser, the Danes held firm, with keeper Kasper Schmeiche
	DEN	<i>l:</i> 86′ l	DELANEY (8), 90'+3 POULSE	EN (20)	pulling off some fine stops.
Expulsions:	-				·
					See match highlights:









France v. Peru

1-0 (1-0)

FRA: 1 7 21	GRIEZM 1 HERNA	E); 2 P ANN, 9 NDEZ	avare 9 giro	EKATERINBURG D, 4 VARANE, 5 UMTIT UD, 10 MBAPPE, 13 K JEZ, 6 TRAUCO, 8 CUE	ànte, 14 matuidi,	32,789	France needed a lone first-half strike from teenage sensation Kylian Mbappe to edge past Peru and end the South American's hopes of reaching Russia 2018's Round of 16. France's all-star side were made to work overtime before
15		Ś, 17 A		CULA, 18 CARRILLO, 1			subduing a brave Peru in front of a buoyant South American- flavoured crowd.
Scorers:		1-0 34	1' MBA	PPE (10)			La Blanquirroja enjoyed good periods throughout the match and were outplayed only in the final quarter-hour of the first
Referee:		Mohai	mmed	Abdulla MOHAMMED	(UAE)		half. It was at that point that Mbappe broke the deadlock wit
		Mohai	med A	LHAMMADI (UAE), Ha	san ALMAHRI (UAE)		
4th official:	:	lanny	SIKAZ\	NE (ZAM)			a close-range tap-in. It proved enough for France to maintain
Reserve ass	sistant rei	eree:	Jerson	DOS SANTOS (ANG)			their lead at the top of Group C and shore up a ticket to the
Substitutior	ns:	FRA: 75' out MBAPPE (10), in DEMBELE (11), 80' out GRIEZMANN (7), in FEKIR (18), 89' out POGBA (6), in NZONZI (15)					last 16. Peru can consider themselves unlucky with Paolo Guerrero denied and Pedro Aquino hitting the post. Peru's campaign is
	 PER: 46' HT out YOTUN (19), in FARFAN (10), 46' HT out RODRIGUEZ (2), in SANTAMARIA (4), 82' out CUEVA (8), in RUIDIAZ (11) 		n SANTAMARIA (4),		now over after successive 1-0 defeats.		
Cautions:		FRA:	16' M/	ATUIDI (14), 86' POGB/	A (6)		See match highlights:
		PER:	23' GL	JERRERO (9), 81' AQUI	NO (23)		<u>France v Peru - 2018 FIFA World Cup Russia™ - Match 21</u>
Expulsions:		-					

1-1 (1-1)

Denmark v. Australia

22	21.06.20	18 1	6:00	SAMARA	40,727			
9 JORGEN		NSEN N	Aathia	NER (C), 6 CHRISTENSEN, 8 DELANEY, s, 10 ERIKSEN, 14 DALSGAARD, 17 LARSEN, SEN, 23 SISTO				
				7 LECKIE, 10 KRUSE, 11 NABBOUT, 13 MOO EHICH, 19 RISDON, 20 SAINSBURY, 23 ROGIC				
Scorers:		1-0 7	' ERIKS	SEN (10), 1-1 38' JEDINAK (15, pen.)				
Referee:		Anto	nio MA	ATEU (ESP)				
Assistan	t referees:	Pau C	EBRIA	N (ESP), Roberto DIAZ (ESP)				
4th offic	tial:	Bamla	Bamlak TESSEMA (ETH)					
Reserve	assistant re	eferee:	Juan	Carlos MORA (CRC)				
Substitutions:		DEN:		ut POULSEN (20), in BRAITHWAITE (11), ut JORGENSEN Mathias (9), in CORNELIUS (21	1)			
		AUS:	75' o	ut KRUSE (10), in ARZANI (17), ut NABBOUT (11), in JURIC (9), ut ROGIC (23), in IRVINE (22)				
Cautions	5.	DEN:	37' P	OULSEN (20), 84' SISTO (23)				

Expulsions:

Denmark and Australia played in an evenly-fought, intense contest, ending in a 1-1 draw in their second match in Group C at the 2018 FIFA World Cup Russia™ in Samara. Christian Eriksen opened the scoring in the seventh minute when Nicolai Jorgensen laid off a well-placed pass for the Tottenham Hotspur star to beyond Socceroos keeper Mat Ryan. However a Yussuf Poulsen handball inside the Danish area following a VAR review - presented Australia the break they need. Mile Jedinak converted the resulting penalty and a yellow card for Poulsen means he will miss Denmark's next match.

With the high intensity continuing into the second period, both teams creating scoring opportunities, but to no avail. The result sees Australia end a run of four consecutive World Cup defeats, while Denmark are unbeaten in their last 17 games.

See match highlights:

Denmark v Australia - 2018 FIFA World Cup Russia™ - Match 22



Denmark v. France

0-0

37	26.06.20	018 17	7:00	MOSCOW		78,011	The first goalless draw of the 2018 FIFA World Cup Russia™
		HWAIŤI	E, 13	AER (C), 6 CHRISTENSEN, JORGENSEN Mathias, 14 STO			has seen Denmark progress to the Round of 16, joining today's opponents France - who top Group C ahead of the Danes. With ten changes across the two sides, there was a certain lack
FRA:	16 Mani 9 Giroui	DANDA D, 11 D	; 3 KI Embe	MPEMBE, 4 VARANE (C), ELE, 13 KANTE, 15 NZON	7 griezmann, 8 le ZI, 19 sidibe, 21 hei	emar, Rnandez	of cohesion to each team's play. Christian Eriksen went closest for the Danes on two occasions, either side of the interval.
Scorers:		-					The first chance saw him denied by a combination of Steve
Referee:		Sandr	o RIC	CI (BRA)			Mandanda - the oldest French player to make his World Cup
Assistant	referees:	Emers	on D	E CARVALHO (BRA), Mai	celo VAN GASSE (BF	RA)	debut, aged 33 - and Lucas Hernandez. After the break, the
4th offici	ial:	Gianlu	uca R(OCCHI (ITA)			No10 snatched at an opening after some nice build-up play.
Reserve a	assistant r	eferee:	Mau	ro TONOLINI (ITA)			France, for their part, looked largely uninspired - even with
Substitut	tions:		75' c	out SISTO (23), in FISCHE out CORNELIUS (21), in D 2 out DELANEY (8), in LE	OLBERG (12),		their talisman Antoine Griezmann starting up front. Kylian Mbappe made a late cameo, but his introduction could not break the deadlock.
			68' c	out HERNANDEZ (21), in out GRIEZMANN (7), in Fl out DEMBELE (11), in MB	EKIR (18),		See match highlights: Denmark v France - 2018 FIFA World Cup Russia™ - Match 37
Cautions		DEN:	45'+	3 JORGENSEN (13)			
Expulsion	<u> 15.</u>	_					

0-2 (0-1)

Australia v. Peru

38	26.06.20	18 1	7:00	SOCHI	44,073
AUS:				7 LECKIE, 9 JURIC, 10 KRUSE, 13 MOOY, HICH, 19 RISDON, 20 SAINSBURY, 23 ROGIC	
PER:				IARIA, 6 TRAUCO, 8 CUEVA, 9 GUERRERO (C 17 ADVINCULA, 18 CARRILLO, 19 YOTUN, 2	
Scorers:		0-1 1	8' CAF	RRILLO (18), 0-2 50' GUERRERO (9)	
Referee	:	Serge	ei KARA	ASEV (RUS)	
Assistar	nt referees:	Anto	n AVER	RIANOV (RUS), Tikhon KALUGIN (RUS)	
4th offi	cial:	Ryuji	SATO ((JPN)	
Reserve	assistant r	eferee	: Toru S	SAGARA (JPN)	
Substitu	itions:	AUS:	58' ol	ut JURIC (9), in CAHILL (4), ut KRUSE (10), in ARZANI (17), ut ROGIC (23), in IRVINE (22)	
		PER:	63' ol	T out YOTUN (19), in AQUINO (23), ut TAPIA (13), in HURTADO (7), ut CARRILLO (18), in CARTAGENA (16)	
Caution	S:	AUS:		DINAK (15), 60' ARZANI (17), DGIC (23), 88' MILLIGAN (5)	
		PER:	45' Y	OTUN (19), 79' HURTADO (7)	
Expulsic	ons:	-			

Yet to find the net at this FIFA World Cup™, Peru finally struck when it mattered least to see off Australia 2-0 in their last Group C encounter. Already eliminated, Los Incas set about their task with calmness and patience before breaking the deadlock with their first chance on 18 minutes, Andre Carrillo volleying a splendid effort inside the far post from a cross. It was a wonderful finish and a memorable moment, sparking joy among the sea of Peru supporters decked out in red. For Australia, that early goal was a damaging blow to their hopes of clinching a spot in the last 16. The Socceroos needed a victory combined with a France win against Denmark to advance, but the situation in the other game began to matter far less after Paolo Guerrero doubled the deficit five minutes after the break, adding to his assist for the opener. Although Tim Cahill came on for his first taste of action in three games, Australia remained short of ideas. Instead, Peru maintained their dominance to soften the blow of their early exit, the South Americans putting in another impressive performance - and this time ending with the goals to show for it.



See match highlights: Australia v Peru - 2018 FIFA World Cup Russia™ - Match 38

GROUP C

Rank	Team	MP	w	D	L	GF	GA	+/-	Pts
1	France	3	2	1	0	3	1	+2	7
2	Denmark	3	1	2	0	2	1	+1	5
3	Peru	3	1	0	2	2	2	0	3
4	Australia	3	0	1	2	2	5	-3	1

MATCH INFORMATION: GROUP D

7	16.06.20 ⁻	18 1	6:00	MOSCOW	44,190	The action at Moscow's Spartak Stadium got off to a thrilling
ARG:		14 N		GLIAFICO, 5 BIGLIA, 10 MESS ERANO, 16 ROJO, 17 OTAME		start with the match between FIFA World Cup™ veterans Argentina and debutants Iceland. Despite stamping their authority on the game's opening stages, La Albiceleste
ISL:	7 GUDML	JNDS: DGAS	50N Jo ON, 14	AEVARSSON, 6 SIGURDSSON hann, 8 BJARNASON, 10 SIGI 4 ARNASON, 17 GUNNARSSC	JRĎSSÓN Gylfi,	struggled to find space against a deep-lying Icelandic defence The breakthrough came in the 19 th minute when Sergio Aguero fired the ball home on the turn to give Argentina a 1
Scorers	:	1-0 1	9' AG	UERO (19), 1-1 23' FINNBOG	ASON (11)	lead. The South Americans' joy was short-lived, however, as
Referee	<u>).</u>	Szym	on MA	ARCINIAK (POL)		Alfred Finnbogason made history by scoring his country's firs
Assistar	nt referees:	Pawe	I SOK	OLNICKI (POL), Tomasz LISTKIE	WICZ (POL)	ever World Cup goal just four minutes later.
4th offi	icial:	Wilm	ar ROl	LDAN (COL)		Lionel Messi had the biggest opportunity to take the lead
Reserve	e assistant re	feree	: Alexa	ander GUZMAN (COL)		in the second half, but his penalty was saved by Iceland
Substitu	utions:	ARG.	75′ o	ut BIGLIA (5), in BANEGA (7), ut DI MARIA (11), in PAVON (ut MEZA (13), in HIGUAIN (9)	22),	goalkeeper Hannes Halldorsson. Although Argentina continued to press for a goal, they were repeatedly denied b the Nordic side's staunch defensive efforts.
		ISL:	76′ o	ut GUDMUNDSSON Johann (ut GUNNARSSON (17), in SKL ut FINNBOGASON (11), in SIG	JLASON (23),	See match highlights:
Cautior	ns:	-				<u>Argentina v Iceland - 2018 FIFA World Cup Russia™ - Match 7</u>
Expulsio	ons:	-				

8	16.06.20	18 21:00	KALININGRAD	31,136
CRO:			ALJKO, 3 STRINIC, 4 PERISIC, 6 LOVREN, 7 RAK ODRIC (C), 17 MANDZUKIC, 18 REBIC, 21 VID	
			U, 4 NDIDI, 5 EKONG, 6 BALOGUN, 8 ETEBO, L (C), 11 MOSES, 12 SHEHU, 18 IWOBI	
Scorers:		1-0 32' E	TEBO (8, own goal), 2-0 71' MODRIC (10, pen.)
Referee	:	Sandro RI	CCI (BRA)	
Assistar	nt referees:	Emerson I	DE CARVALHO (BRA), Marcelo VAN GASSE (BR	A)
4th official:		Antonio N	/IATEU (ESP)	
Reserve	assistant r	eferee: Pau	CEBRIAN (ESP)	
Substitu	itions:	78′	out KRAMARIC (9), in BROZOVIC (11), out REBIC (18), in KOVACIC (8), out MANDZUKIC (17), in PJACA (20)	
		72′	out IWOBI (18), in MUSA (7), out IGHALO (9), in IHEANACHO (14), out MIKEL (10), in NWANKWO (13)	
Caution	IS:	CRO: 30'	RAKITIC (7), 89' BROZOVIC (11)	
		NGA: 70'	EKONG (5)	
Expulsic	ons:	-		

No shots on target, one goal. The statistics at half-time during Croatia's meeting with Nigeria reflected an opening 45 minutes shaded by the Balkan side - but largely dominated by defenders. Ivan Perisic went closest to hitting the target with an effort from 20m after a quarter of an hour, but in the end it was Nigeria's Oghenekaro Etebo who brought joy to the huge Croatian contingent in Kaliningrad, beating his own goalkeeper following a corner.

Cautious in the first half, Nigeria came out with more purpose after the break, only for Dejan Lovren and Domagoj Vida to keep Odion Ighalo well and truly quiet. In fact, just as the Super Eagles began turning up the pressure on Danijel Subasic's goal, the *Vatreni* (The Fiery Ones) responded by doubling their lead, Luka Modric converting from the spot after William Ekong held Mario Mandzukic in the box. It was no less than Modric deserved after a superb display that earned him the Budweiser Man of the Match award.

See match highlights:







Argentina v. Croatia

0-3 (0-0)

23	21.06.20	18 2	1:00	NIZHN		GOROD				43,319
ARG:	23 CABA 13 MEZA 19 AGUE	14 M								
CRO:	23 SUBAS 10 MODR									
Scorers:		0-1 5	3' REBI	IC (18), ()-2 80'	MODR	IC (10), 0)-3 90'+	1 RAK	ITIC (7)
Referee:		Ravsh	an IRN	ATOV (UZB)					
Assistant	referees:	Abdu	khamio	dullo RA	SULOV	(UZB), .	Jakhongi	r SAIDO	V (UZI	3)
4th offic	ial:	Norbe	ert HAl	JATA (TA	AH)					
Reserve a	assistant re	feree:	Bertra	nd BRIA	L (NCL)					
Substitut	ions:	ARG:	6' out	ut AGUE SALVIO ut PEREZ	(18), ir	PAVO), 5		
		CRO:	82' ou		Ċ (4), ir	n KOVA	ARIC (9) CIC (8), KA (5)		ut	
Cautions	:	ARG:	51' M	ERCADO) (2), 8	5' OTAN	MENDI (1	7), 87' /	ACUN.	A (8)
		CRO:		BIC (18) CORLU		1ANDZL	JKIC (17)), 67' VR	SALJK	:0 (2),
Expulsior	ns:	-								

Croatia advanced to the Round of 16 for the second time in their history after cruising to victory over Argentina. With Lionel Messi lacking in inspiration, *La Albiceleste* paid for their defensive frailties on a dark night and are now on the verge of exiting the competition.

The eastern Europeans were content to sit back in the first half, aware that Jorge Sampaoli's side had the greater need to attack. Though Argentina tried to take the initiative and enjoyed the lion's share of possession, they were unable to convert it into chances, with Sergio Aguero and a visibly ill-atease Messi largely anonymous. And when the South Americans finally carved out a clear-cut opportunity, Enzo Perez contrived to shoot wide with the goal gaping.

Showing more ambition after the restart, the Croatians promptly revealed the shortcomings of their opponents' rearguard. A penetrating presence on the right, Ante Rebic capped a fine display by capitalising on a Willy Caballero error with a superb finish.

Sampaoli turned to his bench for an immediate solution, and though Gonzalo Higuain, Paulo Dybala and Cristian Pavon all showed flashes of inspiration after coming on, there was to be no revival. Taking full advantage of Argentina's lack of composure at the back, Luka Modric and Ivan Rakitic both scored to compound their misery.

See match highlights:

Argentina v Croatia - 2018 FIFA World Cup Russia™ - Match 23

Nige	ria v. Ic	elar	nd		2-0 (0-0)	
24	22.06.20	18	18:00	VOLGOGRAD	40,904	Nigeria got their first win of the 2018 FIFA World Cup Russia™
NGA:				, 4 NDIDI, 5 EKONG, 6 BAL SES, 14 IHEANACHO, 22 OI		by beating tournament debutants Iceland 2-0 in Volgograd. The result means the race for second place in Group D will go down
ISL:	10 SIGUF	RDSSC	N Gylfi	AEVARSSON, 6 SIGURDSSC , 11 FINNBOGASON, 14 AR , 18 MAGNUSSON, 19 GISL	NASÓN,	the last game on 26 June. Ultimately, three teams will compete f a spot in the Round of 16 on the final day, with the Super Eagles still able to top the pool ahead of already-qualified Croatia.
Scorers:		1-0 4	19' MU	SA (7), 2-0 75' MUSA (7)		The hero of the match was undoubtedly Ahmed Musa, who
Referee.	:	Mat	CONG	ier (NZL)		came alive in the second half and played superbly, scoring both
Assistan	nt referees:	Simo	n LOU	NT (NZL), Tevita MAKASINI ((TGA)	Nigerian goals. His first finish in particular will surely live long in
4th offi	cial:	Rica	do MC	NTERO (CRC)		the memory as one of the goals of the tournament: he controlle
Reserve	assistant r	eferee	: Hiros	hi YAMAUCHI (JPN)		Victor Moses' cross with one touch, setting himself up for an
Substitu	itions:	NGA	85' o	T out IDOWU (2), in EBUEH ut IHEANACHO (14), in IGH ut ETEBO (8), in IWOBI (18)	IALO (9),	unstoppable half-volley with his second. Both Musa's strikes wer warmly received by the crowd at the Volgograd Arena, many of whom are familiar with the striker from his spells at CSKA Mosco
		ISL:	71′ o	ut SIGURDSSON Ragnar (6) ut BODVARSSON (22), in SI ut GUNNARSSON (17), in S	GURDARSON (9),	Interestingly, while the Super Eagles took control in the second half, in the first they failed to register a single shot on target on Hannes Halldorsson's goal. The Icelanders came close to narrowi
Caution	s:	NGA	.: 44' IC	OOWU (2)		the deficit towards the end of the match, but their main star Gyl
Expulsic	ons:	-				Sigurdsson spurned a glorious chance from the penalty spot.

See match highlights: Nigeria v Iceland - 2018 FIFA World Cup Russia™ - Match 24





Nigeria v. Argentina

Iceland v. Croatia

1-2 (0-1)

1-2 (0-0)

39	26.06.20	18 21:00	ST. PETERSBURG	64,468	A late Marc
NGA:			4 NDIDI, 5 EKONG, 6 BALOGUN, 7 MUSA,), 11 MOSES, 14 IHEANACHO, 22 OMERUO		World Cup a win to ha
ARG:		(C), 11 DI M	NDO, 3 TAGLIAFICO, 7 BANEGA, 9 HIGUAIN, ARIA, 14 MASCHERANO, 15 PEREZ, 16 ROJ		volleyed La Nigerian he
Scorers: Referee:		0-1 14' MES Cuneyt CAk	SI (10), 1-1 51' MOSES (11, pen.), 1-2 86' R SIR (TUR)	OJO (16)	Victor Mose earn Nigeria Messi open
Assistan 4th offic		Bahattin DU Bjorn KUIPE	RAN (TUR), Tarik ONGUN (TUR) RS (NED)		South Amer
		,	er VAN ROEKEL (NED)		tournament
Substitut	tions:	90' oi	T out IHEANACHO (14), in IGHALO (9), ut OMERUO (22), in IWOBI (18), out MUSA (7), in NWANKWO (13)		Denied a se onto the po competition
		72' oi	ut PEREZ (15), in PAVON (22), ut DI MARIA (11), in MEZA (13), ut TAGLIAFICO (3), in AGUERO (19)		Super Eagle Nigeria's fif
Cautions	5.	NGA: 32' BA	ALOGUN (6), 90'+1 MIKEL (10)		Argentina,
		<i>ARG:</i> 49' M	ASCHERANO (14), 64' BANEGA (7), 90'+4 N	/IESSI (10)	See match h
Expulsio	ns:	-			Nigeria y A

os Rojo goal sent Argentina into the 2018 FIFA Russia™ knockout stages in dramatic style. Needing ve any chance of progression, the defender Albiceleste 2-1 in front in the 86th minute to break arts.

es's second-half penalty looked to be enough to a a crucial point, cancelling out a stunning Lionel er. A raucous and partisan crowd roared on the ricans, with Messi's superb thigh control and ding a huge emotional release after a frustrating

cond when Francis Uzoho tipped his free-kick ost, Argentina looked to be drifting out of the n, only for Rojo to score the winner against the es for the second finals running. In turn he inflicted th World Cup defeat from five meetings with all by a solitary goal.

nighlights:

Nigeria v Argentina - 2018 FIFA World Cup Russia™ - Match 39

icere		outi	a		12(00)	
40	26.06.20	18 2	1:00	ROSTOV-ON-DON	43,472	Cr
ISL:	7 GUDML	JNDSS	ON Joł	AEVARSSON, 5 INGASON, 6 SIGURDSS nann, 8 BJARNASON, 10 SIGURDSSON I GUNNARSSON (C), 18 MAGNUSSON	l Gylfi,	in Pe qu
CRO:				ERISIC, 5 CORLUKA, 8 KOVACIC, 9 KR DVAJ, 15 CALETA-CAR, 19 BADELJ, 20		Ci 2(
Scorers				DELJ (19), 1-1 76' SIGURDSSON Gylfi (* ISIC (4)	10, pen.),	lc
Referee	e:	Antor	nio MA	ATEU (ESP)		th
Assista	nt referees:	Pau C	EBRIA	N (ESP), Roberto DIAZ (ESP)		0
4th off	ficial:	John	PITTI (I	PAN)		cr
Reserve	e assistant re	eferee:	Gabri	el VICTORIA (PAN)		fi
Substit	utions:	ISL:		ut SIGURDSSON Ragnar (6), in SIGUR		C
				ut FINNBOGASON (11), in GUDMUNE ut BJARNASON (8), in TRAUSTASON (go
		CRO:	70' o	ut MODRIC (10), in BRADARIC (14), ut PJACA (20), in LOVREN (6), ut KOVACIC (8), in RAKITIC (7)		M st th
Cautio	ns:	ISL:		ALLFREDSSON (20), 64' FINNBOGASC AEVARSSON (2)	ON (11),	cc
		CRO:	14' P.	JACA (20), 83' JEDVAJ (13)		G
Expulsi	ons:	-				tc

roatia beat Iceland 2-1 in Rostov-on-Don in an exciting match n which the Icelanders also had one eye on events in Saint etersburg, where Argentina and Nigeria were also battling to ualify from Group D. Yet in compiling their third straight win, roatia condemned their opponents to an early exit from the 018 FIFA World Cup Russia™.

eland made them work for the points, though. Overrun by he Croatians in the early stages, they began to push forward n learning that Argentina had taken the lead in their game, reating four good chances in the closing ten minutes of the irst half. Alfred Finnbogasson passed up one of them, while roatia keeper Lovre Kalinic did his bit to keep the game oalless.

Iilan Badelj put Zlatko Dalic's side ahead with a right-footed trike eight minutes after the restart. Sverrir Ingason then humped a header against the bar before Birkir Bjarnason ontrived to miss a gilt-edged chance.

iylfi Sigurdsson pulled the northerners level from the spot o send their fans wild, and when Argentina scored their late winner, Iceland found themselves just a goal away from going through. Yet their dreams were shattered in the final minutes when Ivan Perisic scampered clear to secure the points for Croatia.



See match highlights:

Iceland v Croatia - 2018 FIFA World Cup Russia[™] - Match 40

GROUP D

Rank	Team	MP	w	D	L	GF	GA	+/-	Pts
1	Croatia	3	3	0	0	7	1	+6	9
2	Argentina	3	1	1	1	3	5	-2	4
3	Nigeria	3	1	0	2	3	4	-1	3
4	Iceland	3	0	1	2	2	5	-3	1

MATCH INFORMATION: GROUP E

Brazi	l v. Sw	itzei	lanc	l i	1-1 (1-0)	
9	17.06.20	18 2	1:00	ROSTOV-ON-DON	43,109	Brazil looked all set to party at one stage but ended up
BRA:		IAR, 1	1 PHILI) SILVA, 3 MIRANDA, 5 CASEMIRO, PPE COUTINHO, 12 MARCELO (C), LIAN		trapped in Switzerland's intricate defensive web, with a 1-1 draw a fair result as the two sides made their Group E debuts at the 2018 FIFA World Cup Russia™.
SUI:		AMI, 1		TEINER (C), 5 AKANJI, 9 SEFEROVIC RIGUEZ, 14 ZUBER, 15 DZEMAILI, 2		Having dominated possession but without creating clear-cut chances, the tournament favourites took the lead after 20
Scorers:		1-0 2	0' PHI	LIPPE COUTINHO (11), 1-1 50' ZUBE	R (14)	minutes thanks to the kind of strike Philippe Coutinho has
Referee:		Cesa	r RAM	OS (MEX)		become known for: a spectacular curling drive from outside
Assistan	t referees:	Marv	in TOR	RENTERA (MEX), Miguel HERNAND	EZ (MEX)	the box that curled right into the far corner of Yann Sommer
th offic	cial:	John	PITTI (PAN)		net.
Reserve	assistant n	eferee	Gabri	iel VICTORIA (PAN)		It looked as if the Rostov night would have a samba beat, but
Substitu	tions:	BRA:	67′ o	ut CASEMIRO (5), in FERNANDINHC ut PAULINHO (15), in RENATO AUG ut GABRIEL JESUS (9), in ROBERTO	USTÓ (8),	the Swiss had other ideas. Maintaining their intensity, they conjured up an equaliser just after the restart, with Steven Zuber nodding home from inside the six-yard box. The five-
		SUI:	80' o	ut BEHRAMI (11), in ZAKARIA (17), ut SEFEROVIC (9), in EMBOLO (7), ut LICHTSTEINER (2), in LANG (6)		time world champions promptly lost their poise, and though they created some late chances, both their finishing and their play was slightly off key.
Caution	s:	BRA:	47′ C	ASEMIRO (5)		play was slightly off key.
		SUI:	31' LI	CHTSTEINER (2), 65' SCHAER (22),	68' BEHRAMI (11)	See match highlights:
Expulsio	ns:	-				Brazil v Switzerland - 2018 FIFA World Cup Russia™ - Match 9

0-1 (0-0)

41,432

Costa Rica v. Serbia

Expulsions:

10 17.06.2018 16:00 SAMARA CRC: 1 NAVAS; 2 ACOSTA, 3 GONZALEZ, 5 BORGES, 6 DUARTE, 10 RUIZ (C), 11 VENEGAS, 15 CALVO, 16 GAMBOA, 20 GUZMAN, 21 URENA 1 STOJKOVIC; 3 TOSIC, 4 MILIVOJEVIC, 6 IVANOVIC, 9 MITROVIC, 10 TADIC, 11 KOLAROV (C), 15 MILENKOVIC, 20 MILINKOVIC-SAVIC, 21 MATIC, 22 LIAJIC SRB:

ZTWATC	., ZZ L	AIC					
Scorers:	corers: 0-1 56' KOLAROV (11)						
Referee:	Malar	ng DIEDHIOU (SEN)					
Assistant referees:	Djibri	CAMARA (SEN), El Hadji SAMBA (SEN)					
4th official:	Bamla	aku WEYESA (ETH)					
Reserve assistant re	eferee:	Tikhon KALUGIN (RUS)					
Substitutions:	CRC:	60' out VENEGAS (11), in BOLANOS (7), 66' out URENA (21), in CAMPBELL (12), 73' out GUZMAN (20), in COLINDRES (9)					
	SRB:	70' out LJAJIC (22), in KOSTIC (17), 83' out TADIC (10), in RUKAVINA (2), 90' out MITROVIC (9), in PRIJOVIC (8)					
Cautions:	CRC:	22' CALVO (15), 56' GUZMAN (20)					
	SRB:	59' IVANOVIC (6), 90'+8 PRIJOVIC (8)					

Serbia edged Costa Rica 1-0 after Aleksandar Kolarov scored the third direct free-kick of the 2018 FIFA World Cup Russia™. In a tightly-contested duel at the Samara Arena, with both teams creating several goalscoring chances, it was Serbia's day, as the Orlovi put a precious three points on the board.

See match highlights:

Costa Rica v Serbia - 2018 FIFA World Cup Russia[™] - Match 10





Brazil v. Costa Rica

2-0 (0-0)

25	22.06.20 ⁷	18 1	5:00	ST. PETERSBURG	64,468
BRA:		ŃEYN	1AR, 1	SILVA (C), 3 MIRANDA, 5 CASEN PHILIPPE COUTINHO, 12 MARC R	
CRC:				GONZALEZ, 5 BORGES, 6 DUA AS, 16 GAMBOA, 20 GUZMAN,	
Scorers:		1-0 9	0'+1 P	ILIPPE COUTINHO (11), 2-0 90'	+7 NEYMAR (10)
Referee:		Bjorn	KUIPE	S (NED)	
Assistant	referees:	Sande	er VAN	ROEKEL (NED), Erwin ZEINSTRA	(NED)
4th offic	ial:	Dami	r SKON	INA (SVN)	
Reserve a	assistant re	feree:	Jure P	APROTNIK (SVN)	
Substitut	ions:	BRA:	68' ol	out WILLIAN (19), in DOUGLAS t PAULINHO (15), in ROBERTO F out GABRIEL JESUS (9), in FERN,	IRMINO (20),
		CRC:	75' ol	t URENA (21), in BOLANOS (7), t GAMBOA (16), in CALVO (15), t GUZMAN (20), in TEJEDA (17)	
Cautions	:	BRA:	81' N	YMAR (10), 81' PHILIPPE COUTI	NHO (11)
		CRC:	84' A	OSTA (2)	
Expulsior	ns:	-			

Brazil broke Costa Rican hearts as they snatched a last-minute 2-0 win in Saint Petersburg. While late goals from Philippe Coutinho and Neymar kick-start their 2018 FIFA World Cup Russia™, back-to-back defeats have ended the Central Americans' hopes of progression.

A Seleção controlled the game from start to finish, averaging two-thirds of possession while largely camped in the Costa Rican half. Chances were slim in the opening period, with the best falling to Los Ticos' Celso Borges as they threatened on the counter-attack.

Brazil got their eye in after the break, though, finally fashioning the clear-cut opportunities they had been threatening. While Gabriel Jesus rattled the bar, it took until the start of stoppage time for Coutinho to pounce on a loose ball before Neymar side-footed home with virtually the final kick of the game.

See match highlights:

Brazil v Costa Rica - 2018 FIFA World Cup Russia™ - Match 25

Serbia	a v. Sw	vitze	rlan	d	1	-2 (1-0)	
26	22.06.20	18 2	0:00	KALININGRAD		33,167	Knowing that victory over Switzerland would have taken then
	10 TADIC	, 11 [°] K	OLARC	C, 4 MILIVOJEVIC, 6 IVANO VV (C), 15 MILENKOVIC, 1 C, 21 MATIC		- ,	into the last 16, Serbia made a fast start to the match. After causing Yann Sommer problems with his first header of the night, Aleksandar Mitrovic made no mistake with his second t
		AMI, 1		TEINER (C), 5 AKANJI, 9 S RIGUEZ, 14 ZUBER, 15 DZ			put his side ahead with five minutes gone. Having done the hardest part, the Serbians wanted more.
Scorers: Referee:				ovic (9), 1-1 52' Xhaka I (ger)	(10), 1-2 90' SHA	QIRI (23)	Driven on by Dusan Tadic, who was in inspired form down the right flank, they strove to extend their lead. The Swiss hung
	referees:			CH (GER), Stefan LUPP (GI	ER)		in, patiently putting moves together but without genuinely
4th officia	al:	Nawa	f SHU	KRALLA (BHR)			threatening. Blerim Dzemaili had their best chance half an hour in, forcing Serbia keeper Vladimir Stojkovic to push the
Reserve a	assistant re	eferee:	Yaser	TULEFAT (BHR)			ball clear.
Substituti	ions:	SRB:		ut KOSTIC (17), in LJAJIC ut MILIVOJEVIC (4), in RAI			Rejuvenated after the break, the Swiss took just seven
		SUI:	73′ o	T out SEFEROVIC (9), in G ut DZEMAILI (15), in EMB(l out ZUBER (14), in DRMI	DLO (7),		minutes to pull level, thanks to Granit Xhaka's sublime drive from outside the box. The angle of post and bar then denied Xherdan Shaqiri, though the diminutive Swiss forward would
Cautions:	:	SRB:		IILINKOVIC-SAVIC (20), 39 2 MATIC (21), 87' MITROV),	have the last laugh. Sprinting clear of the Serbian defence as injury time approached, Shagiri planted the ball beneath the
		SUI:	90'+1	SHAQIRI (23)			advancing Stojkovic to move his side into second place in the
Expulsion	ns:	-					pool.

See match highlights: Serbia v Switzerland - 2018 FIFA World Cup Russia™ - Match 26



Serbia v. Brazil

0-2 (0-1)

41	27.06.20	18 2	1:00	MOSCOW	44,190			
SRB:		DVIĊ,	15 MIL	vina, 9 mitrovic, 10 tadic, 11 kolarov Enkovic, 17 kostic, 20 milinkovic-savic				
BRA:		ŃEYN	/IAR, 1	SILVA, 3 MIRANDA (C), 5 CASEMIRO, 9 GAB 1 PHILIPPE COUTINHO, 12 MARCELO, 15 PAU ER				
Scorers:		0-1 3	6' Pau	LINHO (15), 0-2 68' THIAGO SILVA (2)				
Referee:		Alirez	a FAGI	HANI (IRN)				
Assistant	referees:	Reza	Reza SOKHANDAN (IRN), Mohammadreza MANSOURI (IRN)					
4th offic	ial:	Jair N	Jair MARRUFO (USA)					
Reserve a	assistant re	feree:	Anoua	ar HMILA (TUN)				
Substitut	tions:	SRB:	82' ol	ut LJAJIC (22), in ZIVKOVIC (7), ut KOSTIC (17), in RADONJIC (18), ut MITROVIC (9), in JOVIC (19)				
		BRA:	66' ol	ut MARCELO (12), in FILIPE LUIS (6), ut PAULINHO (15), in FERNANDINHO (17), ut PHILIPPE COUTINHO (11), in RENATO AUGI	USTO (8)			
Cautions	:	SRB:	33' LJ	AJIC (22), 48' MATIC (21), 70' MITROVIC (9)				
Expulsior	<i>าร:</i>	-						

Brazil will face Mexico in a FIFA World Cup Round of 16 clash in Samara after they won Group E by beating Serbia 2-0 at the Spartak Moscow Stadium.

The South Americans thus finished on seven points from three matches, while Serbia were left facing an early flight home after failing to get the win they so desperately needed. Brazil took the lead in the 36th minute when Paulinho raced through to on to through ball by Philippe Coutinho to lob over the on-rushing goalkeeper Vladimir Stojkovic. Serbia pushed for an equaliser but lacked the cutting edge and were caught by a classic suck-punch when Thiago Silva headed

home powerfully from an outswinging Neymar corner on 68 minutes. See match highlights:

Serbia v Brazil - 2018 FIFA World Cup Russia™ - Match 41

Switze	erland	v. Cost	ta Rica	2-2 (1-0)	
42 2	27.06.201	8 21:00	NIZHNI NOVGORO	D 43,319	Switzerland needed a point from their final Group E game
1	1 SOMME 11 BEHRA 22 SCHAE	MI, 13 RC	DRIGUEZ, 15 DZEMAILI	7 EMBOLO, 10 XHAKA, 18 GAVRANOVIC,	to make sure of a place in the Round of 16 at the 2018 FIFA World Cup Russia™, and they got it with a 2-2 draw against Costa Rica. Though Los Ticos were already out of the
				ies, 8 oviedo, 9 colindres, 9 Waston, 20 guzman	competition, they at least had the consolation of scoring their first goals of the competition and collecting their first points.
Scorers:		2-1 88' D	ZEMAILI (15), 1-1 56' W RMIC (19), 2-2 90'+3 S(The Central Americans made an enterprising start as they sought to atone for their two earlier defeats. Determined no
Referee:			Turpin (Fra)		to leave Russia as the only goalless side in the tournament,
		Nicolas D	ANOS (FRA), Cyril GRING	GORE (FRA)	,,,,,,,,,,,,,,,,,,,,,,,,,,,,,,,,,,,,,,,
4th officia	al:	Norbert H	iauata (tah)		they struck the woodwork twice in the opening ten minutes.
Reserve as	ssistant rei	feree: Ber	trand BRIAL (NCL)		As in their two previous games, the Swiss were slow out of t
Substitutio	ons:	69'	out BEHRAMI (11), in Z out GAVRANOVIC (18), out SHAQIRI (23), in LA	in DRMIC (19),	blocks, but eventually managed to stem the Tico tide before taking the lead on 31 minutes, with Stephan Lichtsteiner crossing into the box and Blerim Dzemaili lashing home a loc
		90'	out COLINDRES (9), in V +1 out GUZMAN (20), in +3 out GAMBOA (16), i	AZOFEIFA (14),	ball. Die Nati struggled for inspiration after the break, their
Cautions:			(),	AKARIA (17), 83' SCHAER (22)	55 1
cautions.				IPBELL (12), 89' WASTON (19)	midfield short on ideas and their incursions into the oppositi
Expulsions		-	GAMBOA (10), 25 CAN	11 DELE (12), 05 WASTON (15)	box proving all too rare. Finding themselves still in the game Costa Rica levelled through a fine Kendall Waston header.



See match highlights: Switzerland v Costa Rica - 2018 FIFA World Cup Russia™ - Match 42

Though the Swiss regained the lead late on, the Costa

GROUP E

Rank	Team	MP	w	D	L	GF	GA	+/-	Pts
1	Brazil	3	2	1	0	5	1	+4	7
2	Switzerland	3	1	2	0	5	4	+1	5
3	Serbia	3	1	0	2	2	4	-2	3
4	Costa Rica	3	0	1	2	2	5	-3	1

MATCH INFORMATION: GROUP F

74' out GUARDADO (18), in MARQUEZ (4)

GER: 83' MUELLER (13), 84' HUMMELS (5)

MEX: 40' MORENO (15), 90' HERRERA (16)

Germany v. Mexico 0-1 (0-1) Mexico pulled off a historic victory in the opening game of 17.06.2018 18:00 MOSCOW 78.011 11 2018 FIFA World Cup Russia Group F, defeating World Cup 1 NEUER (C); 2 PLATTENHARDT, 5 HUMMELS, 6 KHEDIRA, 7 DRAXLER, GER: 8 KROOS, 9 WERNER, 10 OEZIL, 13 MUELLER, 17 BOATENG, 18 KIMMICH holders Germany 1-0 in front of a fervent - and full - Luzhniki 13 OCHOA; 2 AYALA, 3 SALCEDO, 7 LAYUN, 11 VELA, 14 HERNANDEZ, 15 MORENO, 16 HERRERA, 18 GUARDADO (C), 22 LOZANO, 23 GALLARDO Stadium. MFX. Juan Carlos Osorio's masterplan worked to perfection, with El Tri soaking up the long spells of German possession and Scorers: 0-1 35' LOZANO (22) hitting Die Nationalmannschaft on the counter-attack. Hirving Referee: Alireza FAGHANI (IRN) Lozano's strike was a result of a swift break, with green Assistant referees: Reza SOKHANDAN (IRN), Mohammadreza MANSOURI (IRN) shirts swarming forwards and the PSV Eindhoven man coolly 4th official Mohammed Abdulla MOHAMMED (UAE) converting past Manuel Neuer. Reserve assistant referee: Mohamed AI HAMMADI (UAF) Joachim Low's side played their part in an enthralling GER: 60' out KHEDIRA (6), in REUS (11) Substitutions: 79' out PLATTENHARDT (2), in GOMEZ (23), encounter, with Toni Kroos hitting a free kick against the 86' out WERNER (9), in BRANDT (20) crossbar. Their efforts were ultimately in vain, with the MEX: 58' out VELA (11), in ALVAREZ (21), Mexicans claiming all three points. 66' out LOZANO (22), in JIMENEZ (9)

See match highlights:

Germany v Mexico - 2018 FIFA World Cup Russia™ - Match 11

Sweden v. Korea Republic

Cautions:

Expulsions:

1-0 (0-0)

12	18.06.20	18 15:00	NIZHNI NOVGOROD	42,300
SWE:			4 Granqvist (C), 6 Augustinsson, 7 Larss) Forsberg, 17 Claesson, 18 Jansson, 20 1	
KOR:			PARK, 7 SON, 9 KIM Shinwook, 11 HWANG, sung, 19 KIM Younggwon, 20 JANG	13 KOO,
Scorers:		1-0 65' GI	RANQVIST (4, pen.)	
Referee.		Joel AGUI	LAR (SLV)	
Assistan	t referees:	Juan ZUM	BA (SLV), Juan Carlos MORA (CRC)	
4th offic	cial:	Norbert H	AUATA (TAH)	
Reserve	assistant r	<i>eferee:</i> Bert	rand BRIAL (NCL)	
Substitu	tions:	77'	out EKDAL (8), in HILJEMARK (15), out TOIVONEN (20), in THELIN (22), out LARSSON (7), in SVENSSON (13)	
		66'	out PARK (6), in KIM Minwoo (12), out KIM Shinwook (9), in JUNG Wooyoung (1 out KOO (13), in LEE Seungwoo (10)	5),
Caution	s:	<i>SWE:</i> 61'	CLAESSON (17)	
		KOR: 13'	KIM Shinwook (9), 55' HWANG (11)	
Expulsio	ns:	-		

Following an absence of 12 long years, Sweden marked their return to the FIFA World Cup™ in style in the opening match of Group F. The desire of Janne Andersson's charges was there for all to see as they emerged victorious over a disappointing Korea Republic.

The Swedes were rewarded for an enterprising performance in which they created a series of goalscoring chances. As much due to their own profligacy as to the opposition backline, the hoards of Scandinavian fans in Nizhny Novgorod were made to wait until the second half before the deadlock was broken. The Taeguk Warriors conceded a penalty in the 65th minute following confirmation by VAR, and Swedish captain Andreas Granqvist shouldered the responsibility, coolly converting the resulting spot kick.

Korea Republic pushed hard to find a way back into the game, but to no avail. Their disappointing series of results at the World Cup continues: they have now gone six matches without a win, a run that dates back to their victory over Greece in 2010.

See match highlights:

Sweden v Korea Republic - 2018 FIFA World Cup Russia™ - Match 12





Germany v. Sweden

2-1 (0-1)

27	23.06.20	18 21:00	SOCHI	44,287
GER:			FOR, 7 DRAXLER, 8 KROOS, 9 WERNER, 11 EDIGER, 17 BOATENG, 18 KIMMICH, 19 RU	
SWE:		ON, 8 EKDA	3 LINDELOF, 4 GRANQVIST (C), 6 AUGUSTIN L, 9 BERG, 10 FORSBERG, 17 CLAESSON,	ISSON,
Scorers:		0-1 32' TC	DIVONEN (20), 1-1 48' REUS (11), 2-1 90'+5	KROOS (8)
Referee	:	Szymon M	Iarciniak (Pol)	
Assistar	nt referees:	Pawel SOK	COLNICKI (POL), Tomasz LISTKIEWICZ (POL)	
4th offi	cial:	Ryuji SATC) (JPN)	
Reserve	assistant r	<i>eferee:</i> Toru	I SAGARA (JPN)	
Substitu	itions:	46'	out RUDY (19), in GUENDOGAN (21), HT out DRAXLER (7), in GOMEZ (23), out HECTOR (3), in BRANDT (20)	
		78' (out CLAESSON (17), in DURMAZ (21), out TOIVONEN (20), in GUIDETTI (11), out BERG (9), in THELIN (22)	
Caution	IS:	GER: 71' I	BOATENG (17)	
		SWE: 52'	EKDAL (8), 90'+7 LARSSON (7)	
Expulsic	ons:	GER: 82'	(2YR) BOATENG (17)	

The atmosphere at Fisht Stadium in Sochi was raucous and intense on Saturday as Germany and Sweden went toe-to-toe in a Group F match that more than lived up to expectations. Keeping supporters on the edge of their seat until the dying seconds, Toni Kroos's incredible free-kick secured all three points for the reigning world champions with a 2-1 victory. The game started as it would go on: Germany attacked Robin Olsen's goal with abandon, but the Swedish rearguard stood firm. However, like against Mexico, the counter-attacking sucker punch was their downfall. Having already threatened, Ola Toivonen found a way past the imposing Manuel Neuer

with a fantastic lob just after the half-hour mark. Low rallied his troops and sent on Mario Gomez at half-time to bolster the German front line, but it was the irrepressible Marco Reus who conjured up an equaliser, the ball bouncing in off his knee. Despite enjoying the lion's share of possession, Germany continued to squander chances, with Gomez missing the most clear-cut opportunity.

Jerome Boateng's sending-off for a second yellow card in the 82nd minute hardly improved matters for Germany, nor did Olsen's stunning reflex saves or a Julian Brandt shot that came back off the post. However, the Blagult No1 could do nothing about Kroos' stoppage-time winner, which flew past him like a rocket and put an end to his team's hopes of taking something from the game.

See match highlights:

Germany v Sweden - 2018 FIFA World Cup Russia™ - Match 27

Kore	a Repul	olic v. N	Nexico	1-2 (0-1)	
28	23.06.20 ⁷	18 18:00	ROSTOV-ON-DON	43,472	Amid scorching heat in Rostov and a cauldron-like atmosphere
KOR:	23 JO; 2 I 16 KI (C),	EE Yong, 7 17 LEE Jae	7 SON, 8 JU, 11 HWANG, 12 KIM N esung, 18 MOON, 19 KIM Younggw	√linwoo, von, 20 JANG	created by almost 20,000 fans, Mexico beat Korea Republic 2-1 in Group F to put one foot in the 2018 FIFA World Cup Russia™
MEX:	15 MORE		EDO, 7 LAYUN, 11 VELA, 14 HERN/ RRERA, 18 GUARDADO (C), 21 AL\ LLARDO		knockout stage. El Tri initially struggled to break down the Koreans, who set up in a defensive tactical shape and left the livewire Son
Scorers:		0-1 26' VE 1-2 90'+3	ELA (11, pen.), 0-2 66' HERNANDE2 3 SON (7)	Z (14),	Heungmin to plough a lone furrow up front. However, after
Referee:	:	Milorad N	1AZIC (SRB)		Carlos Vela's 26 th -minute penalty had broken the deadlock,
Assistan	nt referees:	Milovan R	ISTIC (SRB), Dalibor DJURDJEVIC (S	RB)	the Mexicans were able to breathe easier and better guard
4th offic	cial:	John PITTI	(PAN)		themselves against counter attacks thereafter. Even so, Guillormo Ochoa was called into action to provent Son from
Reserve	assistant re	<i>feree:</i> Gab	oriel VICTORIA (PAN)		Guillermo Ochoa was called into action to prevent Son from equalising shortly before half-time.
Substitu	itions:	77'	out JU (8), in LEE Seungwoo (10), out MOON (18), in JUNG Wooyour out KIM Minwoo (12), in HONG (1		The Taeguk Warriors were forced to come out of their shell and push forward as the match wore on, but this more open
		71′	out GUARDADO (18), in MARQUE out LOZANO (22), in CORONA Jesu out VELA (11), in DOS SANTOS Gio	us (17),	approach suited Mexico down to the ground, paving the way for them to double their lead. El Tri fans in Rostov Arena were in full voice after Javier Hernandez struck in the 66 th minute
Caution	IS:		KIM Younggwon (19), 63' LEE Yon LEE Seungwoo (10), 80' JUNG Woo		and will have gone away with high hopes that their country will finally break their Bound of 16 hopedon their year

and will have gone away with high hopes that their country will finally break their Round of 16 hoodoo this year. As for Korea Republic, Son's stoppage-time screamer from outside the box will have served as scant consolation given that the result left them staring elimination in the face.

See match highlights:

Korea Republic v Mexico - 2018 FIFA World Cup Russia™ -Match 28



Expulsions:



Korea Republic v. Germany

Mexico v. Sweden

2-0 (0-0)

0-3 (0-0)

43 27.06.2018 17:00 KAZAN 41.835 KOR: 23 JO; 2 LEE Yong, 5 YUN, 7 SON (C), 13 KOO, 14 HONG, 15 JUNG, 17 LEE Jaesung, 18 MOON, 19 KIM Younggwon, 20 JANG 1 NEUER (C); 3 HECTOR, 5 HUMMELS, 6 KHEDIRA, 8 KROOS, 9 WERNER, 10 OEZIL, 11 REUS, 14 GORETZKA, 15 SUELE, 18 KIMMICH GER. 1-0 90'+3 KIM Younggwon (19), 2-0 90'+6 SON (7) Scorers: Referee: Mark GEIGER (USA) Assistant referees: Joe FLETCHER (CAN), Frank ANDERSON (USA) 4th official: Julio BASCUNAN (CHI) Reserve assistant referee: Christian SCHIEMANN (CHI) Substitutions: KOR: 56' out KOO (13), in HWANG (11), 69' out MOON (18), in JU (8), 79' out HWANG (11), in GO (22) GER: 58' out KHEDIRA (6), in GOMEZ (23), 63' out GORETZKA (14), in MUELLER (13), 78' out HECTOR (3), in BRANDT (20) KOR: 9' JUNG (15), 23' LEE Jaesung (17), Cautions: 48' MOON (18), 65' SON (7) Expulsions:

Korea Republic's historic 2-0 win over Germany in Kazan may not have been enough for the Taeguk Warriors to progress to the Round of 16 from Group F, but it will nevertheless go down as a result for the ages as the reigning champions were also eliminated from the 2018 FIFA World Cup[™] at the first hurdle.

The pattern of the first half was as expected, with Germany trying to set the tempo and the South Koreans looking to hit them on the break. However, neither team seriously threatened to score and the only dangerous chance was from a swerving Koo Jacheol free-kick that caused Manuel Neuer some difficulty, but the goalkeeper managed to block it and then flick the ball away just in time before Son Heungmin could get to the rebound.

Die Nationalmannschaft had a glorious opportunity to break the deadlock at the start of the second period but Leon Goretzka's header was brilliantly saved by Jo Hyeonwoo. Timo Werner went close shortly after that following excellent interplay between Mesut Ozil and Marco Reus, as Germany started to push forward with greater purpose. That left the east Asians with room to exploit on the counter-attack, but they were unable to take advantage due to wayward final balls. However, ultimately it was a defender, Kim Younggwon, who scored to pave the way for the South Koreans' historic triumph, before Son sealed the victory with a late second.

See match highlights:

Korea Republic v Germany - 2018 FIFA World Cup Russia™ -Match 43

I CA		a cucii		0 3 (0 0)			
44	27.06.20	18 19:00	EKATERINBURG	33,061			
MEX:	15 MORE		DO, 7 LAYUN, 11 VELA, 14 HERNAN RERA, 18 GUARDADO (C), 21 ALVA LARDO				
SWE:			3 LINDELOF, 4 GRANQVIST (C), 6 AU ., 9 BERG, 10 FORSBERG, 17 CLAES				
Scorers:			IGUSTINSSON (6), 0-2 62' GRANQVI VAREZ (21, own goal)	ST (4, pen.),			
Referee:	:	Nestor PITA	ANA (ARG)				
Assistan	t referees:	Hernan MA	AIDANA (ARG), Juan Pablo BELATTI (ARG)			
4th offic	cial:	Andres CU	NHA (URU)				
Reserve	assistant re	eferee: Mau	ricio ESPINOSA (URU)				
Substitu	itions:	s: MEX: 65' out GALLARDO (23), in FABIAN (8), 75' out GUARDADO (18), in CORONA Jesus (17), 89' out LAYUN (7), in PERALTA (19)					
		68' c	out LARSSON (7), in SVENSSON (13), out BERG (9), in THELIN (22), out EKDAL (8), in HILJEMARK (15)				
Caution	s:		ALLARDO (23), 61' MORENO (15), .AYUN (7)				
		SWE: 26' L	ARSSON (7), 88' LUSTIG (2)				
Expulsio	ins:	-					

Sweden turned in a perfect performance to reach the Round of 16 in style with a 3-0 victory over Group F pace-setters Mexico. El Tri were only saved from a cruel exit due to Germany's defeat against Korea Republic.

The Europeans started in powerful fashion, dominating goalscoring opportunities and constantly looking dangerous in the air. However, they had to wait until five minutes into the second half to break the deadlock, as Ludwig Augustinsson swept home at the back post.

Looking for a two goal win to guarantee progression, Sweden doubled their advantage when Andreas Granqvist converted from the penalty spot just past the hour mark. And the Blagula were in dreamland with 16 minutes remaining after Mexico defender Edson Alvarez forced the ball over his own line. Mexico built late momentum but Sweden remained impressively resolute at the back. And in remarkable scenes, a wave of noise swept through the arena in the dying minutes as the massive Mexican contingent received news of the unexpected result in Kazan.

See match highlights: Mexico v Sweden - 2018 FIFA World Cup Russia™ - Match 44

GROUP F

Rank	Team	MP	w	D	L	GF	GA	+/-	Pts
1	Sweden	3	2	0	1	5	2	+3	6
2	Mexico	3	2	0	1	3	4	-1	6
3	Korea Republik	3	1	0	2	3	3	0	3
4	Germany	3	1	0	2	2	4	-2	3

MATCH INFORMATION: GROUP G

Belg	ium v. P	ana	ma		3-0 (0-0)	
13 BEL: PAN: Scorers. Referee Assistar 4th offi	18.06.201 1 COURTO 9 LUKAKU 15 MEUN 1 PENEDC 6 GOMEZ 21 RODRI : : : : : : : : : : : : :	18 1 DIS; 2 J, 10 H IER, 2(); 2 M , 7 PEI GUEZ 1-0 4 Janny Jerson Ryuji <i>iferee:</i> <i>BEL:</i> <i>BEL:</i>	8:00 ALDER HAZAR D BOY/ URILLC REZ, 8 Jose Li T' MEF SIKAZ D DOS SATO (Toru S 74' ol 83' ol 90' ol 63' ol 63' ol 63' ol 63' ol 63' ol 73' ol 14' M	WEIRELD, 5 VERTONGHEN, D Eden (C), 11 CARRASCO, ATA D, 4 ESCOBAR, 5 TORRES Ro BARCENAS, 11 COOPER, 15 Jiz RTENS (14), 2-0 69' LUKAKU WE (ZAM) SANTOS (ANG), Zakhele SIW	43,257 6 WITSEL, 7 DE BRUYNE, 14 MERTENS, DAVIS, 20 GODOY, (9), 3-0 75' LUKAKU (9) /ELA (RSA) ELEE (19), 0 Thorgan (16),) Gabriel (9), 0/AZ (10), EN (5), 88' DE BRUYNE (7) (8), 49' COOPER (11),	The first-half proceedings did not come as a major surprise, as Panama stuck together and worked for each other in building a wall that Belgium's talented individuals were unable to breach. Though lacking imagination, Les Diables Rouges still created the clearest chances, with Panama captain Roman Torres working wonders to put a dangerous cross from Kevin De Bruyne out for a corner with 22 minutes gone. Frustrated and empty-handed at the break, Romelu Lukaku, Eden Hazard and Dries Mertens returned reinvigorated, not least the Napoli man, who had the Belgium fans cheering when he fired a sumptuous volley past Jaime Penedo just two minutes into the second half. Having finally taken the lead, the men in red found their rhythm and the space in which to express themselves, with Lukaku getting in on the act. After opening his account with a header from a superb De Bruyne cross, he coolly clipped the ball home following a penetrating Hazard run. At last Belgium could breathe easy, their World Cup campaign safely under way. As for Panama, they will need to up their game when they take on England and Tunisia.
,						See match highlights: Belgium v Panama - 2018 FIFA World Cup Russia™ - Match 13

Tunisia v. England

1-2 (1-1)

14	18.06.20	18 2 [.]	1:00	VOLGOGRAD	41,064
TUN:	8 BEN YC	DUSSEF	Fakhr	USSEF Syam, 4 MERIAH, eddine, 9 BADRI, 10 KHAZRI (C), DUL, 13 SASSI, 17 SKHIRI, 23 SLITI	
ENG:				ER, 5 STONES, 6 MAGUIRE, 7 LINGARD, IE (C), 10 STERLING, 12 TRIPPIER, 18 YOUNG	,
Scorers:		0-1 1	1' KAN	IE (9), 1-1 35' SASSI (13, pen.), 1-2 90'+1 KA	NE (9)
Referee	÷	Wilma	ar ROL	DAN (COL)	
Assistar	nt referees:	Alexa	nder G	UZMAN (COL), Cristian DE LA CRUZ (COL)	
4th offi	cial:	Ricard	lo MO	NTERO (CRC)	
Reserve	assistant r	eferee:	Hirosł	ni YAMAUCHI (JPN)	
Substitu	itions:	TUN:	74' ol	ut HASSEN (22), in BEN MUSTAPHA (1), ut SLITI (23), in BEN AMOR (14), ut KHAZRI (10), in KHALIFA (19)	
		ENG:	80' ol	ut STERLING (10), in RASHFORD (19), ut ALLI (20), in LOFTUS-CHEEK (21), t out LINGARD (7), in DIER (4)	
Caution	IS:	ENG:	33' W	/ALKER (2)	
Expulsic	ons:	-			

England snatched victory in the dying moments of their opening fixture against Tunisia at the 2018 FIFA World Cup Russia™ at the Volgograd Arena. Immediately establishing a firm hold on their encounter, Gareth Southgate's team created a series of excellent chances before Harry Kane scored the opener, reacting quickest to a rebound and slotting home from close range.

Nevertheless, the north Africans refused to lose heart after conceding or even when their goalkeeper Mouez Hassan was forced off through injury shortly afterwards. The Eagles of Carthage remained organised and disciplined, putting pressure on England all over the pitch and patiently waiting for an opening. Their opportunity finally came when Kyle Walker committed a foul in the English penalty area, allowing Ferjani Sassi to level from the spot.

In the second half, Tunisia sat deep and hardly created any promising chances, but captain Kane stepped up to the plate, heading home his second of the match in additional time, again from close range, to save the day for the Three Lions.

See match highlights: <u>Tunisia v England - 2018 FIFA World Cup Russia™ - Match 14</u>



Belgium v. Tunisia

Expulsions:

5-2 (3-1)

29	23.06.20	18 1	5:00	MOSCOW	44,190
BEL:	7 DE BRU	YNĖ, S) LUKA	WEIRELD, 5 VERTONGHEN, 6 WITSEL, KU, 10 HAZARD Eden (C), 11 CARRASCO, NIER, 20 BOYATA	
TUN:	8 BEN YO	USSEF	Fakhre	BEN YOUSSEF Syam, 4 MERIAH, 7 KHAOUI, eddine, 9 BADRI, 10 KHAZRI (C), 11 BRONN, SI, 17 SKHIRI	
Scorers:		2-1 1 4-1 5	8' BRO 1' HAZ	xRD Eden (10, pen.), 2-0 16' LUKAKU (9), NN (11), 3-1 45'+2 LUKAKU (9), 'ARD Eden (10), 5-1 90' BATSHUAYI (21), HAZRI (10)	
Referee:		Jair N	1ARRUI	FO (USA)	
Assistant	referees:	Corey	/ ROCK	WELL (USA), Juan ZUMBA (SLV)	
4th offic	ial:	Andre	es CUN	IHA (URU)	
Reserve a	assistant re	feree:	Nicola	is TARAN (URU)	
Substitut	ions:	BEL:	68' ol	ut LUKAKU (9), in FELLAINI (8), ut HAZARD Eden (C,10), in BATSHUAYI (21), ut MERTENS (14), in TIELEMANS (17)	
		TUN:	41' ou	ut BRONN (11), in NAGUEZ (21), ut BEN YOUSSEF Syam (2), in BEN ALOUANE ut SASSI (13), in SLITI (23)	(3),
Cautions	:	TUN:	14' SA	SSI (13)	
Expulsior	ns:	-			

Romelu Lukaku and Eden Hazard each scored twice and substitute Michy Batshuayi added a deserved fifth as Belgium cruised past Tunisia to edge closer to a place in the Round of 16.

Lukaku's clinically taken brace, coming in the wake of a double against Panama in the Red Devils' opening match, established him as Belgium's most prolific scorer at a single FIFA World Cup™. Hazard kicked off the scoring by opening his account at Russia 2018 in the sixth minute from the penalty spot, before Lukaku doubled the Red Devils' lead after 16 minutes with an angled left-foot finish.

The Carthage Eagles pulled a goal back courtesy of a Dylan Bronn header but Lukaku then made it 3-1 in first-half stoppage time with a dinked finish to convert Thomas Meunier's clever through ball. Hazard then got his second in the 51st minute of a thrilling contest from a defence-splitting Kevin de Bruyne pass before Belgium substitute Batshuayi and Tunisia skipper Wahbi Khazri rounded off the scoring. The North Africans' World Cup hopes now hang by a thread and they will need Panama to beat England in tomorrow's match to stand any chance of continuing in this competition.

See match highlights:

Belgium v Tunisia - 2018 FIFA World Cup Russia™ - Match 29

Engla	and v. P	anama		6-1 (5-0)	
30	24.06.20	8 15:00	NIZHNI NOVGOROD	43,319	England hit a brittle Panama side for six to seal qualification
ENG:		lsón, 9 ka	KER, 5 STONES, 6 MAGUIRE, 7 LINGA NE (C), 10 STERLING, 12 TRIPPIER, 18		for the 2018 FIFA World Cup Russia™ knockout stage, a result that booked Belgium's Round of 16 berth too while eliminating Los Canaleros and Tunisia. Only top spot in Group
PAN:	6 GOMEZ	, 7 PEREZ,	.O, 4 ESCOBAR, 5 TORRES Roman (C 3 BARCENAS, 11 COOPER, 15 DAVIS, RIGUEZ Jose Luiz		G will be on the line when the Three Lions and Red Devils do battle next time out.
Scorers:			NES (5), 2-0 22' KANE (9, pen.), 3-0 : ONES (5), 5-0 45'+1 KANE (9, pen.), LOY (23)		Gareth Southgate's team once again showcased their dead-bal prowess: two of their goals were penalties and a further two were headers from a corner and free-kick respectively. As for
4th offic	nt referees: cial:	Ghead GR Redouane Norbert H.	ISHA (EGY) ACHIK (MAR), Waleed AHMED (SDN AUATA (TAH))	the Panamanians, they knew in advance that they would have to be clinical to stand any chance of getting something out of the game. Instead, they spurned the first two opportunities of
Substitu		ENG: 63' 63'	rand BRIAL (NCL) out KANE (9), in VARDY (11), out LINGARD (7), in DELPH (17), out TRIPPIER (12), in ROSE (3)		the match and then promptly capitulated, finding themselves 2-0 down shortly after. John Stones headed home a brace, while Harry Kane hit
		69' 69'	but GODOY (20), in AVILA (19), but BARCENAS (8), in ARROYO (16), but GOMEZ (6), in BALOY (23)		the tournament's second hat-trick so far, twice converting convincingly from the spot and then completing his treble
Cautions	S:		LOFTUS-CHEEK (21) COOPER (11), 44' ESCOBAR (4), 72' N	URILLO (2)	when a Ruben Loftus-Cheek shot flicked off him and be diverted into the net.

Despite taking a pummelling, Panama also had grounds to celebrate when they scored their first-ever World Cup goal courtesy of a fine finish from 12 yards from Felipe Baloy.

See match highlights: England v Panama - 2018 FIFA World Cup Russia™ - Match 30





England v. Belgium

0-1 (0-0)

45	28.06.20	18 2	20:00	KALININGRAD	33,973
ENG:		5, 17 C)ELPH,	4 DIER (C), 5 STONES, 11 VARDY, 15 CAHILL 19 RASHFORD, 21 LOFTUS-CHEEK, DLD	1
BEL:	17 TIELEI	MANS,	18 JA	ERMAELEN, 8 FELLAINI, 16 HAZARD Thorgan, NUZAJ, 19 DEMBELE, 20 BOYATA, 21 BATSHI ONCKER	
Scorers:		0-1 5	51' JAN	NUZAJ (18)	
Referee.	:	Dami	ir SKO	MINA (SVN)	
Assistan	nt referees:	Jure I	PRAPR	OTNIK (SVN), Robert VUKAN (SVN)	
4th offi	cial:	Moh	amme	d Abdulla MOHAMMED (UAE)	
Reserve	assistant r	eferee	: Moh	amed ALHAMMADI (UAE)	
Substitu	itions:	ENG:		IT out STONES (5), in MAGUIRE (6), out ALEXANDER-ARNOLD (22), in WELBECK (1	4)
		BEL:		out VERMAELEN (3), in KOMPANY (4), out JANUZAJ (18), in MERTENS (14)	
Caution	s:	BEL:	19' T	IELEMANS (17), 33' DENDONCKER (23)	
Expulsic	ons:	-			

With both teams already through to the Round of 16 before a ball had been kicked and relatively little riding on this encounter, the England and Belgium coaches rang the changes compared to their previous fixtures. As a result, there was unsurprisingly a disjointed and somewhat subdued feel to the game right from the off, with many players struggling to find their bearings.

That is not to say there were no chances. The Belgians were the first to threaten. Jordan Pickford denied Mousa Dembele early on before keeping out Marouane Fellaini. Trent Alexander-Arnold then saw his cross-shot whistle narrowly past the post on the half-hour mark and Ruben Loftus-Cheek failed to find the target with a header four minutes later. However, that was about as good as it got in the first half, leaving the crowd at the Kaliningrad Stadium craving more action after the break. Soon enough, Adnan Januzaj ensured that the fans would go home having got their money's worth. With just six minutes on the clock in the second period, the Belgium attacking midfielder dropped a shoulder, skipped past Danny Rose and curled a sumptuous left-footed strike into the top corner. To their credit, the Three Lions did not lie down after going behind. Phil Jones had an opportunity to equalise after an hour and Marcus Rashford twice went close, but Belgium held on to secure their third win in as many matches at Russia 2018 and clinch top spot in the group.

See match highlights: England v Belgium - 2018 FIFA World Cup Russia™ - Match 45

Pana	ama v. T	unisia	a		1-2 (1	-0)	
46	28.06.20 ⁴	18 21	:00	SARANSK	37,	168	Tunisia will fly home with their first win at the FIFA World Cup™
PAN:		Gabrie	, 13	R, 5 TORRES Roman (C), 6 C MACHADO, 17 OVALLE, 19 uis			in 40 years after beating Panama 2-1 at the Mordovia Arena in Saransk. Fakhreddine Ben Youssef made World Cup history during the finale of Russia 2018's Group G action as his second-
TUN:		USSEF F	akhr	4 MERIAH, 5 HADDADI, 6 B reddine, 10 KHAZRI, 13 SASS		ALELI,	half equaliser marked the 2,500 th goal in tournament history. The Carthage Eagles controlled the tempo of the game in
Scorers	5.			RIAH (4, own goal), N YOUSSEF Fakhreddine (8),	1-2 66' KHAZRI (10)		the first half and created a few early chances, but Panama took the lead against the run of play from an own goal. Jose
Referee	e:	Nawaf	SHU	JKRALLA (BHR)			Luis Rodriguez's strike from distance took a deflection off
Assista	nt referees:	Yaser T	ULEF	FAT (BHR), Taleb AL MARRI (QAT)		of Tunisia defender Yassine Meriah, which sent goalkeeper
4th off	ficial:	Mehdi	ABIC	D CHAREF (ALG)			Aymen Mathlouthi the wrong way. Tunisia came out firing
Reserve	e assistant re	feree: I	liros	hi Yamauchi (JPN)			in the second half, though, and it was not long before Ben
Substit	utions:	5	56' o	H out TORRES Gabriel (9), ir out TORRES Roman (5), in TE out AVILA (19), in ARROYO (JADA (18),		Youssef's milestone strike levelled the score. Eleven minutes later, Tunisia No10 Wahbi Khazri put the North African side in front, slotting past Jaime Penedo from close
			7' o	HT out SASSI (13), in BADRI (out SLITI (23), in KHALIL (15), out KHAZRI (10), in SRARFI (1			range. The win marked Tunisia's first victory at the World Cup since Argentina 1978, while Los Canaleros are forced to
Caution	ns:	PAN: 7	78' A	AVILA (19), 80' GOMEZ (6), 9	0'+6 TEJADA (18)		head home without a point to pack up from their maiden
		TUN: 4	14' S	ASSI (13), 71' BADRI (9), 90	+3 CHAALELI (20)		appearance at the competition. Already eliminated from Russia 2018 prior to the start of
Expulsi	ons:	-					today's fixtures. Tunisia's win secured third place in Group G as



th today's fixtures, Tunisia's win secured third place in Group G as the Central Americans finished bottom.

See match highlights:

Panama v Tunisia - 2018 FIFA World Cup Russia™ - Match 46

GROUP G

Rank	Team	MP	w	D	L	GF	GA	+/-	Pts
1	Belgium	3	3	0	0	9	2	7	9
2	England	3	2	0	1	8	3	5	6
3	Tunisia	3	1	0	2	5	8	-3	3
4	Panama	3	0	0	3	2	11	-9	0

MATCH INFORMATION: GROUP H

Pola	nd v. Se	eneg	al		1-2 (0-1)	
5	19.06.20	18 1	8:00	MOSCOW	44,190	Senegal have recorded the first African win at the 2018 FIFA
OL:		HOWI	AK, 11	N, 4 CIONEK, 7 MILIK, 9 LEWA GROSICKI, 13 RYBUS, 16 BLAS ZZEK		World Cup Russia™, beating Poland 2-1 at the Spartak Stad in Moscow. It evoked memories of their most recent World Cup campaign - their debut 16 years ago - in which they
N:		E(C), 1		KOULIBALY, 5 GUEYE, 6 SANE, ALY, 13 NDIAYE Alfred, 18 SARI		defeated holders France in Seoul in their opening match. The Poles are not quite as huge a scalp as Les Bleus, but the
orers:				NEK (4, own goal), 0-2 60' NIA 'CHOWIAK (10)	NG (19),	African side were underdogs nevertheless, and belied that status with their energetic performance. Idrissa Gueye's low
eferee	e e	Naw	af SHU	KRALLA (BHR)		drive was deflected into his own net by Thiago Cionek, but
ssistar	nt referees:	Yase	• TULEF	AT (BHR), Taleb AL MARRI (QAT)	Teranga Lions were good value for their lead. Mbaye Niang
th offi	cial:	Abdı	Ilrahma	an AL JASSIM (QAT)		seized an opportunity in the hesitant Poland defence to rou
eserve	assistant re	eferee	: Moha	amed ALHAMMADI (UAE)		Wojciech Szczesny and double his side's advantage after the
ubstitu	itions:	POL:	73′ o	T out BLASZCZYKOWSKI (16), i ut MILIK (7), in KOWNACKI (23 ut PISZCZEK (20), in BERESZYNS),	break. Grzegorz Krychowiak's decision-making was partly to blame
		SEN:	75′ o	ut DIOUF (9), in NDOYE (11), ut NIANG (19), in KONATE (14), ut NDIAYE Alfred (13), in KOUY		for Senegal's second and he made some amends by reducing the arrears with a late goal. But it was ultimately in vain as Aliou Cisse's side held on to claim three points - their first
aution	ns:	POL:		RYCHOWIAK (10)		•
				ANE (6), 72' GUEYE (5)		World Cup win since Cisse captained the side to victory agai
<i>cpulsic</i>	ons:	-				Sweden in the Korea/Japan 2002 Round of 16.
						See match highlights:
						Poland v Senegal - 2018 FIFA World Cup Russia™ - Match 15

Colombia v. Japan

1-2 (1-1)

16	19.06.201	8 15:00	SARANSK	40,842
COL:	11 CUADR	ADO Juan,), 4 ARIAS, 6 SANCHEZ Carlos, 16 LERMA, 17 MOJICA, 20 QI NCHEZ Davinson	
JPN:		/A, 1 ['] 4 INUI	OJI, 5 NAGATOMO, 7 SHIBASA , 15 OSAKO, 17 HASEBE (C), 1	
Scorers)-1 6' KAG I-2 73' OSA	AWA (10, pen.), 1-1 39' QUIN ⁻ AKO (15)	TERO (20),
Referee	e: I	Damir SKOI	VINA (SVN)	
Assistar	nt referees:	ure PRAPR	OTNIK (SVN), Robert VUKAN (S	SVN)
4th offi	icial: I	Mehdi ABID	CHAREF (ALG)	
Reserve	e assistant ref	eree: Anou	ar HMILA (TUN)	
Substitu	utions: (59' o	ut CUADRADO Juan (11), in B, ut QUINTERO (20), in RODRIGI ut IZQUIERDO (21), in BACCA	JEZ (10),
	L	80' o	ut KAGAWA (10), in HONDA (ut SHIBASAKI (7), in YAMAGU ut OSAKO (15), in OKAZAKI (9	ĆHI (16),
Cautior	ns: (<i>COL:</i> 64′ B	ARRIOS (5), 86' RODRIGUEZ (1	0)
	د	IPN: 90'+4	4 KAWASHIMA (1)	
Expulsio	ons: (<i>COL:</i> 3' SA	NCHEZ Carlos (6)	

atching Colombia cold at the Mordovia Arena, Japan ned their first ever win over Los Cafeteros, avenging their defeat to the same opponents at Brazil 2014, and picked three precious points in their bid to advance from Group H. e game began at a frenetic pace, with Japan forcing a nalty that led to a red card for Colombia defender Carlos chez allowing Shinji Kagawa to put the Asian side ahead m the spot. Cafetero coach Jose Pekerman shuffled his k to give his side a chance of overcoming their numerical advantage and getting back into the game. Battling for ry ball, Colombia captain Radamel Falcao earned the freek from which Juan Quintero equalised before half-time. ban dominated the second half, creating a series of chances fore Yuya Osako headed in the winner from a set-piece. This e there was to be no comeback, despite the arrival of James driguez and Carlos Bacca on the pitch and a valiant late sh by Los Cafeteros.

<mark>See match highlights:</mark> <u>Colombia v Japan - 2018 FIFA World Cup Russia™ - Match 16</u>



Poland v. Colombia0-3 (0-1)3124.06.201821:00KAZAN42,873Colombia secured an importan
Group H fate in their own harPOL:1 SZCZESNY; 2 PAZDAN, 5 BEDNAREK, 6 GORALSKI,Group H fate in their own har

9 LEWANDÓWSKI (C), 10 KRYCHOWIÁK, 13 RYBUŚ, 18 BERESZYNSKI, 19 ZIELINSKI, 20 PISZCZEK, 23 KOWNACKI 1 OSPINA; 4 ARIAS, 5 BARRIOS, 8 AGUILAR, 9 FALCAO (C), 10 RODRIGUEZ, 11 CUADRADO Juan, 13 MINA, 17 MOJICA, COL: 20 QUINTERO, 23 SANCHEZ Davinson 0-1 40' MINA (13), 0-2 70' FALCAO (9), Scorers 0-3 75' CUADRADO Juan (11) Referee: Cesar RAMOS (MEX) Assistant referees: Marvin TORRENTERA (MEX), Miguel HERNANDEZ (MEX) 4th official: Julio BASCUNAN (CHI) Reserve assistant referee: Christian SCHIEMANN (CHI) POL: 57' out KOWNACKI (23), in GROSICKI (11), Substitutions: 72' out BERESZYNSKI (18), in TEODORCZYK (14), 80' out PAZDAN (2), in GLIK (15) COL: 32' out AGUILAR (8), in URIBE (15), 73' out OUINTERO (20), in LERMA (16), 78' out FALCAO (9), in BACCA (7) Cautions: POL: 61' BEDNAREK (5), 85' GORALSKI (6) Expulsions:

JPN: 72' out KAGAWA (10), in HONDA (4),

87' out INUI (14), in USAMI (11)

86' out NIANG (19), in DIOUF (9)

JPN: 68' INUI (14), 90'+4 HASEBE (17)

SEN: 65' out NDIAYE Alfred (13), in KOUYATE (8),

75' out HARAGUCHI (8), in OKAZAKI (9),

81' out NDIAYE Pape Alioune (17), in NDOYE (11),

SEN: 59' NIANG (19), 90' SABALY (12), 90'+1 NDOYE (11)

Substitutions:

Cautions:

Expulsions:

Colombia secured an important 3-0 (1-0) victory to leave their Group H fate in their own hands, while Poland's 2018 FIFA World Cup Russia[™] adventure will come to an end after the group stage.

Both teams came into this match under pressure after suffering defeats in their respective openers. The tension was palpable, with both sides starting tentatively and neither wanting to fall behind in front of a sell-out crowd of 42,873 at the Kazan Arena. The first real chance came in the 40th minute, when the consistently lively James Rodriguez crossed the ball into the penalty area for Yerry Mina to nod home.

The Biało-czerwoni were forced to throw caution to the wind in the second half, creating counterattacking space for their South American opponents in the process. The best opportunity for an equaliser fell to Robert Lewandowski, but his close-range effort was denied by the onrushing David Ospina. In the 70th minute Juan Quintero played a dream pass to Falcao, who stroked the ball past Wojciech Szczesny with the outside of his boot to double Colombia's advantage. Juan Cuadrado made it 3-0 just a few minutes later to put the result beyond doubt, courtesy of another assist from James.

See match highlights:

Poland v Colombia - 2018 FIFA World Cup Russia™ - Match 31

Japan v. Senegal 2-2 (1-1) 24.06.2018 20:00 EKATERINBURG 32,572 32 Japan twice came from behind to peg back Senegal as the two Group H leaders played out a pulsating 2-2 draw at the JPN: 1 KAWASHIMA; 3 SHOJI, 5 NAGATOMO, 7 SHIBASAKI, 8 HARAGUCHI, KAGAWA, 14 INUI, 15 OSAKO, 17 HASEBE (C), 19 SAKAI Hiroki Ekaterinburg Arena. The result keeps the pair at the group 22 YOSHIDA summit after each had won their respective opening outings. 16 NDIAYE Khadim; 3 KOULIBALY, 5 GUEYE, 6 SANE, 10 MANE (C), 12 SABALY, 13 NDIAYE Alfred, 17 NDIAYE Pape Alioune, 18 SARR, SEN: Senegal started with real attacking intent and they were rewarded as star forward Sadio Mane took full advantage of 19 NIANG, 22 WAGUE some defensive hesitancy to score after 11 minutes. Despite 0-1 11' MANE (10), 1-1 34' INUI (14) Scorers. enjoying more possession, Japan remained on the back foot 1-2 71' WAGUE (22), 2-2 78' HONDA (4) until Takashi Inui netted just past the half-hour, with a smart Gianluca ROCCHI (ITA) Referee: curling finish from inside the penalty area. Assistant referees: Elenito DI LIBERATORE (ITA), Mauro TONOLINI (ITA) Yuya Osako missed a golden opportunity on the hour mark, Abdulrahman AL JASSIM (QAT) 4th official: and Inui hit the crossbar minutes later as Japan's attacking Reserve assistant referee: Taleb AL MARRI (QAT)

outlets found space. Senegal made Japan pay for their profligacy as 19-year-old Moussa Wague lashed home on 71 minutes, but substitute Keisuke Honda equalised seven minutes later, finishing off Inui's cut-back pass from close range.

See match highlights: Japan v Senegal - 2018 FIFA World Cup Russia™ - Match 32



Japan v. Poland

0-1 (0-0)

47	28.06.20	18 1	17:00	VOLGOGRAD	42,189
JPN:		1I, 13 I	MUTO,	NAGATOMO, 7 SHIBASAKI, 9 OKAZAKI, , 16 YAMAGUCHI, 19 SAKAI Hiroki, 20 MAK)A	INO,
POL:	9 LEWAN	IDOŴ:	SKI (C)	RZEJCZYK, 5 BEDNAREK, 6 GORALSKI, , 10 KRYCHOWIAK, 11 GROSICKI, 15 GLIK, ZIELINSKI, 21 KURZAWA	
Scorers:		0-1 5	59' BEC	DNAREK (5)	
Referee.	:	Jann	y SIKA	ZWE (ZAM)	
Assistan	t referees:	Jerso	n DOS	SANTOS (ANG), Zakhele SIWELA (RSA)	
4th offic	cial:	Ricar	do MC	ONTERO (CRC)	
Reserve	assistant r	eferee	: Juan	Carlos MORA (CRC)	
Substitu	itions:	JPN:	65' o	out OKAZAKI (9), in OSAKO (15), out USAMI (11), in INUI (14), out MUTO (13), in HASEBE (17)	
		POL:		out ZIELINSKI (19), in TEODORCZYK (14), out KURZAWA (21), in PESZKO (17)	
Caution	s:	JPN:	66' N	/IAKINO (20)	
Expulsio	ins:	-			

Japan knew that a draw against Poland would guarantee their spot in the knockout phase at the 2018 FIFA World Cup Russia[™], but events in Group H transpired in such a way that the Samurai Blue progressed on the back of a defeat. It is the third time the East Asians have made it past the group stage at a World Cup finals, having achieved the feat in back in 2002 and 2010.

Akira Nishino made six changes to the line-up that started against Colombia and Senegal, and it would be fair to say the large-scale rotation did his team no favours. The Japanese lacked a cutting edge in attack, and it was Poland who created the two best chances of the game. Shortly before the interval, Eiji Kawashina was forced into a spectacular diving save to claw Kamil Grosicki's header off the goalline, but the goalkeeper could do nothing about Jan Bednarek's shortrange volleyed finish in the second half.

For the Poles, who even before the start of today's match knew they were on their way home, it was their first win in the competition.

See match highlights:

Japan v Poland - 2018 FIFA World Cup Russia[™] - Match 47

Senegal v. Colombia

0-1 (0-0)

48	28.06.20	18 1	8:00	SAMARA	41,970
SEN:				KOULIBALY, 5 GUEYE, 6 SANE, 8 KOUYATE (18 SARR, 19 NIANG, 20 BALDE, 21 GASSAN	
COL:		RADO	Juan,	SANCHEZ Carlos, 9 FALCAO (C), 10 RODRIG 13 MINA, 15 URIBE, 17 MOJICA, 20 QUINTE 1	
Scorers:		0-1 7	4' MIN	A (13)	
Referee	:	Milor	ad MA	ZIC (SRB)	
Assistar	nt referees:	Milov	an RIS	TIC (SRB), Dalibor DJURDJEVIC (SRB)	
4th offi	cial:	Baml	ak TESS	SEMA (ETH)	
Reserve	assistant r	eferee.	Hasar	ALMAHRI (UAE)	
Substitu	itions:	SEN:	80' ol	ut SABALY (12), in WAGUE (22), ut BALDE (20), in KONATE (14), ut NIANG (19), in SAKHO (15)	
		COL:	83' ol	ut RODRIGUEZ (10), in MURIEL (14), ut URIBE (15), in LERMA (16), ut FALCAO (9), in BORJA (19)	
Caution	IS:	SEN:	51' N	IANG (19)	
		COL:	45' M	OJICA (17)	
Expulsic	ons:	-			

Yerry Mina scored his second goal at the 2018 FIFA World Cup Russia™ to see Colombia defeat Senegal 1-0 at Samara Arena and finish as Group H winners.

In the group's other match, Poland edged Japan 1-0 meaning Senegal and the Blue Samurai finished level on four points, however the latter became the first team in history to advance to the World Cup knockout stage on the fair play rule. The game was played evenly throughout, with few significant goalscoring chances of note. The decisive moment came when Los Cafeteros' towering centre-back Mina leapt above his markers to head in the winning goal in the second half.

See match highlights: Senegal v Colombia - 2018 FIFA World Cup Russia™ - Match 48



GROUP H

Rank	Team	MP	w	D	L	GF	GA	+/-	Pts
1	Colombia	3	2	0	1	5	2	3	6
2	Japan	3	1	1	1	4	4	0	4
3	Senegal	3	1	1	1	4	4	0	4
4	Poland	3	1	0	2	2	5	-3	3

ROUND OF 16

Urug	juay v.	Por	tugal		2-1 ((1-0)
49 URU:		RA; 2	GIMEN	Sochi Jez, 3 godin (C), 6 Benta RA, 15 Vecino, 17 Laxai	NCUR, 8 NANDEZ,	,287 Ceres
POR:	7 CRISTIA	ANO F	ÓNALE	pe, 5 raphael guerreirc Do (C), 10 Joao Mario, Rdo, 17 goncalo guee	1 BERNARDO SILVA,	
Scorers:				ANI (21), 1-1 55' PEPE (3),	2-1 62' CAVANI (21)	
Referee Assistar				OS (MEX) RRENTERA (MEX), Miquel F	IERNANDEZ (MEX)	
4th offi				JFO (USA)		
Reserve	assistant r	eferee	e: Core	y ROCKWELL (USA)		
Substitu	itions:	URU	74' o	out BENTANCUR (6), in ROI out CAVANI (21), in STUAN out NANDEZ (8), in SANCH	l (11),	
		POR	74' o	out Adrien Silva (23), in R out Goncalo Guedes (17 out Joao Mario (10), in N	'), in ANDRE SILVA (9),	
Caution	IS:	POR	: 90'+3	3 CRISTIANO RONALDO (7)	
Expulsic	ons:	-				

France v. Argentina

4-3 (1-1)

50	30.06.20	18 17	:00 K	AZAN	42,873
FRA:				4 VARANE, 5 UMTITI, 6 POGBA, 7 GRIE 13 KANTE, 14 MATUIDI, 21 HERNANDE	
ARG:		RIÁ, 14		O, 3 TAGLIAFICO, 7 BANEGA, 10 MESS HERANO, 15 PEREZ, 16 ROJO, 17 OTAM	
Scorers:	Scorers:		' MERC	MANN (7, pen.), 1-1 41' DI MARIA (11), ADO (2), 2-2 57' PAVARD (2), 3-2 64' M PE (10), 4-3 90'+3 AGUERO (19)	BAPPE (10),
Referee.	:	Alireza	FAGHA	ANI (IRN)	
Assistan	nt referees:	Reza S	OKHAN	DAN (IRN), Mohammadreza MANSOUR	I (IRN)
4th offi	cial:	Julio B	ASCUN,	AN (CHI)	
Reserve	assistant r	eferee: (Christia	n SCHIEMANN (CHI)	
Substitu	itions:	8	33' out	MATUIDI (14), in TOLISSO (12), GRIEZMANN (7), in FEKIR (18), MBAPPE (10), in THAUVIN (20)	
		6	56' out	out ROJO (16), in FAZIO (6), PEREZ (15), in AGUERO (19), PAVON (22), in MEZA (13)	
Caution	s:	FRA:	72' MA	TUIDI (14), 73' PAVARD (2), 90'+3 GIROI	UD (9)
				0 (16), 19' TAGLIAFICO (3), 43' MASCH IEGA (7), 90'+3 OTAMENDI (17)	ERANO (14),
Evoulsis	ne:				

Expulsions:

In the first of the Round of 16 encounters at the 2018 FIFA World Cup Russia[™], France defeated Argentina 4-3 in a spectacular game to match their achievement from four years ago and book a place in the quarter-finals. Proceedings began at a frenetic pace, with not even ten minutes played when Antoine Griezmann curled a free-kick against the crossbar after Kylian Mbappe had been fouled. A few minutes later Mbappe was again brought down, this time in the penalty area, and Greizmann made no mistake from the spot. Argentina needed a spell of possession to compose themselves and digest going behind. They also needed something special to get back into the game, and Angel Di Maria provided it with a stunning long-range strike to bring them level, against the run of play, before the interval. Buoyed by that equaliser, the South Americans turned the game on its head in the second period. Lionel Messi collected the ball after a free-kick was only half-cleared, and his shot on the turn was diverted into the net by Gabriel Mercado. Les Bleus did not need to wait long to provide the perfect response to going behind, however. Benjamin Pavard scored a wonder goal of his own to make it 2-2, before the irrepressible Mbappe scored twice in four minutes. Argentina replied yet again late on through substitute Sergio Aguero, but it was too little, too late for the South Americans.

Uruguay v Portugal - 2018 FIFA World Cup Russia™ - Match 49

See match highlights: <u>France v Argentina - 2018 FIFA World Cup Russia™ - Match 50</u>





Spain v. Russia

1-1 a.e.t. (1-1, 1-1) 3-4 PSO

51	01.07.20	18 1	7:00	MOSCOW	78,011
ESP:				NACHO, 5 BUSQUETS, 8 KOKE, 15 RAMOS (0 ASENSIO, 21 SILVA, 22 ISCO	C),
RUS:		V, 112	ZOBNIN	RIO FERNANDES, 3 KUTEPOV, 4 IGNASHEVIC I, 13 KUDRIASHOV, 17 GOLOVIN, 18 ZHIRKO UBA	
Scorers:		1-0 1	2' IGN/	ASHEVICH (4, own goal), 1-1 41' DZYUBA (2	2, pen.)
Penalty S	Shoot-out:	2-2 10	GNASHI	(6), 1-1 SMOLOV (10), 2-1 PIQUE (3), EVICH (4), 2-2 KOKE (8), 2-3 GOLOVIN (17), (15), 3-4 CHERYSHEV (6), 3-4 ASPAS (17)	
Referee:		Bjorn	KUIPEF	RS (NED)	
Assistant	t referees:	Sand	er VAN	ROEKEL (NED), Erwin ZEINSTRA (NED)	
4th offic	ial:	Clem	ent TUF	RPIN (FRA)	
Reserve a	assistant re	eferee:	Nicola	s DANOS (FRA)	
Substitut	tions:	ESP:	70' ou 80' ou	it SILVA (21), in INIESTA (6), it NACHO (4), in CARVAJAL (2), it COSTA (19), in ASPAS (17), out ASENSIO (20), in RODRIGO (9)	
		RUS:	61' ou 65' ou	^r out ZHIRKOV (18), in GRANAT (14), it SAMEDOV (19), in CHERYSHEV (6), it DZYUBA (22), in SMOLOV (10), it KUZIAEV (7), in EROKHIN (21)	
Cautions		ESP:	40' PIC	QUE (3)	
		RUS:	54' KU	JTEPOV (3), 71' ZOBNIN (11)	
Expulsion	ns:	_			

Russia defeated Spain on penalties to earn victory after the inaugural shootout of the 2018 FIFA World Cup™. Koke saw his effort saved by Igor Akinfeev, before Iago Aspas's unsuccessful spot kick sent the Luzhniki Stadium in Moscow into delirium.

It had all started so well for La Roja - who silenced the Luzhniki in the opening moments - a set-piece providing the opportunity for Spain to take the lead. Sergio Ramos proved a nuisance to Sergei Ignashevich, and the veteran defender turned the ball into his own net.

But Russia did not wilt in the sticky Moscow evening. The imperious Artem Dzyuba revelled in his battle with Ramos and Gerard Pique, and another one of his victorious skirmishes against the latter resulted in the Barcelona man handling inside the box. Dzyuba himself stepped up and sent David De Gea the wrong way.

The second half settled into a pattern of Spanish possession and Russian counter-attacks, but beside a late save by Akinfeev from Andres Iniesta, neither side looked ready to win the game in normal time. A brave defensive performance from Russia in extra time earned them a penalty shootout against the 2010 winners, where Akinfeev was ultimately the hero.

See match highlights: Spain v Russia - 2018 FIFA World Cup Russia™ - Match 51

Croatia v. Denmark 1-1 a.e.t. (1-1, 1-1) 3-2 PSO

52	01.07.20	18 2	1:00	NIZHNI	NOV	GOROD			40,851
CRO:								EN, 7 RAKI BIC, 21 VID	
DEN:		EN, 11 [°]	BRAITH	IWAITE,				EN, 8 DELA 14 DALSG	
Scorers:		0-1 1	JORG	ENSEN IV	lathias	(13), 1-	1 4' MAND	DZUKIC (17)
Penalty S	Shoot-out:	1-1 K 2-2 S	RAMAF	RIC (9), 1 (19), 2-2	-2 KR(OHN-DEF		(4), MODRIC (ENSEN Ma	
Referee:		Nesto	r PITAN	IA (ARG)					
Assistant	t referees:	Herna	n MAII	DANA (A	RG), J	uan Pabl	o BELATTI	(ARG)	
4th offic	ial:	Enriqu	ue CAC	ERES (PA	(R)				
Reserve a	assistant re	eferee:	Eduard	lo CARD	OZO (I	Par)			
Substitut	tions:	CRO:	81' ou 97' ou	t STRINIO t PERISIO	C (3), i C (4), ir	n PIVARI 1 KRAMA			
		DEN:	66' ou 98' ou	t CORNE t DELAN	ELIUS (EY (8)	21), in JO , in KROI	in SCHON DRGENSEN HN-DEHLI (n SISTO (2	Nicolai (9) (2),	,
Cautions		DEN:	115' J	ORGENS	EN Ma	thias (13)		
Expulsio	ns:	-							

After a thrilling start to the match, with both sides scoring in the opening four minutes, Croatia needed penalties to see off a brave Denmark side that played their most adventurous football of the competition but without reward. The Danes opened the scoring in the opening minute, as Mathias Jorgensen shot though a sea of legs and saw the ball squirm under Danijel Subasic's body and over the line. The Scandinavians' joy lasted just three minutes. Presented with Croatia's first chance, Mario Mandzukic tucked home a loose

ball to restore parity. Croatia became more dominant as the half wore on, with Luka Modric directing traffic from a more withdrawn position than in other games. Denmark had their chances, however, with Christian Eriksen clipping the crossbar.

The Scandinavians grew in belief as the minutes passed, but let themselves down with some wayward finishing. Short on energy, the Vatreni were unable to find the back of the net themselves, and the match ticked into extra time. Croatia tried to force the pace late on, and passed up a golden chance to win it when Kasper Schmeichel denied Modric from the spot with four minutes remaining. The Danes waited for the shootout, confident in Schmeichel's penalty-saving expertise. The keeper stopped two, but Subasic went one better to take his side through.

See match highlights: Croatia v Denmark - 2018 FIFA World Cup Russia™ - Match 52





Brazil v. Mexico

2-0 (0-0)

3-2 (0-0)

02.07.2018 18:00 SAMARA 41,970 53 1 ALISSON; 2 THIAGO SILVA (C), 3 MIRANDA, 5 CASEMIRO, 6 FILIPE LUIS, 9 GABRIEL JESUS, 10 NEYMAR, 11 PHILIPPE COUTINHO, 15 PAULINHO, 19 WILLIAN, 22 FAGNER BRA: 13 OCHOA; 2 AYALA, 3 SALCEDO, 4 MARQUEZ (C), 11 VELA, 14 HERNANDEZ, 16 HERRERA, 18 GUARDADO, 21 ALVAREZ, MEX: 22 LOZANO, 23 GALLARDO 1-0 51' NEYMAR (10), 2-0 88' ROBERTO FIRMINO (20) Scorers: Referee: Gianluca ROCCHI (ITA) Assistant referees: Elenito DI LIBERATORE (ITA), Mauro TONOLINI (ITA) 4th official: Antonio MATEU (ESP) Reserve assistant referee: Pau CEBRIAN (ESP) BRA: 80' out PAULINHO (15), in FERNANDINHO (17), Substitutions: 86' out PHILIPPE COUTINHO (11), in ROBERTO FIRMINO (20), 90'+1 out WILLIAN (19), in MARQUINHOS (13) MEX: 46' HT out MARQUEZ (4), in LAYUN (7), 55' out ALVAREZ (21), in DOS SANTOS Jonathan (6), 60' out HERNANDEZ (14), in JIMENEZ (9) Cautions: BRA: 43' FILIPE LUIS (6), 59' CASEMIRO (5) MEX: 38' ALVAREZ (21), 55' HERRERA (16), 77' SALCEDO (3), 90'+2 GUARDADO (18) Expulsions:

Neymar scored his sixth FIFA World Cup™ goal, before substitute Roberto Firmino added one late on, to lift Brazil past Mexico 2-0 to advance into the quarter-finals at Russia 2018.

The first 20 minutes of the match started with El Tri pressuring the South Americans' backline, but eventually Tite's side were able to grow into the game, ultimately generating more goalscoring opportunities and looking the likelier to break the deadlock.

It took until after the break, though, and once the second half commenced, it wasn't long until Neymar was wheeling away in celebration. He slid in to finish from close range after Willian sent in a dangerous, low cross on 51 minutes. Brazil continued to create scoring chances and, with full-time closing in fast, Firmino tapped in at the back post as Neymar turning provider to seal victory.

See match highlights:

Brazil v Mexico - 2018 FIFA World Cup Russia™ - Match 53

Belgium v. Japan

54	02.07.20 ⁻	18 2	1:00	ROSTOV-ON-DON	41,466		
BEL:	1 COURTOIS; 2 ALDERWEIRELD, 4 KOMPANY, 5 VERTONGHEN, 6 WITSEL, 7 DE BRUYNE, 9 LUKAKU, 10 HAZARD Eden (C), 11 CARRASCO, 14 MERTENS, 15 MEUNIER						
JPN:		UCHI,	10 KA	DJI, 5 NAGATOMO, 7 SHIBASAKI, \GAWA, 14 INUI, 15 OSAKO, 17 HASEBE (C), OSHIDA			
Scorers:		1-2 6	9' VER	RAGUCHI (8), 0-2 52' INUI (14), TONGHEN (5), 2-2 74' FELLAINI (8), THADLI (22)			
Referee:		Malang DIEDHIOU (SEN)					
Assistant	referees:	Djibril CAMARA (SEN), El Hadji SAMBA (SEN)					
4th offic	ial:	Bakar	y GAS	SAMA (GAM)			
Reserve a	assistant re	eferee:	Jean	Claude BIRUMUSHAHU (BDI)			
Substitut	ions:	BEL:		ut MERTENS (14), in FELLAINI (8), ut CARRASCO (11), in CHADLI (22)			
		JPN:		ut SHIBASAKI (7), in YAMAGUCHI (16), ut HARAGUCHI (8), in HONDA (4)			
Cautions	:	JPN:	40' S	HIBASAKI (7)			
Expulsior	ns:	-					

Belgium's team of stars demonstrated their strength of character by coming back from two goals down to claim victory over Japan in a wild game at the Rostov Arena. The manner of the win will surely fill the side with confidence as they now advance to the quarter-finals of the 2018 FIFA World Cup Russia[™] where they will face none other than Brazil. Following a tight first half in which both defences had the upper hand, barring the odd minor lapse in concentration, Japan took a commanding lead with two goals at the start of the second half. Genki Haraguchi put the Blues ahead with an angled finish in the 48th minute, before Takashi Inui fired in a wonderful long-range strike for his second goal of the tournament.

Nobody doubted the ability of Roberto Martinez's side, but here was a true test of their resolve. After a frantic few minutes, the manager opted for a change in approach with the introduction of the 6'4" danger man Marouane Fellaini, and the tactical shift paid dividends. In the 69th minute, Jan Vertonghen's looping header threw Les Diables Rouges a lifeline, before Fellaini himself headed home the equaliser five minutes later.

As the game progressed, extra time seemed an inevitability. Yet Nacer Chadli had other ideas, the substitute applying the finishing touch to a textbook counter-attack in the fourth minute of stoppage time to send the Belgium fans into delirium.

See match highlights:







Swede	en v. Sv	vitz	erla	ind	1-0 (0-0)	
SWE: SUI: Scorers: Referee: Assistant 4th officia	1 OLSEN; 2 6 AUGUSTI 13 SVENSS 1 SOMMEF 11 BEHRAN 19 DRMIC, 1 referees: J al: N ssistant refi ions: S	LUST NSSO ON, 1 I; 5 AH AI (C), 20 D. I-0 66 Damir ure PF Nawaf eree: SWE:	IG, 3 N, 8 7 CL/ (ANJ) 13 F OUR ' FOF SKOI (APR' SHU (ASE' 0 32' 0 32' 0 32' 0 32' 0 32' 0 32' 0 31' L	ST. PETERSBURG LINDELOF, 4 GRANQVIST (C), EKDAL, 9 BERG, 10 FORSBERG, AESSON, 20 TOIVONEN I, 6 LANG, 10 XHAKA, I, 6 LANG, 10 XHAKA, I, 6 DANG, 10 XHAKA, I, 6 LANG, 10 XHAKA, I, 6 LANG, 10 XHAKA, I, 6 LANG, 10 XHAKA OU, 23 SHAQIRI SBERG (10) WINA (SVN) OTNIK (SVN), Robert VUKAN (SVN) KRALLA (BHR) TULEFAT (BHR) UL FORSBERG (10), in OLSSON (5), ut LUSTIG (2), in KRAFTH (16), I out BERG (9), in THELIN (22) UT ZUBER (14), in EMBOLO (7), ut DZEMAILI (15), in SEFEROVIC (9) JSTIG (2) EHRAMI (11), 68' XHAKA (10)	64,042	Sweden booked their place in the FIFA World Cup [™] quarter- finals for the first time in almost a quarter of a century after Emil Forsberg forced a slender 1-0 win over Switzerland in Saint Petersburg. A cagey encounter from the outset, Sweden fell back on their tried and tested formula: sit deep, defend solidly and strike on the counter-attack. As such, Switzerland were the more active influence in the game when it came to possession, but the reactive approach from Janne Andersson's side proved the more fertile. Chances were limited, but the better of them fell at Swedish feet. In something of a war of attrition, as time progressed glimpses of a potential pivotal moment began to shine through, with only poor finishing and good fortune snuffing them out. However, it was fortune that eventually brought about the winner. Forsberg was given far too much space at the edge of the box and - having failed to live up to his pre-tournament billing as Sweden's star attraction - saw his effort deflect wildly off Manuel Akanji into the top corner, sending them into the last eight.
Expulsion	s: <u>s</u>	5UI: 1	90'+4	4 LANG (6)		See match highlights: Sweden v Switzerland - 2018 FIFA World Cup Russia™ - Match 55

Colombia v. England 1-1 a.e.t. (1-1, 0-0) 3-4 PSO

56 03.07.2018 21:00 MOSCOW 44,190 COL:

- 1 OSPINA; 4 ARIAS, 5 BARRIOS, 6 SANCHEZ Carlos, 9 FALCAO (C), 11 CUADRADO Juan, 13 MINA, 16 LERMA, 17 MOJICA, 20 QUINTERO, 23 SANCHEZ Davinson
- 1 PICKFORD; 2 WALKER, 5 STONES, 6 MAGUIRE, 7 LINGARD, 8 HENDERSON, 9 KANE (C), 10 STERLING, 12 TRIPPIER, 18 YOUNG, 20 ALLI ENG:

Scorers: Penalty Shoot-out:	0-1 57' KANE (9, pen.), 1-1 90'+3 MINA (13) 1-0 FALCAO (9), 1-1 KANE (9), 2-1 CUADRADO Juan (11), 2-2 RASHFORD (19), 3-2 MURIEL (14), 3-2 HENDERSON (8), 3-2 URIBE (15), 3-3 TRIPPIER (12), 3-3 BACCA (7), 3-4 DIER (4)
Referee:	Mark GEIGER (USA)
Assistant referees:	Joe FLETCHER (CAN), Frank ANDERSON (USA)
4th official:	Matt CONGER (NZL)
Reserve assistant r	eferee: Tevita MAKASINI (TGA)
Substitutions:	COL: 61' out LERMA (16), in BACCA (7), 79' out SANCHEZ Carlos (6), in URIBE (15), 88' out QUINTERO (20), in MURIEL (14), 116' out ARIAS (4), in ZAPATA (2)
	ENG: 81' out ALLI (20), in DIER (4), 88' out STERLING (10), in VARDY (11), 102' out YOUNG (18), in ROSE (3), 113' out WALKER (2), in RASHFORD (19)
Cautions:	COL: 41' BARRIOS (5), 52' ARIAS (4), 54' SANCHEZ Carlos (6), 63' FALCAO (9), 64' BACCA (7), 118' CUADRADO Juan (11)
	ENG: 56' HENDERSON (8), 69' LINGARD (7)
Expulsions:	-

England defeated Colombia to reach the quarter-finals of the 2018 FIFA World Cup Russia™. Penalties were needed at Moscow's Spartak Stadium to decide the match and keep alive the Three Lions' dream of a second World Cup title after 1966. After a frenetic opening, England began to dictate the tempo of the game. Harry Kane, Raheem Sterling and Jesse Lingard kept moving well between the lines and were rewarded with several set piece opportunities. Without injured superstar James Rodriguez, Colombia relied on quick counterattacks but rarely posed a threat in front of the opposition's goal. The second half got off to the perfect start for England. After being brought down in the penalty area, captain Kane converted the resulting spot-kick to give his team the lead. Undeterred, Colombia threw everything forward in the final quarter of an hour and snatched an equaliser through Yerry Mina in the 93rd minute.

Although both teams pushed for a winner in extra time, penalties were ultimately needed to determine the outcome. After Jordan Henderson's shot was saved for England and Mateus Uribe and Carlos Bacca both failed to score for Colombia, Dier's successful spot-kick sealed the Three Lions' place in the last eight.

See match highlights: Colombia v England - 2018 FIFA World Cup Russia™ - Match 56





QUARTER-FINALS

Urug	guay v.	Fran	ce		0-2 (0-1)	
7	06.07.20	18 1	7:00	NIZHNY NOVGOROD	43,319	France won through to the World Cup semi-finals for the
IRU:				EZ, 3 GODIN (C), 6 BENTANCUR, , 14 TORREIRA, 15 VECINO, 17 L4		first time in 12 years after seeing off a combative Uruguay side that struggled in the absence of the injured Edinson
RA:	1 Lloris 9 girou	(C); 2 I D, 10 N	Pavar 18app	D, 4 VARANE, 5 UMTITI, 6 POGBA E, 12 TOLISSO, 13 KANTE, 21 HEI	a, 7 griezmann, Rnandez	Cavani. Los Charrúas made a strong start all the same, witl Cavani's replacement Cristhian Stuani shooting across the
corers	5.	0-14)' VAR	ANE (4), 0-2 61' GRIEZMANN (7)		face of goal. At the back, meanwhile, La Celeste were the
eferee	<u>e:</u>	Nesto	r PITAI	NA (ARG)		usual organised selves, giving away no space whatsoever.
ssistar	nt referees:	Herna	in MA	IDANA (ARG), Juan Pablo BELATTI	(ARG)	Seeing more of the ball, France put some good moves
th offi	icial:	Alirez	a FAG	HANI (IRN)		together only to struggle in the box, where the Uruguaya
eserve	e assistant r	eferee:	Reza	SOKHANDAN (IRN)		were quick to snuff out any danger. Ironically, France's
Substitu	utions:	URU:	59' oi	ut STUANI (11), in GOMEZ (18), ut BENTANCUR (6), in RODRIGUEZ ut NANDEZ (8), in URRETAVISCAY,		opener came from a set-piece, habitually one of La Celeste's strengths, with Raphael Varane glancing a heade home from Antoine Griezmann's pinpoint delivery. The
		FRA:	88' oi	ut TOLISSO (12), in NZONZI (15), ut MBAPPE (10), in DEMBELE (11) 8 out GRIEZMANN (7), in FEKIR (18		Uruguayans would have equalised on the stroke of half-ti but for a miraculous stop from Hugo Lloris, who dived ful length to claw away a Martin Caceres header.
autior	ns:	URU:	38' BI	ENTANCUR (6), 69' RODRIGUEZ (7	')	In a bid to turn the game around, Uruguay coach Oscar
		FRA:	33' H	ERNANDEZ (21), 69' MBAPPE (10)	1	Tabarez rang the changes in the second half, sending on
Expulsio	ons:	-				Maxi Lopez and Cristian Rodriguez. Their Russia 2018 hop came to an end, however, when a Griezmann shot deceive Fernando Muslera and slipped through the keeper's hand and over the line.

See match highlights: Uruguay v France - 2018 FIFA World Cup Russia™ - Match 57

Brazil	v. Belgi	um		1-2 (0-2)	
58 (06.07.2018	21:00) KAZAN	42,873	Belgium beat Brazil 2-1 in Kazan to set the first semi-final of
	10 NEYMA	R, 11 PH	50 Silva, 3 Miranda (C), 9 Gai Ilippe Coutinho, 12 Marcelo 19 Willian, 22 Fagner		2018 FIFA World Cup Russia™ in stone, and booked their return to the final four for the first time in three decades. A Seleção seized control of the match in the first half, seeing
6		DE BRU	PERWEIRELD, 4 KOMPANY, 5 VER IYNE, 8 FELLAINI, 9 LUKAKU, 10 IADLI		Thiago Silva's effort hit the post, as the Red Devils rode their luck while relying on the counter-attack. The Belgians were
Scorers:			ERNANDINHO (17, own goal), 0- ENATO AUGUSTO (8)	2 31' DE BRUYNE (7),	ahead against the run of play after Fernandinho, replacing the suspended Casemiro, deviated a flicked-on corner into his own
Referee:	N	lilorad N	/IAZIC (SRB)		net. There was nothing fortunate about the European side's
Assistant i	referees: N	1ilovan R	RISTIC (SRB), Dalibor DJURDJEVIC	(SRB)	second. Reminiscent of their on-the-break winner against
4th officia	a <i>l:</i> Ja	ir MARF	RUFO (USA)		Japan, Kevin De Bruyne polished off a flawless attack move
Reserve as	ssistant refe	ree: Cor	rey ROCKWELL (USA)		with a sumptuously struck finish.
Substitutio	ions: B	58′	HT out WILLIAN (19), in ROBERT out GABRIEL JESUS (9), in DOUC out PAULINHO (15), in RENATO	GLAS COSTA (7),	The South Americans tried to pile the pressure on their opponents again after half-time but a combination of the excellent Thibaut Courtois and feverish defending proved
	В		out CHADLI (22), in VERMAELER out LUKAKU (9), in TIELEMANS		too much to break down. As the spurned chances stacked up,
Cautions:			FERNANDINHO (17), 90' FAGNE ALDERWEIRELD (2), 71' MEUNIE		it was left to substitute Renato Augusto to head home a Coutinho cross to hand Brazil hope.

Belgium refused to fold, however, in the enthralling closing stages, ensuring Roberto Martinez's side reached the World Cup semi-finals for only the second time in their history. See match highlights:

See match highlights:

Brazil v Belgium - 2018 FIFA World Cup Russia™ - Match 58





Expulsions:

Russia v. Croatia

2-2 a.e.t. (1-1, 1-1) 3-4 PSO

59	07.07.201	18 21:00	SOCHI		44,287
RUS:	6 CHERYS		AEV, 11 Z	andes, 3 kutepov, 4 ignashi Obnin, 13 kudriashov, 17 gʻ	
CRO:				RINIC, 4 PERISIC, 6 LOVREN, 7 F 17 MANDZUKIC, 18 REBIC, 21	
Scorers:				6), 1-1 39' KRAMARIC (9), -2 115' MARIO FERNANDES (2))
Penalty S		1-1 KOVAC	IC (8), 1-1 C (10), 2-2	1 BROZOVIC (11), 1-1 DZAGOE MARIO FERNANDES (2), 2 IGNASHEVICH (4), 2-3 VIDA (2 RAKITIC (7)	
Referee:		Sandro RIC	CI (BRA)		
Assistant	t referees:	Emerson DE	CARVAL	HO (BRA), Marcelo VAN GASSE	(BRA)
4th offic	ial:	Janny SIKAZ	ZWE (ZAM)	
Reserve	assistant re	feree: Jerso	n DOS SAI	NTOS (ANG)	
Substitut	tions:	67' o 79' o	ut CHERY: ut DZYUB	OV (19), in EROKHIN (21), SHEV (6), in SMOLOV (10), A (22), in GAZINSKY (8), VIN (17), in DZAGOEV (9)	
		74' o 88' o	ut STRINIC ut KRAMA	(4), in BROZOVIC (11), (3), in PIVARIC (22), ARIC (9), in KOVACIC (8), KO (2), in CORLUKA (5)	
Cautions		RUS: 109'	GAZINSKY	′ (8)	
				, 38' STRINIC (3), 114' PIVARIC (22)	
Expulsio	ns:	-			

Twenty years on from Croatia first taking the FIFA World Cup™ by storm, Zlatko Dalic's team have booked the country's place in the semi-finals for the second time in their history. Having emerged victorious on penalties after a gruelling encounter, the Balkan side have also got a monkey off their back by ending their hoodoo against World Cup hosts, having been knocked out by France in 1998 and lost to Brazil in the Opening Match of the 2014 edition.

Roared on by a boisterous crowd at the Fisht Stadium, the Russians sought to press high up the pitch early on. Yet despite this pressure and the din, which rose to deafening levels every time the hosts sprang forward on the break, the Croats refused to be cowed, continuing to play their game and giving as good as they got.

It was from one such counter-attack that Russia took the lead, Denis Cheryshev unleashing a left-footed piledriver that flew into the top corner. However, the Vatreni were not about to lie down and hit back a few minutes later, Andrej Kramaric stooping to head past Igor Akinfeev and ensuring the home fans' celebrations were short-lived.

Besides an Ivan Perisic strike that clattered Akinfeev's post, clear-cut chances were few and far between in the second half, which was as tense as it was bereft of goalscoring action. Domagoj Vida headed home in the first period of extra time to silence the Russian supporters again, only for fans up and down the country to erupt with joy when Mario Fernandes equalised with just minutes remaining. Fernandes would go from hero to villain in the shoot-out though, his miss proving decisive as Stanislav Cherchesov's charges ultimately bowed out.

See match highlights: Russia v Croatia - 2018 FIFA World Cup Russia™ - Match 59

Swed	en v. Engla	nd	0-2 (0-1)	
SWE:		elof, 4 granqvist (C), 6 augustinssoi (Dal, 9 berg, 10 forsberg, 16 krafth,		England advanced to their first FIFA World Cup™ semi-final since Italy 1990 with a 2-0 win over Sweden thanks to a pair of headed goals by Harry Maguire and Dele.
ENG:	1 PICKFORD; 2 V	VALKER, 5 STONES, 6 MAGUIRE, ENDERSON, 9 KANE (C), 10 STERLING,		After a tepid opening half hour, Maguire was able to spring above his marker and latch on to the end of a floated Ashley Young corner to give the Three Lions the lead.
Scorers:	0-1 30	' MAGUIRE (6), 0-2 59' ALLI (20)		England goalkeeper Jordan Pickford was notably called into action early in the second half when he saved Marcus Berg's
Referee:	Bjorn I	KUIPERS (NED)		header.
Assistant	referees: Sande	r VAN ROEKEL (NED), Erwin ZEINSTRA (NEI))	But Dele doubled the Three Lions' lead when he timed his run at the back post and headed in a cross delivered by Jesse
4th offici	<i>ial:</i> Anton	io MATEU (ESP)		Lingard.
Reserve a	assistant referee:	Pau CEBRIAN (ESP)		England held on to their two-goal cushion thanks to several Pickford saves to seal their place in the semi-finals for the
Substitut		55' out TOIVONEN (20), in GUIDETTI (11), 65' out FORSBERG (10), in OLSSON (5), 85' out KRAFTH (16), in JANSSON (18)		first time since 1990. See match highlights:
		77' out ALLI (20), in DELPH (17), 85' out HENDERSON (8), in DIER (4), 90'+1 out STERLING (10), in RASHFORD (1	9)	Sweden v England - 2018 FIFA World Cup Russia™ - Match 60
Cautions.	: SWE:	87' GUIDETTI (11), 90'+4 LARSSON (7)		
	ENG:	87' MAGUIRE (6)		
Expulsion	15.' –			

SEMI-FINALS

ran	ce v. Be	lgiu	n		1-0 (0-0)	
	10.07.20	18 2	1:00	ST. PETERSBURG	64,286	Samuel Umtiti's headed winner has returned France to the
A:				D, 4 VARANE, 5 UMTITI, 6 POGE PE, 13 KANTE, 14 MATUIDI, 21 H		FIFA World Cup™ Final for the third time in 20 years, seal 1-0 win over Belgium in Saint Petersburg.
.:		YNĖ, 8		RWEIRELD, 4 KOMPANY, 5 VERTO AINI, 9 LUKAKU, 10 HAZARD Edd		The first half saw chances at either end, with Belgium cap Eden Hazard going close before Hugo Lloris and Thibaut Courtois denied Toby Alderweireld and Benjamin Pavard
orers:		1-0 5	1' UM	TITI (5)		respectively to ensure the opening period ended all square
eree	:	Andre	s CUN	IHA (URU)		Having seen the best chances come from defenders, it was
istan	t referees:	Nicola	s TAR	AN (URU), Mauricio ESPINOSA (U	JRU)	that a centre-back opened the scoring. After Raphael Vara
offi	cial:	Cesar	RAM	OS (MEX)		performed heroics in the quarter-finals against Uruguay, t
erve	assistant re	eferee:	Marvi	in TORRENTERA (MEX)		time it was Umtiti, stealing a march on his marker Maroua
ostitu	itions:	FRA:		ut GIROUD (9), in NZONZI (15), ut MATUIDI (14), in TOLISSO (12))	Fellaini to meet Antoine Griezmann's corner at the near p and flick a header beyond Thibaut Courtois.
		BEL:	80' oi	ut DEMBELE (19), in MERTENS (1 ut FELLAINI (8), in CARRASCO (1 I out CHADLI (22), in BATSHUAY	1),	Once ahead, France locked down, robbing the Red Devils' names of space to pick through in the final third, grinding down the clock - while looking to strike on the counter - u
ution	s:	FRA:	87' K	ANTE (13), 90'+3 MBAPPE (10)		their place in the Moscow finale was confirmed.
		BEL:		AZARD Eden (10), 71' ALDERWE 1 VERTONGHEN (5)	IRELD (2),	See match highlights:
pulsic	ons:	-				France v Belgium - 2018 FIFA World Cup Russia™ - Match

2-1 a.e.t. (1-1, 0-1)

78.011

Croatia v. England

62 11.07.2018 21:00 MOSCOW

23 SUBASIC; 2 VRSALJKO, 3 STRINIC, 4 PERISIC, 6 LOVREN, 7 RAKITIC, CRO: 10 MODRIC (C), 11 BROZOVIC, 17 MANDZUKIC, 18 REBIC, 21 VIDA 1 PICKFORD; 2 WALKER, 5 STONES, 6 MAGUIRE, 7 LINGARD, 8 HENDERSON, 9 KANE (C), 10 STERLING, 12 TRIPPIER, 18 YOUNG, 20 ALLI ENG: 0-1 5' TRIPPIER (12), 1-1 68' PERISIC (4), Scorers. 2-1 109' MANDZUKIC (17) Cuneyt CAKIR (TUR) Referee: Assistant referees: Bahattin DURAN (TUR), Tarik ONGUN (TUR) Bjorn KUIPERS (NED) 4th official: Reserve assistant referee: Sander VAN ROEKEL (NED) CRO: 95' out STRINIC (3), in PIVARIC (22), Substitutions: 101' out REBIC (18), in KRAMARIC (9), 115' out MANDZUKIC (17), in CORLUKA (5), 119' out MODRIC (10), in BADELJ (19) ENG: 74' out STERLING (10), in RASHFORD (19), 91' FT out YOUNG (18), in ROSE (3), 97' out HENDERSON (8), in DIER (4), 112' out WALKER (2), in VARDY (11) Cautions: CRO: 48' MANDZUKIC (17), 96' REBIC (18) ENG: 54' WALKER (2) Expulsions:

Croatia have reached their first FIFA World Cup™ Final, coming from behind to defeat England 2-1 after extra time at the Luzhniki Stadium in Moscow - with Mario Mandzukic's extra time goal the decisive strike.

The game had started so well for the Three Lions. Less than five minutes were on the clock when Kieran Trippier curled a delicious free-kick past the helpless Danijel Subasic. Croatia struck back after the break. After continually increasing the pressure on the Three Lions, Sime Vrsaljko's pinpoint cross was met by Ivan Perisic, who snuck in to level from close range. Less than five minutes later, Perisic found himself in space in the English penalty area, but his effort struck the post, and the follow-up was gratefully held by Jordan Pickford.

The Inter Milan man's effort off the woodwork was the closest either side came to taking the lead before the 90 minutes were up, meaning England faced a second period of extra time at Russia 2018 - with Croatia undertaking a third consecutive additional 30 minutes.

Vatreni did not need penalties this time though. Mandzukic ghosted in behind the English defence, who momentarily lost concentration, and the Juventus man hammered home a historic strike to send his country into their maiden World Cup Final.

See match highlights:

Croatia v England - 2018 FIFA World Cup Russia™ - Match 62





MATCH FOR THIRD PLACE

Belgiu	ım v. E	ngla	and		2-0 (1-0)	
BEL: ENG: Scorers: Referee: Assistant i 4th officia	6 WITSEL, 17 TIELEM 1 PICKFOF 10 STERLII referees: al: ssistant re ons:	DIS; 2 7 DE IANS, RD; 3 I NG, 1 1-0 4 Alirez Reza Reza Malar <i>feree:</i> BEL:	ALDER BRUYN 22 CH ROSE, 2 2 TRIPF 2 TRIPF 2 TRIPF 2 TRIPF 2 TRIPF 3 OL 3 FAGI 5 OKH 3 OL 5 OKH 3 OL 5 OKH 3 OL 60' OL 7 8' OL 7 8' OL 4 6' H 4 6' H	ST. PETERSBURG WEIRELD, 4 KOMPANY, 5 VERT JE, 9 LUKAKU, 10 HAZARD Ede ADLI 4 DIER, 5 STONES, 6 MAGUIRE, PER, 16 JONES, 17 DELPH, 21 L NIER (15), 2-0 82' HAZARD Eder HANI (IRN) MNDAN (IRN), Mohammadreza M DHIOU (SEN) CAMARA (SEN) It CHADLI (22), in VERMAELEN JT LUKAKU (9), in MERTENS (14) IT LUKAKU (9), in INGARDLEN T OUT STERLING (10), in RASHFC I OUT STERLING (10), in ALSI	n (C), 15 MEUNIER, 9 KANE (C), DFTUS-CHEEK n (10) MANSOURI (IRN) (3), (19) WRD (19),	Thomas Meunier and Eden Hazard struck at either end of their Play-off for Third Place with England to secure bronze at the 2018 FIFA World Cup Russia™ - their best-ever performance at the global finals. Belgium began superbly. Early pressure quickly turned into an early goal, with Meunier nipping in behind Danny Rose to tuck Nacer Chadli's cross past Jordan Pickford. Dominant and lively, they looked set to extend that lead until England regained their composure, dulling the incisive swipes of the Belgians' passing as the half wore on. Gareth Southgate's side gritted their teeth and began to dominate possession either side of half-time, probing for openings in the final third. While these were not plentiful, they looked the more likely to score, though the spectre of a Belgian counter loomed throughout.
Cautions:				WITSEL (6) ONES (5), 76' MAGUIRE (6)		Eric Dier saw his cute, dinked effort hooked off the line by Toby Alderweireld in their best opportunity of the day, with
Expulsions		-	52 51			Hazard sealing bronze on the break. Kevin De Bruyne slipped him in superbly and the final result was never in doubt as the Belgium captain tucked away assuredly.

See match highlights: Belgium v England - 2018 FIFA World Cup Russia™ - Match 63



FINAL

France	e v. Cr	oatia			4-2	(2-1)			
54	15.07.20	18 18	3:00	MOSCOW	7	78,011	circumstances. Antoine Griezmann's lofted free kick from		
	1 LLORIS (C); 2 PAVARD, 4 VARANE, 5 UMTITI, 6 POGBA, 7 GRIEZMANN, 9 GIROUD, 10 MBAPPE, 13 KANTE, 14 MATUIDI, 21 HERNANDEZ 23 SUBASIC; 2 VRSALJKO, 3 STRINIC, 4 PERISIC, 6 LOVREN, 7 RAKITIC, 10 MODRIC (C), 11 BROZOVIC, 17 MANDZUKIC, 18 REBIC, 21 VIDA					ANN,	the French right was nodded into his own net by Mario Mandzukic. Ivan Perisic levelled with a calm effort from the edge of the penalty area, but he would turn from hero to villain. A cros		
Scorers:		1-0 18' MANDZUKIC (17, own goal), 1-1 28' PERISIC (4), 2-1 38' GRIEZMANN (7, pen.), 3-1 59' POGBA (6), 4-1 65' MBAPPE (10), 4-2 69' MANDZUKIC (17))GBA (6),		from the French right-hand side was handled by the Croati No 4, with a penalty awarded after a VAR review.		
Referee:		Nesto	estor PITANA (ARG)				After the interval, France increased their lead through Pau		
Assistant referees: Hernan MAIDANA (ARG), Juan Pablo BELATTI (ARG)					ATTI (ARG)		Pogba, whose performances in the tournament deserved a		
4th offici	official: Bjorn KUIPERS (NED)					goal in its finale. After Kylian Mbappe stretched the Croatia			
Reserve assistant referee: Erwin ZEINSTRA (NED)							defence, Griezmann teed up Pogba, who finished after		
Substituti	ions:		73΄ οι	ut KANTE (13), in NZONZI (15) ut MATUIDI (14), in TOLISSO (ut GIROUD (9), in FEKIR (18)			seeing his initial effort blocked. After his tireless running tired the Croatian defence, it wa only fitting that Mbappe himself got on the scoresheet,		
		CRO: 71' out REBIC (18), in KRAMARIC (9), 81' out STRINIC (3), in PJACA (20)					hitting a sweetly-struck effort from the edge of the penalt		
Cautions:	:	FRA: 27' KANTE (13), 41' HERNANDEZ (21)			21)		area with which Danijel Subasic stood no chance.		
	CRO: 90'+2 VRSALJKO (2) epulsions: –						Mandzukic then scored in the same net, but this time to Croatia's advantage, capitalising on some carelessness by Hugo Lloris to reduce the deficit. In the end, the big No17's strike was not enough to spark		
Expulsion									
rance have won the 2018 FIFA World Cup Russia™ after						r	yet another miraculous Croatian comeback, and Les Bleus		

France have won the 2018 FIFA World Cup Russia™ after defeating Croatia 4-2 in a thoroughly entertaining Final at the Luzhniki Stadium in Moscow in what was a fitting end to an outstanding tournament.

Despite Croatia having the majority of possession in the opening stages, France took the lead in somewhat fortuitous

Deschamps - in securing their second World Cup title.

See match highlights: France v Croatia - 2018 FIFA World Cup Russia™ - Match 64

emulate their heroes of 1998 - including coach Didier



TECHNICAL STUDY GROUP SUPPORT

FIFA INTERNAL SUPPORT

FIFA Technical Development

Marco van Basten (Chief Technical Development Officer) Steven Martens (Technical Director) Branimir Ujevic (Head of Coaching & Player Development) Prisca Steinegger (Coaching & Player Development) Mohamed Basir (Coaching & Player Development) Jean-Marie Conz (Coaching & Player Development) Chris Loxston (Performance & Game Analyst) Pascal Zuberbühler (Goalkeeping Specialist) Roberto Perna (Education)

FIFA TECHNICAL STUDY GROUP SUPPORT

Data Science Support Michael Lawson (Data Scientist)

FIFA Digital

Marc Salvador (Graphic Designer) Julien Sebbah (MultiMedia Editor)

FIFA Films & Products

Paul Redman (Head of FIFA Films & Product) Matthew Liddell (FIFA Films Production & Editorial Manager) James Reilly (FIFA Films Senior Editorial Producer) Christophe Roy (FIFA Films Technical Producer) Beatrix Hammer (Presenter & Video Journalist)

FIFA Production Philipp Mahrer (Group Leader Production) Rolf Sieboth (Production Manager)

FIFA Media Relations David Noemi (Media Relations Manager)

FIFA Language Services

FIFA Data Management Analytics Adrian Popp (Data Manager)